

ENVIRONMENTAL MANAGEMENT PROGRAMME

THE PROPOSED UTOPIA SOLAR PV 1 NEAR VILJOENSKROON, FREE STATE PROVINCE

31 August 2023

PROJECT DETAIL

DFFE Reference No.	:	2023-07-0040
Project Title	:	Proposed Utopia Solar PV 1 near Viljoenskroon, Free State Province
Authors	:	Mr Austin Sharkey
Reviewer	:	Ms Ayabulela Manjezi
Client	:	Utopia Solar PV 1 (Pty) Ltd
Report Status	:	Environmental Management Programme
Report Date	:	31 August 2023

When used as a reference this report should be cited as: Solis-Environmental (2023) Environmental Management Programme: The proposed Utopia Solar PV 1 near Viljoenskroon, Free State Province.

COPYRIGHT RESERVED

This technical report has been produced for Utopia Solar PV 1 (Pty) Ltd. The intellectual property contained in this report remains vested in Solis-Environmental and Utopia Solar PV 1 (Pty) Ltd. No part of the report may be reproduced in any manner without written permission from Solis-Environmental or Utopia Solar PV 1 (Pty) Ltd.

TABLE OF CONTENTS

1	INTRODUCTION	7
1.1	BACKGROUND	7
1.2	OBJECTIVES OF THE EMPR	11
1.3	ENVIRONMENTAL IMPACTS	11
1.4	DETAILS OF THE ENVIRONMENTAL ASSESSMENT PRACTITIONER (EAP)	62
1.5	STRUCTURE OF THE REPORT	62
2	APPROACH TO THE EMPR	65
2.1	KEY DEFINITIONS USED IN THIS EMPR	66
2.2	KEY LEGISLATION APPLICABLE TO THE DEVELOPMENT	68
2.3	ROLES AND RESPONSIBILITIES	68
2.3.1	Project Management Team	68
2.3.2	THE DEVELOPER	69
2.3.3	Principal Contractor/s	70
2.3.4	Construction Supervisor	71
2.3.5	Sub-contractors	72
2.3.6	SHE Representative	72
2.3.7	ECO	72
2.3.8	Community Liaison Officer (CLO)	73
2.3.9	Environmental Liaison Officer (ELO)	73
2.4	LIFECYCLE OF THE SOLAR ENERGY FACILITY	74
2.4.1	Pre-construction	74
2.4.2	Construction	74
2.4.3	Operation	74
2.4.4	Rehabilitation	75

2.4.5	Decommissioning	75
2.5	CHECKING AND CORRECTIVE ACTION	75
2.6	SITE DOCUMENTATION AND REPORTING	
2.7	MONITORING	
2.7.1	Programme Monitoring	77
2.8	MANAGEMENT REVIEW	77
2.9	MITIGATION AND MANAGEMENT MEASURES	77
3	ENVIRONMENTAL AWARENESS PLAN	186
4	AUDITING	187
5	EMPR AMENDMENT	188

LIST OF TABLES

Table 2-7: Proposed Mitigation Measures during the Post Closure Phase
Table 2-6: Proposed Mitigation Measures during the Decommissioning Phase 174
Table 2-5: Proposed Mitigation Measures during the Operational Phase 154
Table 2-4: Proposed Mitigation Measures during the Construction Phase 88
Table 2-3: Proposed Mitigation Measures during the Planning and Design Phase 78
Table 2-2: Key definitions used in this EMPr 66
Table 2-1: Approach to Impact Management
Table 1-2: Structure of the report
Table 1-1: Environmental impacts and management outcomes: Construction Phase 12

LIST OF FIGURES

Figure 1: Layout plan indicating the development footprint

Figure 2: Environmental sensitivity and layout map

LIST OF ABBREVIATIONS

BESS	Battery Energy Storage System		
DFFE	Department of Forestry, Fisheries and the Environment		
DM	District Municipality		
DMRE	Department of Mineral Resources and Energy		
DWS	Department of Water and Sanitation		
EA	Environmental Authorisation		
EAP	Environmental Assessment Practitioner		
ECO	Environmental Control Officer		
EIA	Environmental Impact Assessment		
EIR	Environmental Impact Report		
EMPr	Environmental Management Programme		
EP	Equator Principles		
EPFI	Equator Principles Financial Institutions		
Environmental	Any change to the environment, whether adverse or beneficial, wholly		
impact	or partially resulting from an organization's environmental aspects.		
GNR	Government Notice Regulation		
I&AP	Interested and affected party		
IDP	Integrated Development Plan		
IFC	International Finance Corporation		
IPP	Independent Power Producer		
kV	Kilo Volt		
Mitigate	Activities designed to compensate for unavoidable environmental damage.		
MW	Megawatt		
NEMA	National Environmental Management Act No. 107 of 1998		

NERSA	National Energy Regulator of South Africa
NWA	National Water Act No. 36 of 1998
OHSA	Occupational Health and Safety Act (Act 85 of 1993)
РРР	Public Participation Process
PV	Photovoltaic
REIPPP	Renewable Energy IPP Procurement Process
SAHRA	South African Heritage Resources Agency
SDF	Spatial Development Framework
SHE	Safety, Health and Environment

The purpose of the Environmental Management Programme (EMPr) is to ensure that the potential social and environmental impacts, risks, and liabilities identified during the Environmental Impact Assessment process is effectively managed during the construction and operational phases of the Utopia Solar PV 1 Facility. The EMPr specifies the mitigation and management measures to which the Developer is committed in relation to the establishment of the Photovoltaic Solar Energy and its associated infrastructure and shows how the project will mobilise organizational capacity and resources to implement these measures.

In order to comply with the requirements of GN R 326 (23), an EMPr has been compiled as part of the Environmental Impact Report (EIR). The content of the EMPr is structured in such a way as to comply with the requirements of Appendix 4 to GN R 326.

1.1 BACKGROUND

This EMPr has been compiled for the Utopia Solar PV 1 Facility near Viljoenskroon, Free State Province. This solar energy facility is proposed to involve the following:

- Site clearing and preparation;
- Civil works;
- Construction of the PV panel array and on-site substation and installation of the Battery Energy Storage System;
- Construction of supporting infrastructure in the form of office and ablution facilities;
- Construction of internal roads;
- Fencing; and
- Construction of a stormwater management system.

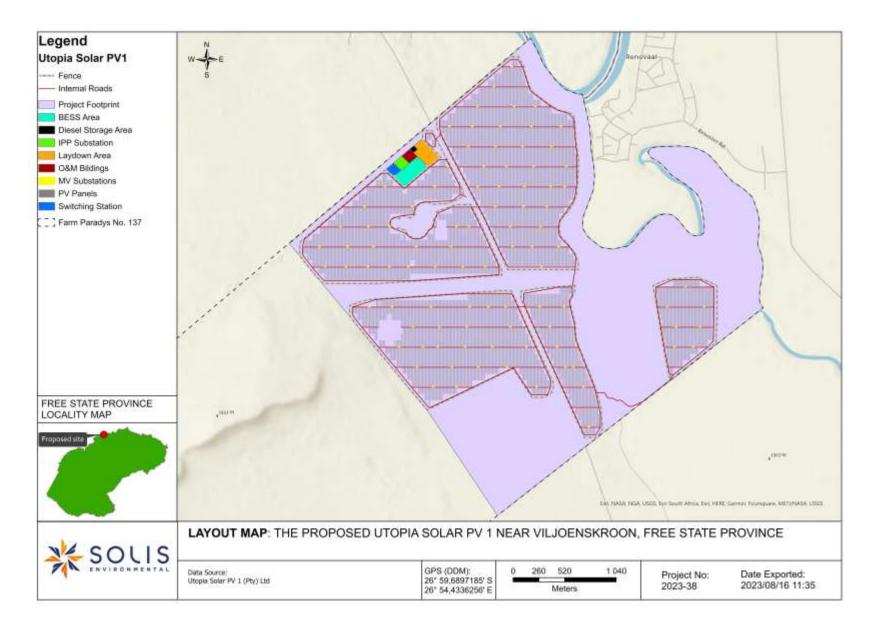


Figure 1-1: Layout plan indicating the proposed development footprint

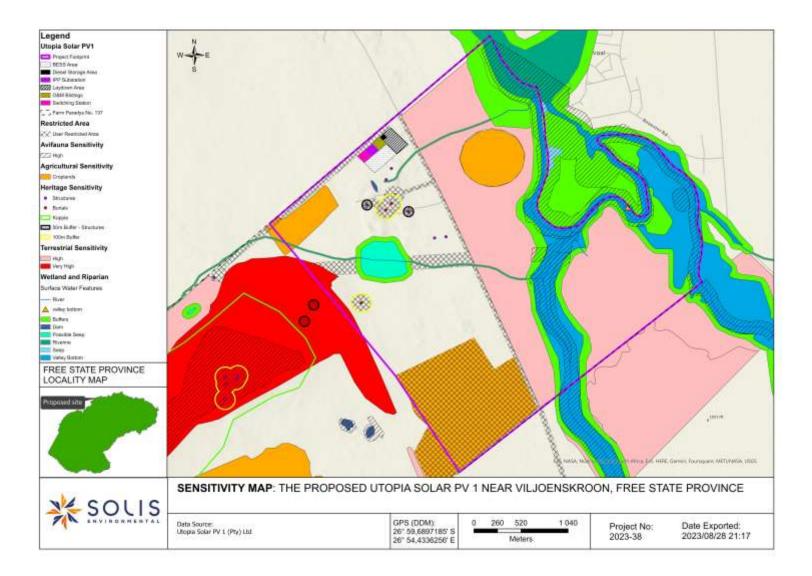


Figure 1-2: Layout plan indicating the sensitivities in the development footprint

1.2 OBJECTIVES OF THE EMPR

The key objectives of the EMPr are to:

- Formalise and disclose the programme for environmental and social management;
- Ensure that appropriate management and mitigation measures and requirements are implemented from the start of the project;
- Ensure compliance to environmental legislation;
- Manage identified impacts;
- Ensure precautions against damage and claims arising from damage are taken timeously;
- Provide a framework for the implementation of environmental and social management initiatives;
- Set out roles and responsibilities for the different role players;
- Ensure sufficient resources are allocated on the project budget so that the scale of the EMPr related activities is consistent with the significance of project impacts; and
- Provide feedback for continual improvement in environmental performance.

Best practice principles require that every reasonable effort be made to reduce and preferably to prevent negative impacts, while enhancing positive benefits, especially within the communities directly affected by the proposed project. These principles have guided the Environmental Impact Assessment process and the compilation of the EMPr.

The EMPr covers information on the management and mitigation measures that will be implemented to address impacts in respect of:

- Planning and design;
- Pre-construction and construction;
- Operation and maintenance;
- Rehabilitation; and
- Decommissioning.

1.3 ENVIRONMENTAL IMPACTS

The proposed development was assessed to have an overall low impact on the receiving environment. Refer to Table 1-1 for aspects requiring specific mitigation within the development footprint as specified in this EMPr.

SPECIALIST STUDY	IMPACT	PRE- MITIGATION	POST MITIGATION	SUMMARY OF MITIGATION MEASURES
		RATING	RATING	
Terrestrial Biodiversity Impact Assessment (Appendix E2)	Destruction, further loss and fragmentation of the of habitats, ecosystems and vegetation community, including protected tree species;	Negative VeryHigh	Negative Medium	 All 'Very High' SEI habitats are to be avoided and declared No-Go. Demarcate work areas during the construction phase to avoid affecting outside surrounding areas. Use physical barriers e.g., safety tape, not painted lines, and use signage. These areas should be conserved and allow natural ecosystem processes to continue as normal. Avoid the disturbance or destruction of High SEI areas , as far as possible.
				 Laydown and construction preparation activities (such as cement mixing, temporary toilets, etc.) must be limited to the 'Very Low' and 'Low' sensitivity areas. The clearing of vegetation must be minimized where possible. All activities must be restricted to within the authorised areas. It is recommended that areas to be developed be

 Table 1-1: Environmental impacts and management outcomes: Construction Phase

specifically and responsibly demarcated so that during the construction phase only the demarcated areas be impacted upon.

- Indigenous vegetation to be maintained under the solar panels as much as possible to ensure biodiversity is maintained and to prevent soil erosion (Beatty et al, 2017; Sinha et al, 2018).
- Compile and implement а rehabilitation plan from the onset of the project. Progressive will rehabilitation enable topsoil to be returned more rapidly, thus ensuring more recruitment from the existing seedbank. Surplus rehabilitation material can be other applied to others in need of stabilisation and vegetation cover
- Existing access routes, especially roads, must be made use of.
- Any materials may not be stored for extended periods of time and must be removed from the PAOI once the

construction phase has been concluded. No permanent construction phase structures should be permitted. Construction should buildings preferably be prefabricated or constructed of reusable/recyclable materials. No storage of vehicles or equipment will be allowed outside of the designated laydown areas.

- A hydrocarbon spill management plan must be put in place to ensure that should there be any chemical spill out or over that it does not run into the surrounding areas. The Contractor shall be in possession of an emergency spill kit that must always complete be and available on site.
 - Drip trays or any form of oil absorbent material must be placed underneath vehicles/machine ry and equipment when not in use.
 - No servicing of equipment on site unless necessary.

• All contaminated

soil / yard stone shall be treated in situ or removed and be placed in containers.

- Appropriately contain any generator diesel storage tanks, machinery spills (e.g., accidental spills of hydrocarbons oils, diesel etc.) in such a way as to prevent them from leaking and entering the environment.
- Construction

 activities and vehicles could cause spillages of lubricants, fuels and waste material negatively affecting the functioning of the ecosystem.
- All vehicles and equipment must be maintained, and all re-fuelling and servicing of equipment is to take place in demarcated areas outside of the project area.
- It must be made an offence for any staff to take/ bring any plant species into/out of any portion of the project area. No plant

			species whether indigenous or exotic should be brought into/taken from the project area, to prevent the spread of exotic or invasive species or the illegal collection of plants.
			 Consult a fire expert and compile and implement a fire management plan to minimise the risk of veld fires around the Project site
			 Any individual of the protected trees/plants that were observed needs a relocation or destruction permit in order for any individual that may be removed or destroyed due to the development. Preferably, the trees/plants should be avoided. Hi visibility flags must be placed near any protected plants in order to avoid any damage or destruction of the species. If left undisturbed the sensitivity and importance of these species needs to be part of the environmental
Introduction	Negative	Negative	awareness program.An Invasive Alien Plant
of IAP species and invasive fauna.	Medium	Low	Management Plan must be compiled and implemented. This should regularly be updated to reflect the annual changes in IAP composition.

ГГ			
			The footprint area of the
			construction should be
			kept to a minimum. The
			footprint area must be
			clearly demarcated to
			avoid unnecessary
			disturbances to adjacent
			areas. Footprints of the
			roads must be kept to
			prescribed widths.
			• Waste management must
			be a priority and all waste
			must be collected and
			stored adequately. It is
			recommended that all
			waste be removed from
			site on a weekly basis to
			prevent rodents and
			pests entering the site. A
			location specific waste
			·
			management plan must
			be put in place to limit
			the presence of rodents
			and pests and waste must
			not be allowed to enter
			surrounding areas.
			A pest control plan must
			be put in place and
			implemented; it is
			imperative that poisons
			not be used to control
			pests due to the likely
			occasional presence of
			SCC.
Displacemen	t Negative	Negative	• A qualified
	ne Medium	Low	environmental
indigenous			control officer must
faunal			be on site when
community			activities begin. A site
(including			walk through is
SCC) due	to		recommended by a
habitat los			suitably qualified
direct			ecologist prior to any
mortalities,			
and			activities taking place
disturbance			and any SSC or
l disturbance			protected species

(road	should be noted in
(road	should be noted. In
collisions,	situations where
noise, dust,	these species are
light,	observed and must
vibration, and	be removed, the
poaching).	proponent may only
	do so after the
	required
	permission/permits
	have been obtained
	in accordance with
	national and
	provincial legislation.
	In the
	abovementioned
	situation the
	development and
	implementation of a
	search, rescue and
	recovery program is
	suggested for the
	protection of these
	species. Should
	animals not move out
	of the area on their
	own relevant
	specialists must be
	contacted to advise
	on how the species
	can be relocated.
	Clearing and
	disturbance activities
	must be conducted in
	a progressive linear
	manner, always
	outwards and away
	from the centre of
	the PAOI and over
	several days, so as to
	provide an easy
	escape route for all
	small mammals and
	herpetofauna.
	 The areas to be
	disturbed must be
	specifically and
	specifically alla

responsibly demarcated to prevent the movement of staff or any individual into the surrounding environments, signs must be put up to enforce this.

- The duration of the activities should be minimized to as short a term as possible, to reduce the period of disturbance on fauna.
- Noise must be kept to an absolute minimum during the evenings and at night to minimize all possible disturbances to reptile species and nocturnal mammals.
- No trapping, killing, or poisoning of any wildlife is to be allowed and
- Signs must be put up to enforce this. Monitoring must take place in this regard.
- Outside lighting should be designed and limited to minimize impacts on fauna. All outside lighting should be directed away from any sensitive areas. Fluorescent and mercury vapor lighting should be avoided, and sodium (green/red) vapor lights should be used wherever possible.

All construction and ٠ maintenance motor vehicle operators should undergo an environmental induction that instruction includes on the need to comply with speed limits, to respect all forms of wildlife. Speed limits must be enforced to ensure that road killings and erosion is limited. Schedule activities and operations during least sensitive periods. All vehicles should adhere to a speed limit of maximum 40 km/h avoid to collisions. Appropriate speed control measures and signs must be erected. Any holes/deep excavations must be dug in a progressive manner and shouldn't be left overnight. open Should any holes remain open overnight they must be properly covered temporarily to ensure that no small fauna species fall in. Holes must be subsequently inspected for fauna prior to backfilling. Wildlife-permeable fencing with holes

	[
				large enough for
				mongoose and other
				smaller mammals
				should be installed,
				the holes must not be
				placed in the fence
				where it is next to a
				major road as this will
				increase road killings
				in the area.
				 Use environmentally
				friendly cleaning and
				dust suppressant
				products.
				Once the development
				,
				confirmed, the footprint
				area must be fenced off
				appropriately in
				segments pre-
				construction to allow
				animals to move or be
				moved out of these areas
				before breaking ground
				activities occur.
				Construction activities
				must take place
				systemically and the
				perimeter fence should
				not be completed (i.e.,
				leaving sections unfenced
				to allow fauna to escape)
				until systematic clearing
				is completed. Drilling etc.
				should start one side of
				the site and progress
				towards the section of
				the site where fences are
				incomplete (away from
				the center of the PAOI).
Wetland Impact	Disturbance	Negative	Negative	 The recommended
Assessment	of aquatic	Low	Low	buffers between the
(Appendix E3)	habitat; water			delineated aquatic
	quality			ecosystems and all
	impacts			the proposed project
				activities should be
L	1			

· · · · · · · · · · · · · · · · · · ·		
		maintained.
	•	If the construction
		and operation of the
		PV modules does not
		require modification
		to the topography,
		topsoils or removal of
		indigenous grassland
		such that wetland
		functionality within
		these degraded
		wetland areas could
		be retained, the
		modules could be
		placed within the
		wetland areas
		mapped as being of
		low sensitivity.
	•	Clearing of
		indigenous
		vegetation should not
		take place within the
		aquatic features and
		the recommended
		buffers.
	•	The existing road
		infrastructure should
		be utilised as far as
		possible to minimise
		the overall
		disturbance.
	•	During the
		construction phase,
		site management
		must be undertaken
		at the laydown and
		construction sites.
		This should
		specifically address
		on-site stormwater
		management and
		prevention of
		pollution measures
		from any potential
		pollution sources
		during construction

				activities such as hydrocarbon spills. Any stormwater that does arise within the construction sites must be handled appropriately to trap sediments and reduce flow velocities.
Avifaunal SSV (Appendix E4)	Vegetation clearing and brush cutting of vegetation for the associated infrastructure will lead to direct habitat loss.	Negative Medium	Negative Low	 Indigenous herbaceous and graminoid vegetation should be maintained under the connection grid to maintain biodiversity and prevent soil erosion— Environmental Officer (EO) to supervise and everyoe vegetation
	Increased human presence can lead to poaching and the increase in vehicle traffic may lead to roadkill	Negative Medium	Negative Low	 oversee vegetation clearing activities. Once confirmed avoid 'High' SEI wate resources, including the 'Very High' buffe around the active Grass Owl nest close to the substation Due to the number o power lines within
	displacement of avifaunal species,	Negative Medium	Negative Low	 this buffer, the buffer will most likely act as a seasonal buffer. A walk-down needs to be conducted 2 weeks before construction. Minimal vegetation clearing should be considered within the buffer area. The proposed Power line and other lines within the buffer must be mitigated to reduce the cumulative effect.

				•	Compile and
					implement a
					Rehabilitation Plan
					from the onset of the
					project.
				•	A Solid Waste
					Management Plan
					must be developed
					and implemented to
					avoid impacts on
					•
					surrounding habitats.
				•	Bird Flappers and
					diverters must be
					placed along the
					entire length of
					powerlines and must
					be placed at 5 m
					intervals.
					Recommended bird
					diverters such as
					flapping devices
					(dynamic devices)
					and thickened wire
					spirals (static devices)
					that increase the
					visibility of the lines
					should be fitted along
					the entire length of
					overhead lines.
				•	Environmental
					Awareness Training
					for all staff and
					contractors. Hunting
					of species must be
					made a punishable
					offence. This is
					especially pertinent
					to avifauna SCC.
Soils and	Loss of land	Negative	Negative	•	A system of storm
Agricultural	capability &	Low	Low		water management,
Impact	Soil Erosion				which will prevent
Assessment					erosion on and
(Appendix E1)					downstream of the
					site, will be an
					inherent part of the
					engineering design on
					5 5 5 5 6

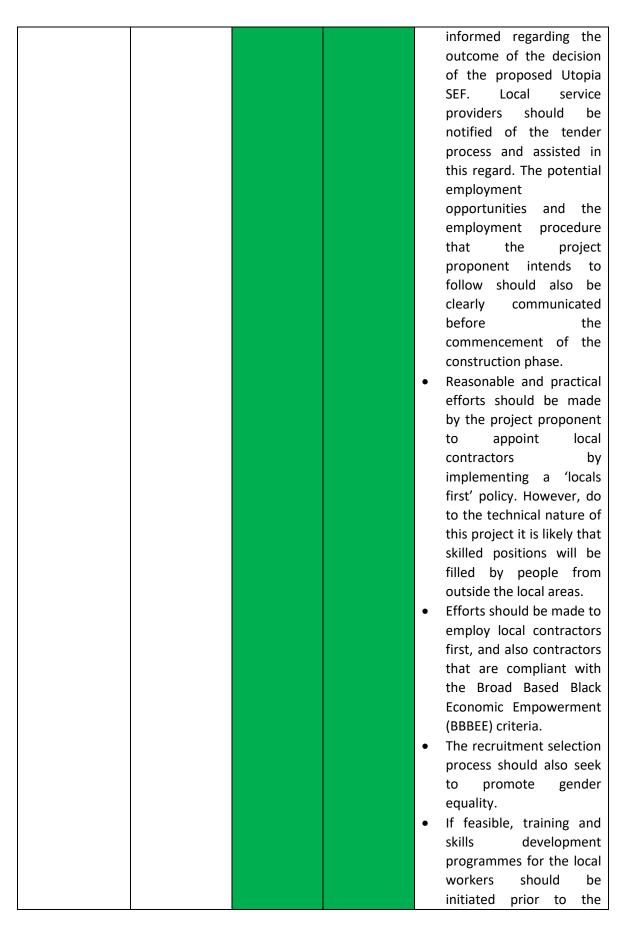
site.
Any excavations done
during the
construction phase,
in areas that will be
re-vegetated at the
end of the
construction phase,
must separate the
upper 30 cm of
topsoil from the rest
of the excavation
spoils and store it in a
separate stockpile.
When the excavation
is back-filled, the
topsoil must be back-
filled last, so that it
surface. Topsoil
should only be
stripped in areas that
are excavated. Across
the majority of the
site, including
construction lay
down areas, it will be
much more effective
for rehabilitation, to
retain the topsoil in
place. If levelling
requires significant
cutting, topsoil
should be
temporarily
stockpiled and then
re-spread after
cutting, so that there
is a covering of
topsoil over the
entire cut surface. It
will be advantageous
to have topsoil and
vegetation cover
below the panels
during the
uuring the

					perational phase to
					ontrol dust and
		Negetive	Negetive		rosion.
Heritage Impact	Loss or	Negative	Negative		he following
Assessment	damage to	Low	Low		rocedure is only
(Appendix E7)	sites, features				equired if fossils are
	or objects of cultural				een on the surface
	heritage			-	nd when
	significance				rilling/excavations
	Significance			C	ommence.
				• V	Vhen excavations
Palaeontological	Destroy or	Negative	Negative	b	egin the rocks must
Impact	permanently	Low	Low	b	e given a cursory
Assessment	seal-in fossils			ir	nspection by the
(Appendix E8)	at or below			е	nvironmental officer
	the surface			0	r designated person.
	that are then			A	ny fossiliferous
	no longer				naterial (plants,
	available for				nsects, bone or coal)
	scientific				hould be put aside in
	study				suitably protected
				-	lace. This way the
				•	roject activities will
				11	ot be interrupted.
				• P	hotographs of
				si	imilar fossils must be
				р	rovided to the
					eveloper to assist in
					ecognizing the trace
					ossils such as
					tromatolites or
					nicrobially features
				-	trails, curls, rip-ups,
					nudcracks) trace ossils in the
					ossils in the olomites,
					mestones, shales
					nd mudstones. This
				-	nformation will be
					uilt into the EMP's
					raining and
					wareness plan and
					rocedures.
				• P	hotographs of the

putative fossils can be sent to the palaeontologist for a preliminary assessment.

- there is lf any possible fossil material found by the developer/environme ntal officer then the qualified palaeontologist subcontracted for this project, should visit the site to inspect the selected material and check the dumps where feasible.
- Fossil plants or vertebrates that are considered to be of good quality or scientific interest by palaeontologist the must be removed, catalogued and housed in a suitable institution where they can be made available for further study. Before the fossils are removed from the site a SAHRA permit must be obtained. Annual reports must be submitted to SAHRA as required by the relevant permits.
 - If no good fossil material is recovered then no site inspections by the palaeontologist will

				 be necessary. A final report by the palaeontologist must be sent to SAHRA once the project has been completed and only if there are fossils. 8. If no fossils are found and the excavations have finished then no further monitoring is required
Visual Impact Assessment (Appendix E5)	Visual impact of construction activities of the solar facility	Negative Low	Negative Low	 Good housekeeping to reduce impacts that could cause a nuisance. Dust suppression proper waste collection clean and neat site camp/office shade net to block views towards site camp/office Retain the vegetation, especially along the boundary of the site
Social Impact Assessment (Appendix E6)	The creation of local employment and business opportunities, as well as opportunities for skills development and on-site training.	Positive High	Positive High	 The project proponents of the Utopia SEF should liaise with the Local Municipality to establish a local skills database of companies for the associated area. This skills database should be made available to the contractors before the construction phase to establish the extent of the potential service providers in the Local Municipality. The key stakeholders, local authorities and the community need to be



				construction phase of the Utopia SEF.
The maximising of opportunities to local and regional SMMEs and other business for service delivery.	Positive medium	Positive medium	•	The LM, in conjunction with the local business sector and representatives from the local hospitality industry, should identify strategies aimed at maximising the potential benefits associated with the project.
The provision of technical support to local farmers and the municipality.	Positive low	Positive low	•	Workshops and private consultations with the local farmers and the LOCAL MUNICIPALITY should be held to inform the and provide advice regarding the installation of solar energy facilities and the costs associated with it
The potential impact of heavy vehicles and construction related activities, damage to roads and dust pollution	Negative Low	Negative Low	•	The movement of construction vehicles on the site should be confined to agreed access road/s. The movement of construction vehicles on the site should be confined to agreed access road/s. Measures for dust suppression should be implemented on a regular basis to minimize potential dust pollution. Examples of measures include wetting of gravel roads. Vehicles that are used for the transportation of loose building materials,

			for example sand, should
			• •
			be fitted with covers to
			avoid any spillage.
			• The appointed
			contractors should
			ensure that all vehicles
			are road-worthy and that
			the drivers of all vehicles
			have the relevant
			licensing documents. The
			drivers must be made
			aware of the speed limits
			and potential road safety
			issues.
			 All vehicles related to the
			construction related
			activities should adhere
			to the speed limits.
The in-	Negative	Negative	 As stated above a 'locals
migration or	low	low	first' policy should be
potential			implemented by the
influx of job			project proponents,
seekers that			where the local
potentially			community of
might have			Viljoenskroon should be
impacts on			employed first,
family			specifically for un-skilled
structures,			and low-skilled
communities,			employment
social			opportunities.
networks and			 A policy that no
basic			employment
community			opportunities will be
services.			available at the gate,
			should be implemented
			by the project proponent.
			• The proposed
			construction site for the
			Utopia SEF should be
			clearly fenced off for
			potential security risks in
			this regard.
			• Although the significance
			of this impact is likely to
			be low, the influx of job

				seekers can not be
				avoided or prevented.
The presence	Negative	Negative	٠	The project proponent
of	low	low		needs to develop a code
construction				of conduct which must be
workers on-				signed by appointed
site and in the				construction workers
impacted				prior to the construction
areas and				phase. The code of
communities.				conduct should clearly
				outline the acceptable
				behaviour and activities
				of construction workers.
				In doing so construction
				workers will be legally
				informed and held liable
				for any damages or
				losses. It is however
				important that dismissals
				or fines must comply with
				the South African labour
				legislation.
			•	The proposed site for the
			•	Utopia SEF should be
				clearly fenced off to
				effectively monitor the
				movement of
				construction workers in
				the vicinity of the project
				site.
			•	The project proponent
			•	needs to arrange
				transportation for the
				construction workers on
				a daily basis, especially
				for low and semi-skilled
				construction workers, in
				order to enable the
				proponent to effectively
				monitor the movement of
				construction workers to
				and from the project site.
				Where necessary arrangements need to be
				-
				proponents to enable

				construction workers to
				return to their
				hometowns over
				weekends/on a regular basis to reduce the
				potential risks posed to
				local family structures
				and social networks
Potential	Negative	Negative	•	The project proponent
safety risk for	low	low		and appointed
farmers, risk				contractors need to
of livestock				develop a code of
theft and				conduct which must be
farming				signed by construction
infrastructure,				workers prior to the
that are				construction phase. The
associated with the				code of conduct should
construction				clearly outline the acceptable behaviour and
phase and the				activities of construction
presence of				workers. In doing so the
the workers				construction workers will
on the				be legally informed and
proposed				held liable for any
construction				, damages/theft.
site.				Construction workers
				found guilty of such an
				offence should be
				charged and dismissed,
				however it is important
				that dismissals or fines
				must comply with the
				South African labour
				legislation.
			•	All farm gates must be
				closed after passing
				through. The proposed
			•	The proposed construction site for the
				Utopia SEF should be
				clearly fenced off and the
				movement of
				construction workers
				should be limited to the
				vicinity of the
				construction site.

				_
			•	The project
				proponent/appointed
				contractors should
				provide transportation to
				the construction workers
				on a daily basis. This will
				ensure the potential risk
				regarding the trespassing
				of construction workers
				on farmers' properties,
				be reduced.
			•	No staff should be
				accommodated over-
				night on the construction
				site, except for the
				presence of security staff
				throughout the night on
				site.
			•	The project proponent
			-	should hold the
				liable for the
				compensation to farmers
				for any damages or losses
				that can be associated
				with the construction
				phase of the proposed
				project. This should also
				be included in the code of
				conduct signed by all key
				stakeholders.
			•	Procedures regarding
			•	°
				waste management on
				the construction site
				should be clearly outlined
				in the Environmental
				Management Programme
				(EMPr), to reduce the risk
				it poses to livestock.
The potential	Negative	Negative	٠	Controlled firebreaks
risk of veld	medium	low		must be implemented by
fires.				the contractor around the
				perimeters of the
				construction site.
			•	No construction staff
			-	
				should be accommodated

	on the site over-night
	except for the presence
	of security personnel.
	 No smoking should be
	permitted on the site.
	• The appointed contractor
	should ensure that no
	open fires for the use of
	cooking or heating should
	be allowed, except for
	designated areas.
	Adequate fire-fighting
	equipment should be
	provided by the
	contractors and should
	be readily available and
	serviced on a regular
	basis. Additionally, all
	staff should be training in
	fire-fighting and how to
	use the related fire-
	fighting equipment.
	• The appointed
	contractors should
	ensure that any
	construction related
	activities that might pose
	potential fire risks, for
	example welding and
	grinding, are confined to
	the designated areas and
	that it is properly
	managed. Measures to
	reduce the risk of fires
	include avoiding working
	in high wind conditions
	when the risk of fires is
	greater. In this regard
	special care should be
	taken during the high-risk
	dry, windy winter
	months.
	 In the event of a fire due
	to construction related
	activities, the contractor
	must repair any damages

			caused to the farmer. The
			farmer need to be
			compensated for any
			damages caused due to
			fires borne during
			construction related
			activities, and the costs
			with regards to
			0
			firefighting should also be
			borne by die contractor.
			• The necessary
			precautionary measures
			need to be taken during
			high wind conditions and
			dry months.
			 The project proponent
			should enter into an
			agreement with the
			farmer prior to the
			construction phase,
			whereby the
			damages/losses to
			farming
			property/infrastructure
			due to fire risks be
			compensated for, if it can
			be proven to be
			•
			associated with the
			construction activities of
			the proposed SEF.
The potential	Negative	Negative	• The movement of
impacts of	low	low	construction vehicles on
heavy vehicles			the site should be
and			confined to agreed access
construction			road/s.
related			 The movement of
activities,			
			construction vehicles on
damage to			the site should be
roads, and			confined to agreed access
dust pollution			road/s.
			 Measures for dust
			suppression should be
			implemented on a regular
			basis to minimize
			potential dust pollution.
			Examples of measures

				 include wetting of gravel roads. Vehicles that are used for the transportation of loose building materials, for example sand, should be fitted with covers to avoid any spillage. The appointed contractors should ensure that all vehicles are road-worthy and that the drivers of all vehicles have the relevant licensing documents. The drivers must be made aware of the speed limits and potential road safety issues. All vehicles related to the construction related activities should adhere to the speed limits.
Traffic Impact Assessment	Affects on road	Negative Low	N/A	 All operations and maintenance vehicles
(Appendix E9)	networks, surrounding the Paradys Cluster			must be roadworthy, and drivers must have the relevant licences for the type of vehicles they are operating, and
				• All vehicle drivers need to strictly adhere to the rules of the road.

Table 1-2: Environmental impacts and management outcomes: Operational Phase

SPECIALIST STUDY	ІМРАСТ	PRE- MITIGATION RATING	POST MITIGATION RATING	SUMMARY OF MITIGATION MEASURES
Terrestrial	Continued	Negative	Negative Low	 All 'Very High' SEI
Biodiversity	fragmentation	Medium		habitats are to be
Impact	and			avoided and declared No-
Assessment	degradation of			Go. Demarcate work
(Appendix	natural habitats			areas during the
Appendix	and ecosystems			construction phase to

E2)	(including			avoid affecting outside
[2]	. –			-
	wetlands).			surrounding areas. Use
				physical barriers e.g.,
				safety tape, not painted
				lines, and use signage.
				These areas should be
				conserved and allow
				natural ecosystem
				processes to continue as
				normal.
			•	Avoid the disturbance or
			-	destruction of High SEI
				_
				areas , as far as possible.
			•	Laydown and
				construction preparation
				activities (such as cement
				mixing, temporary
				toilets, etc.) must be
				limited to the 'Very Low'
				and 'Low' sensitivity
				areas.
			•	The clearing of
				vegetation must be
				minimized where
				possible. All activities
				must be restricted to
				within the authorised
				areas. It is recommended
				that areas to be
				developed be specifically
				and responsibly
				demarcated so that
				during the construction
				phase only the
				demarcated areas be
				impacted upon.
			•	Indigenous vegetation to
				be maintained under the
				solar panels as much as
				possible to ensure
				•
				biodiversity is maintained
				and to prevent soil
				erosion (Beatty et al,
				2017; Sinha et al, 2018).
			•	Compile and implement a
				rehabilitation plan from

the onset of the project. Progressive rehabilitation will enable topsoil to be returned more rapidly, more thus ensuring recruitment from the existing seedbank. rehabilitation Surplus material can be applied to other others in need of stabilisation and vegetation cover

- Any woody material removed, if necessary, can be shredded and used in conjunction with the topsoil to augment soil moisture and prevent further erosion or could be sustainably provided to the surrounding communities.
- Existing access routes, especially roads, must be made use of.
- Any materials may not be stored for extended periods of time and must be removed from the PAOI once the construction phase has been concluded. No permanent construction phase structures should be permitted. Construction buildings should preferably be prefabricated or constructed reof usable/recyclable materials. No storage of vehicles or equipment will be allowed outside of the designated laydown areas. Areas that are denuded

during construction need to be re-vegetated with indigenous vegetation according to a habitat rehabilitation plan, to prevent erosion during flood and wind events and to promote the regeneration of functional habitat. This will also reduce the likelihood of encroachment by invasive alien plant All species. grazing mammals must be kept out of the areas that have recently been replanted.

- Α hydrocarbon spill management plan must be put in place to ensure that should there be any chemical spill out or over that it does not run into the surrounding areas. The Contractor shall be in possession of an emergency spill kit that must always be complete and available on site.
- Drip trays or any form of oil absorbent material must be placed underneath vehicles/machinery and equipment when not in use.
 No servicing of equipment on site unless
- necessary.
 All contaminated soil / yard stone shall be treated in situ or removed and be placed in containers.

	Appropriately contain
	any generator diesel
	storage tanks, machinery
	spills (e.g., accidental
	spills of hydrocarbons
	oils, diesel etc.) in such a
	way as to prevent them
	from leaking and
	entering the
	environment.
	Construction activities
	and vehicles could cause
	spillages of lubricants,
	fuels and waste material
	negatively affecting the
	functioning of the
	ecosystem.
	• All vehicles and
	equipment must be
	maintained, and all re-
	fuelling and servicing of
	equipment is to take
	place in demarcated
	areas outside of the
	project area.
	 It must be made an
	• It must be made an offence for any staff to
	take/ bring any plant
	species into/out of any
	portion of the project
	area. No plant species
	whether indigenous or
	exotic should be brought
	into/taken from the
	project area, to prevent
	the spread of exotic or
	invasive species or the
	illegal collection of
	plants.
	• Consult a fire expert and
	compile and implement a
	fire management plan to
	minimise the risk of veld
	fires around the Project
	site.
	 Any individual of the

ГГ		
		be put in place and implemented; it is imperative that poisons not be used to control pests due to the likely occasional presence of SCC.
Ongoing displacement and direct mortalities of the faunal community (including SCC) due to continued disturbance (road collisions, noise, light, dust, vibration, poaching, etc.)	Negative Low	 The areas to be disturbed must be specifically and responsibly demarcated to prevent the movement of staff or any individual into the surrounding environments, signs must be put up to enforce this. Noise must be kept to an absolute minimum during the evenings and at night to minimize all possible disturbances to reptile species and nocturnal mammals. No trapping, killing, or poisoning of any wildlife is to be allowed and Signs must be put up to enforce this. Monitoring must take place in this regard. Outside lighting should be designed and limited to minimize impacts on fauna. All outside lighting should be directed away from any sensitive areas. Fluorescent and mercury vapor lighting should be used wherever possible. All construction and maintenance motor vehicle operators should undergo an

Wetland Impact Assessment (Appendix E3)	Degradation of the ecological condition of aquatic ecosystems; modification of flow and water quality; erosion; and alien vegetation invasion in aquatic features"	Negative Low	Negative Low	 environmental induction that includes instruction on the need to comply with speed limits, to respect all forms of wildlife. Speed limits must be enforced to ensure that road killings and erosion is limited. Schedule activities and operations during least sensitive periods. All vehicles should adhere to a speed limit of maximum 40 km/h to avoid collisions. Appropriate speed control measures and signs must be erected. Use environmentally friendly cleaning and dust suppressant products. Alien plant growth and signs of erosion should be monitored on an ongoing basis to ensure that the disturbed areas do not become infested with invasive alien plants or eroded. Observed invasive alien plant growth should be cleared from the sites regularly according to measures as laid out in the EMPr for the project.
	vegetation invasion in aquatic			Observed invasive alien plant growth should be cleared from the sites regularly according to measures as laid out in the EMPr for the

Visual	Potential visual impacts on	Negative Medium	Negative Low	 leaving developed areas. The runoff should rather be dissipated over a broad area covered by natural vegetation or managed using appropriate shaping with berms, channels and swales. Should any erosion features develop, they should be stabilised as soon as possible. Any water supply, sanitation services as well as solid waste management services required for the sites should preferably be provided by an off- site service provider." Good housekeeping to reduce impacts that
Assessment (Appendix	sensitive visual receptors			could cause a nuisance.Dust suppressionDuilding should be
E5)	located within a 1km radius			 Building should be painted a 'natural' colour.
	from the solar facility.			 Vegetate the areas that were exposed during the
				construction phase.
				 Retain the vegetation, especially along the boundary of the site
	Potential visual	Negative	Negative Low	 Good housekeeping to
	impacts on	High		reduce impacts that
	sensitive visual			could cause a nuisance.
	receptors			 Dust suppression Building should be
	located within a			 Building should be painted a 'natural'
	1km and 3km radius			colour.
	Potential visual	Negative	Negative Low	• Vegetate the areas that were exposed during the

importo ar	Madiura		construction shace
impacts on sensitive visual receptors located within a 3km and 5km	Medium		 construction phase. Retain the vegetation, especially along the boundary of the site
radius.			
Potential visual impacts on sensitive visual receptors between a 5km and 10km radius from the solar facility.	Negative Low	Negative Low	 Good housekeeping to reduce impacts that could cause a nuisance. Dust suppression Building should be painted a 'natural' colour. Vegetate the areas that were exposed during the construction phase. Retain the vegetation, especially along the boundary of the site
Lighting Impacts of the solar facility.	Negative High	Negative Low	 With the construction of the Solar PV Plant and associated activities (site camp office, stockpiling area and material laydown area), the minimum amount of existing vegetation and topsoil should be removed. Ensure, wherever possible, natural vegetation is retained and incorporated into the site rehabilitation. All top-soil that occurs within the proposed footprint of an activity must be removed and stockpiled for later use.

Visual Sensitive (No-Go) Areas must be avoided.

٠

•

- Good
 housekeeping will be required and it is recommended that shade net be used to block views towards the construction site camp.
 - Waste management is essential and can contribute to an untidy and aesthetically unpleasing construction site.
- Install light fixtures that provide precisely directed illumination to reduce light "spillage" beyond the immediate surrounds of the site.
- Avoid high pole top security lighting along the periphery of the site and use only lights that are activated on illegal entry to the site.
- Minimise the number of light fixtures to the bare minimum, including security lighting.
- With the construction of the proposed substation, security lighting should only be used where necessary and carefully directed, preferably away from sensitive viewing areas.

	Solar glint and	Negative Low	Negative Low	No mitigation measures
	glare impacts of			required.
	the solar			
	facility.			
	Visual and	Negative	Negative Low	• It is believed that
	sense of place	High		renewable energy
	impacts of the			resources are essential to
	solar facility.			the environmental well-
				being of the country and
				planet (WESSA, 2012).
				Aesthetic issues are
				subjective, and some
				people find solar farms
				and their associated
				infrastructure pleasant
				and optimistic while
				others may find it visually
				invasive; it is mostly
				perceived as symbols of
				energy independence;
				and local prosperity.
				• The subjectivity towards
				the project in its entirety
				can be influenced by
				creating a "Green
				Energy" awareness
				campaign, educating the
				local community and
				,
				potentially tourists on
				the benefits of renewable
				energy. This can be
				achieved by also hosting
				an 'open day' where the
				local community can
				have the opportunity to
				view the completed
				project which may enlist
				a sense of pride in the
				renewable energy project
				in their area. Note that
				this is not a requirement,
				but is encouraged, where
				possible.
				 Implement good
				housekeeping measures.
Social	The creation of	Positive	Positive	• The enhancement

1	1				
Impact	local	medium	medium		measures suggested in
Assessment	employment				the construction phase
(Appendix	and business				should have already been
E6)	opportunities,				implemented prior to the
20,	as well as				implementation phase.
	opportunities			•	Skills development and
	for skills				training should be
	development				provided and
	and on-site				implemented to
	training.				maximise the number of
	training.				
					employment
					opportunities for the
					local communities.
				•	The project proponent
					together with the Local
					Municipality should
					explore the option for
					establishing a Community
					Development Trust.
	The potential	Positive	Positive	•	The enhancement
	up- and	medium	medium		
	downstream	medium	mediam		measures suggested in
					the construction phase
	economic				presented earlier should
	opportunities				have already been
	for the local				implemented prior to the
	community				implementation phase.
	associated with			•	The project proponent
	the operational				together with the Local
	phase				Municipality should
					explore the option for
					establishing a Community
					Development Trust.
				•	The potential
					opportunities for local
					• •
					content, procurement as
					well as community
					shareholding should be
					explored and maximised
	The	Positive	Positive	•	The establishment of a
	establishment	medium	medium		renewable energy facility
	of renewable				like the proposed Utopia
	energy				SEF can be regarded as a
	infrastructure				mitigation measure itself
	and the				in terms of the country's
	generation of				high energy demand.
	clean,			•	Utilise the proposed
	Siculy,			-	otilise the proposed

renewable energy for South Africa The generation of additional	Positive low	Positive medium	 Utopia SEF to promote and possibly increase the country's contributions towards renewable energy to supply the national energy grid Implementation of training and skills development programmes by the project proponents for the local communities to maximise the amount of local people employed during the operational phase. Maximise the exposure of the proposed Utopia SEF to the public through extensive communication. Lease agreements between the project
of additional income for landowners representing a significant benefit for the affected farmer The potential benefits associated with the establishment	Positive medium		 between the project proponent and the affected landowners should be implemented. The potential trustees to sit on a Community Trust need to be identified with the assistance of the Local Municipality. The
of a Community Trust which is funded from the revenues generated from the sale of energy of the proposed Utopia SEF.			 structure of this trust and the trustees also need to be established to ensure that the Trust is also not mismanaged. There should be clear criteria for the identification and funding of projects/initiatives in the area; the benefits of projects should be aimed at the whole community.

				•	There must be strict financial management controls in place to manage the funds generated for a Community Trust for the proposed SEF financial management controls that could be implemented can include annual audits
impa sens asso the	visual act and ciated act on the se of place ciated with proposed bia SE.	Negative medium	Negative low	•	The recommendations contained in the Visual Impact Assessment (VIA) report should be consulted and implemented during the operational phase. The measures aimed at addressing the impact of aviation lights at night should specifically also be addressed
the esta of th Utop	ism due to blishment ne proposed bia SEF	Negative and Positive low	Negative and Positive low	•	The recommendations contained in the Visual Impact Assessment (VIA) report should be consulted and implemented during the operational phase. The project proponents should also consider the establishment of a visitor centre for the proposed Utopia SEF.
Utor	potential act of the bia SEF on berty value	Negative low	Negative low	•	The proposed mitigation measures for the construction phase should have been implemented.
орро	loyment ortunities associated	Negative medium	Negative low	•	An Environmental Rehabilitation Trust Fund should be established to cover all the costs associated with the

	Potential lost opportunity for South Africa to	Negative low	Negative low	 decommissioning phase and the rehabilitation of the impacted areas. The funds should be funded by a percentage of the revenue generated from the sale of the energy to the national grid over the 20–25 years lifespan of the proposed SEF. The enhancement and mitigation measures proposed in Section 4 of
	supplement its current energy needs with clean, renewable energy and a lost opportunity for the Moqhaka Local Municipality.			 this SIA report for the proposed Utopia SEF should be implemented. Other specialist studies should also be consulted for the final location, design and layout of the proposed Utopia SEF. Evidence from this SIA supports that the proposed Utopia SEF should be developed.
Traffic Impact Assessment (Appendix E9)	Affects on road networks, surrounding the Paradys Cluster	Negative Low	N/A	 All operations and maintenance vehicles must be roadworthy, and drivers must have the relevant licences for the type of vehicles they are operating, and All vehicle drivers need to strictly adhere to the rules of the road.

Table 1-3: Environmental impacts and management outcomes: Decommissioning Phase

SPECIALIST	IMPACT	PRE-	POST	SUMMARY	OF	MITIGATION
STUDY		MITIGATION	MITIGATION	MEASURES		
		RATING	RATING			

Terrestrial	Destruction,	Negative	Negative	•	All 'Very High' SEI habitats
Biodiversity	loss and	medium	low	-	are to be avoided and
Impact	fragmentation				declared No-Go.
Assessment	of habitats				Demarcate work areas
Assessment	(including				during the construction
(Appendix	wetlands),				phase to avoid affecting
E2)					
	ecosystems and				outside surrounding areas.
	the vegetation				Use physical barriers e.g.,
	community.				safety tape, not painted
					lines, and use signage.
					These areas should be
					conserved and allow
					natural ecosystem
					processes to continue as
					normal.
				•	Avoid the disturbance or
					destruction of High SEI
					areas, as far as possible.
				•	The clearing of vegetation
					must be minimized where
					possible. All activities must
					be restricted to within the
					authorised areas. It is
					recommended that areas
					to be developed be
					specifically and
					responsibly demarcated so
					that during the
					construction phase only
					the demarcated areas be
					impacted upon.
				٠	Any woody material
					removed, if necessary, can
					be shredded and used in
					conjunction with the
					topsoil to augment soil
					moisture and prevent
					further erosion or could be
					sustainably provided to
					the surrounding
					communities.
				•	Existing access routes,
					especially roads, must be
					made use of.
				•	A hydrocarbon spill
					management plan must be

put in place to ensure that should there be any chemical spill out or over that it does not run into the surrounding areas. The Contractor shall be in of possession an emergency spill kit that must always be complete and available on site. Drip trays or any form of • oil absorbent material must be placed underneath

vehicles/machinery and equipment when not in use.

- No servicing of equipment on site unless necessary.
- All contaminated soil / yard stone shall be treated in situ or removed and be placed in containers.
- Appropriately contain any generator diesel storage tanks, machinery spills (e.g., accidental spills of hydrocarbons oils, diesel etc.) in such a way as to prevent them from leaking and entering the environment.
- Construction activities and vehicles could cause spillages of lubricants, fuels and waste material negatively affecting the functioning of the ecosystem.
- All vehicles and equipment must be maintained, and all re-fuelling and servicing of equipment is to take place in demarcated areas outside of the project area.

			[_]
			 It must be made an offence for any staff to
			take/ bring any plant
			species into/out of any
			area. No plant species
			whether indigenous or
			exotic should be brought
			into/taken from the
			project area, to prevent
			the spread of exotic or
			invasive species or the
			illegal collection of plants.
			• Consult a fire expert and
			compile and implement a
			fire management plan to
			minimise the risk of veld
			fires around the Project
			site
			 Any individual of the
			protected trees/plants
			that were observed needs
			a relocation or destruction
			permit in order for any
			individual that may be
			removed or destroyed due
			to the development.
			Preferably, the
			trees/plants should be
			avoided. Hi visibility flags
			must be placed near any
			protected plants in order
			to avoid any damage or
			destruction of the species.
			If left undisturbed the
			sensitivity and importance
			of these species needs to
			be part of the
			environmental awareness
			program.
Introduction of	Negative	Negative	An Invasive Alien Plant
IAP species and	medium	low	Management Plan must be
invasive fauna.			compiled and
			implemented. This should
			regularly be updated to
			reflect the annual changes

				sensitive periods.All vehicles should adhere to a speed limit of
				maximum 40 km/h to avoid collisions. Appropriate speed control measures and signs must be erected.
Wetland Impact Assessment (Appendix E3)	Disturbance of aquatic habitat; water quality impacts	Negative Low	Negative Low	 The recommended buffers between the delineated aquatic ecosystems and all the proposed project activities should be maintained.
				 Clearing of indigenous vegetation should not take place within the aquatic features and the recommended buffers.
				 The existing road infrastructure should be utilised as far as possible to minimise the overall disturbance.
				 During the decommission phase, site management must be undertaken. This should specifically address on-site stormwater management and prevention of pollution from any potential pollution sources during activities such as hydrocarbon spills.
				 Any stormwater that does arise within the site must be handled appropriately to trap sediments and reduce flow velocities."
Visual Impact Assessment	Change in the landscape character or the	Negative Low	Negative Low	 Good housekeeping to reduce impacts that could cause a nuisance.
(Appendix				57

E5)	views from			6	Duct supproceier
E3)	sensitive			•	Dust suppression
				•	Proper waste collection
	viewing points.			•	Neat stockpiling of
					material.
Social Impact	The loss of	Negative	Negative	•	Retrenchment packages
Assessment	employment	medium	low		should be provided to all
(Appendix	opportunities				retrenched staff when the
E6)	and associated				Utopia SEF is
	income.				decommissioned. This
					information must also be
					included in the staff's
					contracts and
					communicated in advance.
				•	An Environmental
					Rehabilitation Trust Fund
					should be established to
					cover all the costs
					associated with the
					decommissioning phase
					and the rehabilitation of
					the impacted areas. The
					funds should be funded by
					a percentage of the
					revenue generated from
					the sale of the energy to
					the national grid over the
					20–30 years lifespan of the
					proposed SEF.
				•	All related infrastructures
				ľ	associated with the
					proposed Utopia SEF
					should be dismantled and
Traffic	Affects on road	Nogative	N/A	6	transported off-site.
Traffic		Negative	N/A	•	All decommissioning
Impact	networks,	Low			vehicles must be
Assessment	surrounding the				roadworthy, and drivers
(Appendix	Paradys Cluster				must have the relevant
E9)					licences for the type of
					vehicles they are
					operating, and
				•	All vehicle drivers need to
					strictly adhere to the rules
					of the road.

Table 1-4: Environmental impacts and management outcomes: Impacts associated with the BESS

SPECIALIST STUDY	IMPACT	PRE- MITIGATION RATING	POST MITIGATION RATING	SUMMARY OF MITIGATION MEASURES
General Environment (Risks associated with BESS)	Mechanical breakdown / Exposure to high temperatures Fires, electrocutions and spillage of toxic substances into the surrounding environment. Spillage of hazardous substances into the surrounding environment. Soil contamination – leachate from spillages which could lead to an impact of the productivity of soil forms in affected areas. Water Pollution – spillages into surrounding watercourses as well as groundwater. Health impacts – on the surrounding communities, particularly	Negative Medium	Negative Low	 Operators are trained and competent to operate the BESS. Training should include the discussion of the following: Potential impact of electrolyte spills on groundwater; Suitable disposal of waste and effluent; Key measures in the EMPr relevant to worker's activities; How incidents and suggestions for improvement can be reported. Training records should be kept on file and be made available during audits. Battery supplier user manuals safety specifications and Material Safety Data Sheets (MSDS) are filed on site at all times. Compile method statements for approval by the Technical/SHEQ Manager for the operation and replacement of the project life cycle. Method statements should be kept on file and replacement of the project life cycle. Method statements should be kept on site at all times.

those relying on		•	Provide signage on site
watercourses			specifying the types of
(i.e. rivers,			batteries in use and the
streams, etc) as			risk of exposure to
a primary			hazardous material and
source of			electric shock. Signage
water.			should also specify how
			electrical and chemical
Generation of			fires should be dealt with
hazardous			by first responders, and
waste			the potential risks to first
			responders (e.g. the
			inhalation of toxic fumes,
			etc.).
		•	Firefighting equipment
			should readily be available
			at the BESS area and
			within the site.
		•	Maintain strict access
		-	control to the BESS area.
		•	Ensure all maintenance
			contractors / staff are
			familiar with the
			supplier's specifications.
		•	Undertake daily risk
			assessment prior to the
			commencement of daily
			tasks at the BESS. This
			should consider any
			aspects which could result
			in fire or spillage, and
			appropriate actions
			should be taken to
			prevent these.
		•	Standard Operating
			Procedures (SOPs) should
			be made available by the
			Supplier to ensure that
			the batteries are handled
			in accordance with
			required best practices.
		•	Spill kits must be made
			available to address any
			incidents associated with
			the flow of chemicals
			from the batteries into

the surrounding
environment.
The assembly of the
batteries on-site should
be avoided as far as
possible. Activities on-site
for the BESS should only
be limited to the
placement of the
container wherein the
batteries are placed.
Undertake periodic
inspections on the BESS to
ensure issues are
identified timeously and
addressed with the
supplier where relevant.
The applicant in
consultation with the
supplier must compile and
implement a Leak and
Detection Monitoring
Programme during the
project life cycle of the
BESS.
Batteries must be strictly
supplier or suitably
qualified persons for the
duration of the project life
cycle. No unauthorised
personnel should be
allowed to maintain the
BESS.
Damaged and used
batteries must be
removed from site by the
supplier or any other
suitably qualified
professional for recycling
or appropriate disposal.
• The applicant should
obtain a cradle to grave
battery management plan
from the supplier during
the planning and design

	phase of the system. The
	plan must be kept on site
	and adhered to.

1.4 DETAILS OF THE ENVIRONMENTAL ASSESSMENT PRACTITIONER (EAP)

Solis-Environmental was appointed by the applicant as the independent EAP to conduct the Environmental Impact Assessment Process and prepare all required reports such as the EMPr. All correspondence to the EAP can be directed to:

Contact person:	Ayabulela Manjezi
EAPASA Registration:	2019/1279
Postal Address:	14 Kingfisher Street, Tuscany Ridge Estate, Potchefstroom, 2531
Telephone:	063 443 1696 (Cell)
Electronic Mail:	aya@solis-environmental.co.za
And/or	
Contact person:	Austin Sharkey
Postal Address:	14 Kingfisher Street, Tuscany Ridge Estate, Potchefstroom, 2531
Telephone:	060 9537 164 (Cell)
Electronic Mail:	austin@solis-environmental.co.za

Regulation 13(1)(a) and (b) determines that an independent and suitably qualified and experienced EAP should conduct the Basic Assessment. In terms of the independent status of the EAP, a declaration is attached as Appendix A to the BAR. The expertise of the EAP responsible for conducting the BAR is also summarized in the curriculum vitae included as part of Appendix A.

1.5 STRUCTURE OF THE REPORT

The implementation of an approved EMPr for the proposed activities is a requirement of the National Environmental Management Act (Act 107 of 1998) (NEMA) and will be a condition in the Environmental Authorisation (EA), should it be issued by the National Department of Forestry, Fisheries, and the Environment (DFFE). As such, failure to comply with this EMPr will constitute an offence in terms of Section 24F of the NEMA and the holder of the EA (Applicant / Developer) may be liable for penalties and/or legal action. Therefore, it is important that all responsible parties understand their duties and undertake them with duty and care.

This report is structured in accordance with the prescribed contents stipulated in Appendix 4 of Regulation No. 326. It consists of five sections demonstrating compliance to the specifications of the regulations as illustrated in Table 1-2.

Table 1-2: Structure of the report

Requirements for the contents of an EMPR as specified in the Regulations		
Appendix 4(1) - An EMPr must comply with section 24N of the Act and include-		
(a)	details of - (i) The EAP who prepared the EMPr; (ii) The expertise of that EAP to prepare an EMPR, including a curriculum vitae.	1.4
(b)	A detailed description of the aspects of the activity that are covered by the draft environmental management programme as identified by the project description.	2.3
(c)	a map at an appropriate scale which superimposes the proposed activity, its associated structures, and infrastructure on the environmental sensitivities of the preferred site, indicating any areas that any areas that should be avoided, including buffers;	1.1
(d)	 a description of the impact management objectives, including management statements, identifying the impacts and risks that need to be avoided, managed and mitigated as identified through the Environmental Impact Assessment process for all phases of the development including- (i) Planning and design; (ii) Pre-construction activities; (iii) Construction activities; (iv) Rehabilitation of the environment after construction and where applicable post closure; and (v) where relevant, operation activities 	
(e)	a description and identification of impact management outcomes required for the aspects contemplated in paragraph (d);	1.3
(f)	 a description of proposed impact management actions, identifying the manner in which the impact management objectives and outcomes contemplated in paragraphs (d) and (e) will be achieved, and must, where applicable, include actions to - (i) avoid, modify, remedy, control or stop any action, activity or process which causes pollution or environmental degradation; (ii) comply with any prescribed environmental management standards or practices; (iii) comply with any applicable provisions of the Act regarding closure, where applicable; and 	2.8

Requirements for the contents of an EMPR as specified in the Regulations		Section in report
	(iv) comply with any provisions of the Act regarding financial provisions for rehabilitation, where applicable;	
(g)	the method of monitoring the implementation of the impact management actions contemplated in paragraph (f);	2.6
(h)	the frequency of monitoring the implementation of the impact management actions contemplated in paragraph (f);	
(i)	an indication of the persons who will be responsible for the implementation of the impact management actions;	2.2
(j)	the time periods within which the impact management actions contemplated in paragraph (f) must be implemented;	
(k)	the mechanism for monitoring compliance with the impact management actions contemplated in paragraph (f);	
(I)	a program for reporting on compliance, taking into account the requirements as prescribed by the Regulations;	
(m)	An environmental awareness plan describing the manner in which— (i) the applicant intends to inform his or her employees of any environmental risk which may result from their work; and (ii) Risks must be dealt with in order to avoid pollution or the degradation of the environment.	
(n)	any specific information that may be required by the competent authority.	N/A

This EMPr should form an integral part of the contract documents which will inform the Contractor/s of their duties in the fulfillment of the project objectives, with particular reference to the prevention and mitigation of environmental impacts caused by the proposed activities associated with the project as stipulated in the EMPr. The Contractor/s should note that conditions imposed by the EMPr are legally binding in terms of environmental legislation and that administrative and punitive actions can be taken against them should the conditions of the EMPr not be complied with. Furthermore, the EMPr is enforceable through additional conditions to the general conditions of contract that pertain to this project.

It is expected that the Contractor/s are conversant with all legislation pertaining to the environment, including provincial and local government ordinances, which may be applicable to the contract.

The EMPr is a dynamic document that will be periodically reviewed and updated. As part of ongoing implementation, this EMPr has also been publicly disclosed during the Public Participation Process of the Basic Assessment process for this project. An opportunity has been provided to participating stakeholders to comment on it. This section introduces the approach to impact management – refer to Table 2-1. It also outlines the responsibilities of the Project Management Team. Table 2-3 to 2-7 details the range of approaches to be undertaken to manage project activities.

Approach	Description
Avoidance	Avoiding activities that could result in adverse impacts and/or resources or areas considered sensitive.
Prevention	Preventing the occurrence of negative environmental impacts and/or preventing such an occurrence having negative impacts.
Preservation	Preventing any future actions that might adversely affect an environmental resource.
Minimization	Limiting or reducing the degree, extent, magnitude or duration of adverse impacts through scaling down, relocating, redesigning and/or realigning elements of the project.
Mitigation	Measures taken to minimise adverse impacts on the environment.
Enhancement	Magnifying and/or improving the positive effects or benefits of a project.
Rehabilitation	Repairing affected resources, such as natural habitats or water resources.
Restoration	Restoring affected resources to an earlier (possibly more stable and productive) state, typically 'background' or 'pristine' condition. These resources may include soils and biodiversity.
Compensation	Compensating for lost resources, and where possible, the creation, enhancement or protection of the same type of resource at another suitable and acceptable location.

 Table 2-1: Approach to Impact Management

2.1 KEY DEFINITIONS USED IN THIS EMPR

The key definitions used throughout this EMPr are listed in Table 2-2.

Term	Definition
Alien species	A species not indigenous to the area or out of its natural distribution range.
Alternatives	Alternatives are different means of meeting the general purpose and need of a proposed activity. Alternatives may include location or site alternatives, activity alternatives, process or technology alternatives, temporal alternatives or the 'do nothing' alternative.
Assessment	The process of collecting, organising, analysing, interpreting and communicating information which is relevant.
Construction	Construction means the building, erection or establishment of a facility, structure or infrastructure that is necessary for the undertaking of a listed or specified activity as per the EIA Regulations. Construction begins with any activity which requires Environmental Authorisation.
Decommissioning	To take out of active service permanently or dismantle partly or wholly, or closure of a facility to the extent that it cannot be readily re-commissioned. This usually occurs at the end of the life of a facility.
DFFE	Department of Forestry, Fisheries, and the Environment
Environment	As per definition in the NEMA.
Environmental Assessment Practitioner	An independent environmental consultant with experience in the management of EA applications in terms of the NEMA.
Environmental Authorisation (EA)	Means the authorisation issued by a competent authority (Department of Forestry, Fisheries and the Environment) of a listed activity or specified activity in terms of the National Environmental Management Act (No 107 of 1998) and the EIA Regulations promulgated under the Act.
Environmental Control Officer (ECO)	The ECO is appointed by the Developer to ensure compliance to the EMPr and conditions of the EA during construction and provides proof of compliance documentation to the Project Management Team. The role of ECO will be fulfilled by the Developer or its Agent's SHE Representative.
Environmental Impact	A change in the environment, whether adverse or beneficial, wholly or partly, resulting from an organisations' activities, products or services.

Table 2-2: Key definitions used in this EMPr

Term	Definition
Environmental management	It is the responsibility of the entire Project Management Team to deal with environmental considerations during the management cycle of the project, i.e., policy, planning and design, implementation (preconstruction, construction and operation), monitoring and corrective action and review.
Interested and affected party (I&AP)	Individuals or groups concerned with or affected by an activity and its consequences. These include the authorities, local communities, investors, work force, consumers, environmental interest groups, and the public.
Incident	An undesired event that may result in a significant environmental impact, although can be managed through internal response and procedures.
Method Statement	A written submission by the Contractor in response to the environmental specification or a request by the Site Manager, setting out the plant, materials, labour and method the Contractor proposes using to conduct an activity, in such detail that the Site Manager is able to assess whether the Contractor's proposal is in accordance with the Specifications and/or will produce results in accordance with the Specifications.
Plan	Sets out the intended method and/or specific measures required to mitigate and/or enhance the negative and positive impacts of the Project. A plan usually focuses on one project phase, i.e., construction, operation or closure.
Pre-construction	The period prior to the commencement of construction, which may include activities which do not require Environmental Authorisation
Project Management Team	The responsibility of the EMPr implementation resides on this team. This team includes the Developer and/or his appointed Agent as well as appointed contractors and consultants, including the ECO.
Programme	Identifies a series of interrelated measures (often contained in detailed plans) for managing the environmental effects of the Project. A programme provides broad direction and covers more than one project phase.
Safety, Health and Environmental Representative (SHE representative)	A representative of the Developer or it's Agent, appointed as a SHE representative, assisting the construction manager on Health, Safety and Environmental aspects of the project on the construction site. The SHE representative will also perform the functions of the ECO for the project. Each Principal Contractor/s may also have their own SHE representative, but the SHE representative as referred to in this EMPr, refers to the SHE representative acting on behalf of the Developer and/or his appointed Agent.

2.2 KEY LEGISLATION APPLICABLE TO THE DEVELOPMENT

The following legislation and guidelines are applicable to the development and have informed the scope and content of the EMPr:

- National Environmental Management Act (Act No 107 of 1998)
- EIA Regulations, published under Chapter 5 of NEMA (GNR 545, GNR 546 in Government Gazette 33306 of 18 June 2010), as amended.
- Guidelines published in terms of NEMA EIA Regulations, specifically:
 - o Companion to the NEMA EIA Regulations of 2010 (Draft Guideline; DEA, 2010)
 - Public Participation in the EIA process (DEA, 2010)
- International Standards IFC Standards and Equator Principles (2013)

2.3 ROLES AND RESPONSIBILITIES

The roles and responsibilities of the different legal appointments anticipated for the construction of the proposed Utopia Solar PV 1 Facility will be dependent on the final Method Statements as well as the Health and Safety Plan to be compiled prior to the commencement of any site clearing and construction activities. The roles and responsibilities mentioned in this section of the EMPr will act as a guide for the compilation of the Health and Safety Plan.

2.3.1 Project Management Team

The following individuals form part of the Project Management Team and will be required to sign the policy before commencement of any work on site:

- The Developer or its appointed Agent;
- Principal contractors appointed for the development;
- Construction supervisor;
- Subcontractors; and
- Safety, Health and Environment (SHE) representative (acting as the ECO).

The Project Management Team will be responsible for the following:

- Ensuring that the Contractor/s are aware of the specifications, legal constraints/requirements and the Developer's policies pertaining to activities taking place regarding the proposed project;
- Monitoring and inspecting contractors' written records to illustrate compliance with the EMPr;
- Familiarising themselves with the Environmental Impact Assessment and EMPr for this development, the conditions set out in the EA, and all relevant environmental legislation; and

• Ensuring that all commitments/conditions in the EMPr, EA and any other environmental permits are communicated and adhered to by all employees and contractors involved with the proposed development.

2.3.2 The Developer

The Developer as holder of the EA will be ultimately responsible for the implementation of all the relevant legislative requirements and compliance with the EMPr. To this end, the Developer will have the following responsibilities:

- The Developer will appoint Principal Contractor/s for each logical project phase in writing to assume the role of Principal Contractor/s as intended by the Construction Regulations and as determined by the Bills of Quantities;
- The Developer or its appointed Agent shall discuss and negotiate with the Principal Contractor/s the contents of the Health and Safety Plan of both the Principal Contractor/s and Sub-Contractor/s for approval;
- The Developer or its appointed Agent will take reasonable steps to ensure that the Health and Safety Plan of both the Principal Contractor/s and Sub-Contractor/s is implemented and maintained. The steps taken will include periodic audits at intervals of at least once every month;
- The Developer or its appointed Agent will prevent the Principal Contractor/s and/or the Sub-Contractor/s from commencing or continuing with construction work should the Principal Contractor/s and/or the Sub-Contractor/s at any stage in the execution of the works be found to:
 - have failed to comply with any of the administrative measures required by the Construction Regulations in preparation for the construction project or any physical preparations necessary;
 - o have failed to implement or maintain their Health and Safety Plan;
 - have executed construction work, which is not in accordance with their Health and Safety Plan.
- Act in any way which may pose a threat to the Health and Safety of any person(s) present on the site of the works or in its vicinity, irrespective of him/them being employed or legitimately on the site of the works or in its vicinity; and
- The Developer or its appointed Agent will ensure compliance of all contractors and subcontractors with the conditions set in the approved EMPr and EA.
- The Developer needs to give 14 (fourteen) days written notice to inform the DFFE that the activity will commence. The notification must include a date when the activity will commence as well as the reference number.

2.3.3 Principal Contractor/s

The Principal Contractor/s appointed for the construction of the different phases of Utopia Solar PV 1 Facility will be responsible for the following:

- Ensure that he/she is fully conversant with the requirements of the specifications of this EMPr and all relevant Health and Safety legislation. This EMPr is not intended to supersede the Occupational Health and Safety Act (Act 85 of 1993) (the Act) nor the Construction Regulations or any part of either. Those sections of the Act and the Construction Regulations which apply to the scope of work to be performed by the Principal Contractor/s in terms of this contract (entirely or in part) will continue to be legally required of the Principal Contractor/s to comply with. The Principal Contractor/s will in no manner or means be absolved from the responsibility to comply with all applicable sections of the Act, the Construction Regulations or any Regulations proclaimed under the Act or which may perceivable be applicable to this contract;
- Provide and demonstrate to the Developer a suitable and sufficiently documented Health and Safety Plan based on this EMPr, the Act and the Construction Regulations, which shall be applied from the date of commencement of and for the duration of execution of the works. This plan shall, as appendices, include the Health and Safety Plans of all sub-contractors for which he/she has to take responsibility in terms of this contract;
- Provide proof of his/her registration and good standing with the Compensation Fund or with a licensed compensation insurer prior to commencement with the works;
- In submitting his/her tender, the Principal Contractor/s will demonstrate that he/she has made provision for the cost of compliance with the specified occupational health and safety requirements, the Act and Construction Regulations (Note: This shall have to be contained in the conditions of tender upon which a renderer's offer is based);
- Consistently demonstrate his/her competence and the adequacy of his/her resources to perform the duties imposed on the Principal Contractor/s in terms of this Specification, the Act and the Construction Regulations;
- Ensure that a copy of his/her Health and Safety Plan is available on site and is presented upon request to the Client, an Inspector, Employee or Sub-contractors;
- Ensure that a Health and Safety file, which shall include all documentation required in terms
 of the provisions of this EMPr, the Act and the Construction Regulations, is opened and kept
 on site and made available to the Client or Inspector upon request. Upon completion of the
 works, the Principal Contractor/s shall hand over a consolidated Health and Safety file to the
 Developer;
- Throughout execution of the contract, the Principal Contractor/s will ensure that all conditions imposed on his sub-contractors in terms of the Act and the Construction Regulations are complied with as if they were the Principal Contractor/s;

- From time to time the Principal Contractors shall evaluate the relevance of the Health and Safety Plan and revise the same as required, following which a revised plan shall be submitted to the Developer and/or his/her Agent for approval;
- In terms of Construction Regulation 5(7), keep a Health and Safety file on site at all times that must include all documentation required in terms of the Act and Regulations and must also include a list of all Contractors and sub-contractors on site that are accountable to the Principal Contractor/s and the agreements between the parties and details of work being done;
- Comply with the EMPr and EA commitments and any other legislative requirements as applicable to their workings;
- Adhere to any instructions issued by the Moqhaka Local Municipality's Environmental Manager and/or the Developer and/or his/her Agent and/or the ECO / SHE Representative;
- Submit an environmental report on any environmental incidents that have occurred within 48 hours of the incident occurring; and
- Arrange that all employees and those of the sub-contractors receive appropriate training prior to the commencement of construction, taking cognisance of this EMPr and EA.

These functions will be performed by the Construction Supervisor of each Principal Contractor/s.

2.3.4 Construction Supervisor / Manager

The Construction Supervisor will be responsible for:

- Ensuring compliance with the EMPr and EA commitments and any other legislative requirements as applicable to their workings;
- Adhering to any instructions issued by the Moqhaka Local Municipality's Environmental Manager and/or the Developer and/or his/her Agent and/or the ECO / SHE Representative; and
- Ensuring that all employees receive adequate training in the requirements of the conditions as set out in the EA and EMPr.

2.3.5 Operational Supervisor / Manager

The Operation Supervisor will be responsible for the following, during the Operational Phase:

- Ensuring compliance with the EMPr and EA commitments and any other legislative requirements as applicable to their workings;
- Adhering to any instructions issued by the Moqhaka Local Municipality's Environmental Manager and/or the Developer and/or his/her Agent and/or the ECO / SHE Representative; and
- Ensuring that all employees receive adequate training in the requirements of the conditions as set out in the EA and EMPr

2.3.6 Sub-contractors

Sub-contractors are responsible for:

- Ensuring compliance of their workforce with the requirements of the conditions as set out in the EA and EMPr, and any other legislative requirements as applicable to their workings; and
- Reporting any health, safety and environmental incidents to the construction supervisor within 24 hours of the incident.

2.3.7 SHE Representative

The SHE Representative will be responsible for:

- Reporting to the Developer and/or it's Agent;
- Familiarising him / herself with the project and EMPr, and ensuring compliance with the relevant legislation applicable to the project and Moqhaka Local Municipality's Health, Safety and Environment Policy as well as the Health and Safety Specifications and procedures;
- Authorising the removal of personnel and / or equipment should they contravene the requirements of any applicable Health and Safety legislation and policies;
- Advising the Developer on environmental issues and recommendations for the proposed development;
- Arranging for liaison with interested and affected parties (I&APs) on environmental issues of concern, should the need arise;
- Ensuring that all environmental and health and safety conditions are undertaken by all staff and contractors on site; and
- Ensuring that corrective actions are followed up and closed out in accordance with the conditions set out in the EMPr.

2.3.8 ECO

An independent ECO is to be appointed prior to the commencement of any authorized activities. Once appointed, the name of the ECO must be submitted to the Director: Compliance Monitoring at the DFFE. This is the responsibility of the developer/owner. The ECO will be responsible for the following:

- Reporting directly to the Developer and/or its Agent;
- Familiarising him / herself with the project and EMPr, and ensuring compliance with the relevant legislation applicable to the project as well as the Health and Safety Specifications and procedures;
- Communicating the contents and conditions of the EMPr and EA to the Principal Contractor/s and sub-contractor's employees. Training will be required to ensure all staff members are aware of the requirements of the EMPr;

- Monitoring the implementation of the conditions of the EMPr and EA throughout the project by means of site inspections and meetings;
- Recommending amendments to the EMPr;
- Undertaking regular monthly site inspections to assess compliance with the conditions of the EMPr and EA and take appropriate action to rectify non–conformances;
- Liaising with environmental statutory bodies, including but not limited to Moqhaka Local Municipality's Environmental Manager, and the DFFE, where deemed necessary;
- Compiling monthly progress reports during the construction phase for submission to the Developer and/or his Agent and competent authority (DEFF);
- Advising the Developer on environmental issues and recommendations for the proposed development;
- Arranging for liaison with I&APs on environmental issues of concern, should the need arise;
- Recording all environmental concerns raised by I&APs;
- Ensuring that all environmental and health and safety conditions are undertaken by all staff and contractors on site; and
- Ensuring that corrective actions are promptly followed up and closed out.

2.3.9 Community Liaison Officer (CLO)

The "CLO" refers to an independent Community Liaison Officer who is a member of a local community. The role of the CLO will include:

- Facilitation of community relations for the duration of the construction phase.
- Providing recommendations for, and facilitation the notification or information dissemination methods for issues such as any planned service disruptions or nuisance disturbances.
- Liaise with the complainants to address any issues.

2.3.10 Environmental Liaison Officer (ELO)

The 'ELO' refers to the nominated staff member of the Contractor who will fulfil the role of the Contractor's environmental representative to monitor, review and verify compliance with the EMPr. The ELO shall liaise closely with the Contract Manager and the ECO and shall ensure that the works on site are conducted in an environmentally responsible manner and in compliance with the requirements of the EMPr. The role of the ELO will include:

- Liaison between the Contractor and ECO on matters relating to the environmental considerations on site.
- Assisting with the compilation of environmental components of Method Statements on behalf of the Contractor.

- Undertaking daily environmental compliance inspections of the various work areas.
- Providing a regular and routine account on environmental matters for the ECO, including any environmental incidents, events or accidents, and reporting on any entries in the Environmental Incident Report File or Complaints Register. This account may take the form of a written report or checklist or similar, or meeting with the ECO.
- Ensuring that any environmental monitoring requirements are being fulfilled and including results in the weekly submissions.
- Responding to and reporting on environmental accidents, incidents, and events immediately, and overseeing all works requiring remediation are undertaken in accordance with the ECO or Contract Manager's instructions.

2.4 LIFECYCLE OF THE SOLAR ENERGY FACILITY

The EMPr has recommended mitigation and management measures to avoid or minimise negative impacts and optimise the benefits arising from the positive impacts during the life-cycle of the development.

2.4.1 Pre-construction

The primary task of the pre-construction phase will include surveying, pegging and search and rescue of plants and animals.

2.4.2 Construction

The primary focus on project management for the construction phase will include:

- Transportation of equipment and machinery to the site location;
- Setting up a construction camp and laydown areas;
- Development of temporary materials and waste storage and control measures;
- Stripping of surface vegetation and removal of vegetation, building rubble and domestic waste from site to the Moqhaka Local Municipality's Landfill Site;
- Stripping and stockpiling of topsoil and sub soil from the site for later use for rehabilitation and landscaping; and
- Site rehabilitation following the construction phase, of areas that have been disturbed and are not part of the on-going operational phase of the proposed project.

2.4.3 Operation

The operational phase of the residential development will involve the following:

• Maintenance and washing of PV panels;

- Maintenance and monitoring of battery management system;
- Maintenance of the stormwater management system;
- Solid waste removal.

2.4.4 Rehabilitation

Rehabilitation activities associated with Utopia Solar PV 1 PV Facility are related to the rehabilitation of disturbed areas outside of the infrastructure footprint, such as the construction camp and laydown area. The topsoil stripped during the construction phase of the project must be used to rehabilitate these disturbed areas. The topsoil can also be used for landscaping purposes.

The rehabilitation measures are to be undertaken in such a way that it ensures the rehabilitation of disturbed areas following the execution of the works, such that residual environmental impacts are remediated or curtailed.

2.4.5 Decommissioning

The PV facility will be operational for between 20 - 30 years from where the technology of the panels will be upgraded, or the site will be decommissioned.

2.5 CHECKING AND CORRECTIVE ACTION

Checking and implementing corrective action forms an important component of the EMPr management cycle. These ensure that:

- The required EMPr and EA conditions are being implemented on the site;
- The desired outcomes are being achieved and potential impact managed;
- On-going weekly inspections of operational controls and general state of operation; and
- Internal monthly audits to assess the compliance to the EMPr and EA or to focus on a particular performance issue; and
- Quarterly external audits by an independent professional for the duration of the construction phase.

Many potential impacts are difficult to monitor quantitatively, such as soil erosion and waste management. However, an on-going, but pragmatic, inspection regime must be developed that allows for potential environmental transgressions to be identified proactively so that mitigation can be quickly and effectively implemented.

There are several mechanisms for implementing corrective action both during the construction and operational phases. The main instruments used to address non compliances are the following:

• Verbal instructions – Minor transgressions from an established procedure;

- Written instructions Normally following an audit; and
- Contract Notice Following a breach in contract.

These instruments must be included in the contracts between the Developer and the Principal Contractors as a means of deterring personnel from contravening the conditions of the EA and the EMPr.

2.6 SITE DOCUMENTATION AND REPORTING

All non-conformances will be recorded and reported to the Developer and/or its Agent. These non-conformances will be rated according to a weighing methodology to be developed that will be used to determine the significance of each incident. Considering the transient nature of construction, continual daily visual inspections will be conducted by the SHE representative. The following documentation will be required on site:

- Complaints register;
- Environmental Incident Register;
- Disposal certificates of waste and wastewater generated as a result of the proposed development;
- Monthly internal audit reports;
- Quarterly external audit reports;
- Method statements with potential environmental impacts included;
- Non-conformance reports;
- Written corrective action instructions;
- EA; and
- EMPr and associated amendments.

The findings of all inspections and internal audits will be structured into instructive reporting providing information to all members of the Project Management Team. Corrective actions must be clearly defined where required. Within the reporting function a structured review component must be enforced. This review function will assist in prescribing necessary corrective actions.

Within the reporting structure it will be necessary to incorporate a review function that continually assesses the reporting and prescribes any necessary corrective action. The purpose of the review function is for the Developer to review the environmental management performance during all phases, and to propose measures to improve performance focusing on continual improvement.

2.7 MONITORING

All programmes and plans forming part of this document will be subject to monitoring. The monitoring of the compliance with the conditions of the EA and the EMPr will be done on a

monthly basis during construction by the ECO / SHE representative and annually during the operational phase by Utopia Solar PV 1 (PTY) LTD. Monitoring will have two elements namely:

- Routine monitoring against set standards or performance criteria; and
- Annual review or evaluation. This will focus on the assessment of the effectiveness of the plan or programme.

During the construction phase, the Project Management Team will be responsible for monitoring and inspecting contractors' written records to illustrate compliance with the EMPr. This falls under the inspection role of the SHE Representative / ECO. This compliance monitoring is to verify that the responsible parties are adhering to the procedures, management conditions, and specifications contained in this EMPr.

2.7.1 Programme Monitoring

The SHE Representative / ECO will monitor their programme implementation for the proposed development on a monthly basis during the construction phase. This will include, but not be limited to, the monitoring of:

- Occurrence of alien vegetation as well as any possible (albeit unlikely) sensitive species;
- Water usage on a monthly basis;
- Waste Management Programmes used to manage the generation and disposal of waste on site; and
- Rehabilitation of the construction sites, post construction and continually during operation.

2.8 MANAGEMENT REVIEW

The Developer will review the EMPr at annual intervals during the operational phase. The purpose of the management review is to ensure that the conditions of the EMPr are still relevant, and to propose measures for improving the performance in the spirit of continuous improvement.

2.9 MITIGATION AND MANAGEMENT MEASURES

The mitigation and management measures identified to address the anticipated and potential impacts identified during the Environmental Impact Assessment process is presented in Table 2-3 to Table 2-7.

POTENTIAL ENVIRONMENTAL IMPACT DURING PLANNING AND DESIGN (NATURE OF THE IMPACT)	RECOMMENDED MITIGATION MEASURES		
	Management and mitigation measures	Timeframe	Responsibility
	General Management Measures		
Contractors and sub-contractors may not have sufficient knowledge and	 Compliance with the requirements of the EMPr will form part of the construction contract. 	Upon appointment of Principal Contractors	Developer and/or appointed Agent
understanding of the potential impacts of construction or the requirements of the EMPr, leading to impacts identified under each aspect.	1. A construction plan and method statement must be submitted by the Principal Contractor and approved by the Developer and/or his appointed Agent prior to the start of activities on site. It should cover all aspects of site establishment, construction and site disestablishment and describe how the EMPr will be complied with.	Prior to commencement of site preparation and construction	Developer and/or appointed Agent
	1. Emergency action plans must be devised and approved by the Developer and/or his appointed Agent to deal with any risks identified, such as unplanned disruption of services.	Prior to commencement of site preparation and construction	Developer and/or appointed Agent
Impacts on the environment as a result of inappropriate design and planning.	 Carry out a Hazardous Operating Procedures (HAZOP) assessment of the design to ensure that all practical measures to minimise the impact of operations on the environment have been included and to identify what emergency plans need to be developed. Reduce the construction phase through careful logistical planning. Areas of high sensitivity must be avoided as per the associated development layout plan. 	Prior to commencement of site preparation and construction	Developer and/or appointed Agent
Site demarcation and compliance	 Before construction begins, all areas to be developed must be clearly demarcated with fencing or orange construction barriers where applicable. All Construction Camps are to be fenced off in such a manner that unlawful entry is prevented, and access is controlled. Signage shall be erected at all access points in compliance with all applicable occupational health and safety requirements. All access points to the Construction Camp should be controlled by a guard or otherwise monitored, to prevent unlawful access. The Contractor and ECO must ensure compliance with conditions 	Prior to commencement of site preparation and construction	Developer and/or appointed Agent

Table 2-3: Proposed Mitigation Measures during the Planning and Design Phase

POTENTIAL ENVIRONMENTAL IMPACT	RECOMMENDED MITIGATION MEASURES		
DURING PLANNING AND DESIGN	Management and mitigation measures	Timeframe	Responsibility
(NATURE OF THE IMPACT)	described in the EA.		
	 Records of compliance/non-compliance with the conditions of the 		
	authorisation must be kept and be available on request.		
	 Records of all environmental incidents must be maintained, and a copy of 		
	these records be made available to the department on request		
	throughout the project execution.		
	 In terms of on-site associated infrastructure and buildings, clear planning 		
	must be implemented to minimise vegetation clearing. Consolidating		
	infrastructure as much as possible and making use of areas that are		
	already disturbed, where possible, is preferred.		
	7. All development activities should be restricted to specific recommended		
	areas. The Environment Control Officer (ECO) should control these areas.		
	 Storage of equipment, fuel and other materials should be limited to demarcated areas. 		
	9. Layouts should be adapted to fit natural patterns rather than imposing		
	rigid geometries.		
	10. The entire development footprint should be clearly demarcated prior to		
	initial site clearance and prevent construction personnel from leaving the		
	demarcated area. This would only be applicable to the construction phase		
	of the proposed development.		
	11. As much of the natural habitat as possible should be preserved during		
	construction and operation to lessen the operational impacts and to reduce the irreversibility of impacts.		
	12. Construction activities must remain within defined construction areas. No		
	construction / disturbance will occur outside these areas.		
	13. The ECO should advise the construction team in all relevant matters to		
	ensure minimum destruction and damage to the environment. The ECO		
	should enforce any measures that he/she deem necessary.		
	14. Regular environmental training should be provided to construction		
	workers to ensure the protection of the habitat, fauna and flora and their constituity to concentration		
	sensitivity to conservation.		

POTENTIAL ENVIRONMENTAL IMPACT	RECOMMENDED MITIGATION MEASURES		
DURING PLANNING AND DESIGN (NATURE OF THE IMPACT)	Management and mitigation measures	Timeframe	Responsibility
	 A stormwater management plan must be developed with the aid of an engineer to ensure that water runoff is diverted off the site without pooling and stagnation or erosion. All internal roads considered should conform to the geometric and pavement design parameters as indicated on the design standard certificate. Adequate traffic accommodation signage must be erected and maintained on either side of the access road, throughout the construction phase of the Utopia Solar PV 1 Facility. In addition, traffic accommodation signage should also be erected at affected major intersections on the transportation routes. An alien invasive management plan must be incorporated into the EMPr. The ECO must create a list with accompanying photographs of possible 		
	alien invasive species that could occur on site prior to construction. This photo guide must be used to determine if any alien invasive species are present.		
Establishment of a Construction Camp	 Site establishment shall take place in an orderly manner and all required amenities shall be installed at camp sites before the main workforce move onto site. All construction equipment must be stored within this construction camp. All associated oil changes etc (no servicing) must take place within this camp on a sealed surface such as a concrete slab. An area for the storage of hazardous materials must be established that conforms to the relevant safety requirements and that provides for spillage prevention and containment. All Construction Camps shall be provided with portable fire extinguishing equipment, in accordance with all relevant legislation and must be readily accessible. The Contractor must provide sufficient ablution facilities, in the form of portable/VIP toilets, at the Construction Camps, and must conform to all relevant health and safety standards and codes. No pit latrines, French 	Prior to commencement of site preparation and construction	Developer and/or appointed Agent

POTENTIAL ENVIRONMENTAL IMPACT	RECOMMENDED MITIGATION MEASURES		
DURING PLANNING AND DESIGN (NATURE OF THE IMPACT)	Management and mitigation measures	Timeframe	Responsibility
	 drain systems or soak away systems shall be allowed, and toilets may not be situated within 50 meters of any surface water body or 1:100 year flood line. A sufficient number of toilets must be provided to accommodate the number of personnel working in the area. 7. The Contractor must inform all site staff to make use of supplied ablution facilities and under no circumstances shall indiscriminate sanitary activities be allowed. 8. No open veld fires will be allowed for cooking or heating unless in designated areas and under supervision. LP Gas may be used, provided that all required safety measures are in place. The Contractor must take specific measures to prevent the spread of veld fires, caused by activities at the campsites. These measures may include appropriate instruction of employees about fire risks and the construction of firebreaks around the site perimeter. 		
Appointment of labour	 Site perimeter. Where reasonable and practical the Developer and/or appointed Agent should appoint local contractors and implement a 'locals first' policy, especially for semi and low-skilled job categories. Where feasible, efforts should be made to employ local contactors that are compliant with Broad Based Black Economic Empowerment (BBBEE) criteria. Before the construction phase commences Utopia Solar PV 1 (PTY) LTD should meet with representatives from the Moqhaka Local Municipality to establish the existence of a skills database for the area. If such as database exists, it should be made available to the contractors appointed for the construction phase. The local authorities, community representatives, and organisations on the interested and affected party database must be informed of the final decision regarding the project and the potential job opportunities for locals and the employment procedures that Utopia Solar PV 1 (PTY) LTD intends following for the construction phase of the project. The recruitment selection process should seek to promote gender 	Prior to commencement of site preparation and construction	Developer and/or appointed Agent

POTENTIAL ENVIRONMENTAL IMPACT	RECOMMENDED MITIGATION MEASU	RES	
DURING PLANNING AND DESIGN (NATURE OF THE IMPACT)	Management and mitigation measures	Timeframe	Responsibility
	equality and the employment of women wherever possible.		
Training of site staff	1. Ensure that all staff have the appropriate level of environmental	Prior to	Developer and/or
	awareness and competence to ensure continued environmental due	commencement of	appointed Agent
	diligence and on-going minimization of environmental harm, by:	site preparation and	
	2. Environmental awareness training for construction staff, concerning the	construction	
	prevention of accidental spillage of hazardous chemicals and oil; pollution		
	of water resources (both surface and groundwater), air pollution and		
	litter control and identification of archaeological artifacts.		
	3. Where feasible training and skills development programmes for local		
	workers should be initiated prior to the initiation of the construction		
	phase.		
	4. Project manager shall ensure that the training and capabilities of the		
	Contractor's site staff are adequate to carry out the designated tasks.		
	5. Staff operating equipment (such as loaders, etc.) shall be adequately		
	trained and sensitised to any potential hazards associated with their		
	tasks.		
	6. No operator shall be permitted to operate critical items of mechanical		
	equipment without having been trained by the Contractor and certified		
	competent by the Project Manager.		
	7. Staff should be educated as to the need to refrain from indiscriminate		
	waste disposal and/or pollution of local soil and water resources and		
	receive the necessary safety training.		
	8. Staff must be trained in the hazards and required precautionary measures		
	for dealing with hazardous substances.		
	9. Spillage packs must be available at construction areas.		
	10. Discussions are required on sensitive environmental receptors within the		
	project area to inform contractors and site staff of the presence of		
	sensitive flora and fauna species, their identification, conservation status		
	and importance, biology, habitat requirements and management		
	requirements in line with the Environmental Authorisation and within the		
	EMPr.		

POTENTIAL ENVIRONMENTAL IMPACT	RECOMMENDED MITIGATION MEASURES		
DURING PLANNING AND DESIGN (NATURE OF THE IMPACT)	Management and mitigation measures	Timeframe	Responsibility
	 Contractors and employees must all undergo the induction and must be made aware of the sensitive areas to be avoided. 		
Training of Site Staff – Site Specific	12. Avifaunal specialist to undertake 1 hour training session with ECO and cEO/dEO on site prior to construction activities, and with O&M team prior to operational commencement.	Avifaunal contractor: Once-off prior to commencement of construction ECO/cEO/dEO: During construction operation/ decommissioning phases Reporting by ECO: Monthly	Avifaunal contractor, while on site (once-off, at commencement of construction phase) ECO/ cEO/dEO, should Avifaunal contractor not be on site
Public consultation	 A meeting must be held with the affected landowner(s). Provide a mechanism through which information could be exchanged between the project proponent and stakeholders. Compile and implement a grievance mechanism procedure for the public. This procedure will include details of the contact person who will be receiving issues raised by I&APs, and the process that will be followed to address issues. Identify relevant stakeholders and engage them at applicable stages of the development. Surrounding communities must be kept informed, through the identified and agreed consultation channels, of the commencement of construction. Solicit views and concerns from the public and allow them to suggest mitigations and enhancement measures. Determine stakeholder satisfaction levels. The Moqhaka Local Municipality, in conjunction with the local business 	Pre-construction and construction	Principal Contractor

POTENTIAL ENVIRONMENTAL IMPACT DURING PLANNING AND DESIGN (NATURE OF THE IMPACT)	RECOMMENDED MITIGATION MEASURES			
	Management and mitigation measures	Timeframe	Responsibility	
	sector and representatives from the local hospitality industry, should identify strategies aimed at maximising the potential benefits associated with the project.			
	9. Utopia Solar PV 1 (PTY) LTD should consider the option of establishing a monitoring forum that includes local farmers and develop a Code of Conduct for construction workers. This committee should be established prior to commencement of the construction phase. The Code of Conduct should be signed by the proponent and the contractors before the contractors move onto site.			
Site clearing	 Site clearing must take place in a phased, environmentally acceptable manner, as and when required. 	Site preparation prior to construction	Principal Contractor	
	2. Areas which are not to be constructed on within two months must not be cleared to reduce erosion risks.			
	 The area to be cleared must be clearly demarcated and this footprint strictly maintained to limit vegetation clearing. 			
	 Soil that is removed from the site must be removed to an approved spoil site or a licensed landfill site. 			
	The necessary silt fences and erosion control measures must be implemented in areas where these risks are more prevalent.			
	 Clearing of vegetation should be scheduled for the drier winter months, where possible, and limited to areas immediately needed for construction. 			
	 The removal of indigenous plants should be kept to a minimum necessary. 			
	 Alien Invasive Species currently noted on site (if any) must be removed and disposed of. 			
	 A permit must be obtained, for the removal / transplantation of any protected plant species. If not, the specimens should not be harmed in any way. 			
Erosion	1. Design an effective system of stormwater run-off control, where it is required - that is at any points where run-off water might accumulate.	Once-off, during the design of the facility	Developer and/or appointed Agent	

POTENTIAL ENVIRONMENTAL IMPACT	RECOMMENDED MITIGATION MEASURES		
DURING PLANNING AND DESIGN (NATURE OF THE IMPACT)	Management and mitigation measures	Timeframe	Responsibility
	The system must effectively collect and safely disseminate any run-off water from all accumulation points, and it must prevent any potential down slope erosion.		
Establishment of a Social and Environmental Management System	 Performance Standard One underscores the importance of managing social and environmental performance throughout the life of a project. An effective social and environmental management system is a dynamic, continuous process initiated by management and involving communication between the client, its workers and the local communities directly affected by the project. The client must develop a Social and Environmental Management System, appropriate to the nature and scale of the project and commensurate to the level of social and environmental risks and impacts. 	Prior to construction	Principal Contractor
All relevant authorisations / permits should be obtained	 Removal / transplantation of protected plant species (if applicable) Environmental Authorisation DWS-Authorisation (if applicable) Any other applicable permits / authorisations (if applicable) 	Prior to construction	Developer and/or appointed Agent
Avifauna – Site Specific	 Demarcate disturbance footprint with construction tape or other appropriate effective means. Keep vegetation clearing within the development footprint to the minimum practically possible to minimise habitat loss. Indigenous vegetation which does not interfere with the development must be left undisturbed. Areas outside of disturbance footprint should be undisturbed. 	Before commencement and monthly throughout construction phase	Developer's Project Manager (DPM) / Developer Site Supervisor (DSS) / Developer Environmental Officer (dEO) / Contractor / Contractor's Environmental Officer (cEO)
Breeding sites of any avian species as identified by an avifaunal specialist within the disturbance footprint must be kept intact and disturbance to	 Avifaunal specialist to undertake an avifaunal walkthrough of the development footprint and a 3 km radius to identify any bird breeding sites. Identified breeding sites must be clearly indicated on a map of the site 	Pre-construction, construction and decommissioning phase	cEO/dEO ECO Avifaunal specialist

POTENTIAL ENVIRONMENTAL IMPACT	RECOMMENDED MITIGATION MEASU	IRES	
DURING PLANNING AND DESIGN (NATURE OF THE IMPACT)	Management and mitigation measures	Timeframe	Responsibility
breeding birds must be avoided – Site	and all staff must be made aware of these areas.		
Specific	3. Any additional mitigation measures recommended by the avifaunal		
	specialist are implemented.		
	4. Breeding sites of SCC must be left intact and undisturbed.		
	5. Should SCC be found breeding within the site boundary, the disturbance		
	footprint and a 3 km radius, prior to or during construction or		
	decommissioning all works within 1 km of the breeding site must be		
	halted, the area must be demarcated as a No Go area and an avifaunal		
	specialist must be contacted for further instruction within 7 days.		
	6. Any resulting recommendation by the avifaunal specialist to protect the		
	breeding SCC must be implemented.		
	7. Breeding sites of SCC are to be clearly demarcated with construction tape		
	as per the instruction of the avifaunal specialist		
Avifaunal specialist to train ECO,	1. Avifaunal specialist to undertake 1 hour training session with ECO and	Once-off within 4	dEO/cEO Avifaunal
cEO/dEO and Operations &	cEO/dEO on site prior to construction activities, and with O&M team prior	weeks prior to	specialist
Maintenance (O&M team) in the	to operational commencement.	commencement of	
identification of SCC potentially	2. Avifaunal specialist to undertake an avifaunal walkthrough of the	Construction phase	
occurring on site – Site Specific	development footprint and a 3 km radius to identify any bird breeding		
	sites. Identified breeding sites must be clearly indicated on a map of the	Once-off within 4	
	site and all staff must be made aware of these areas.	weeks prior to	
	8. Any additional mitigation measures recommended by the avifaunal	commencement of	
	specialist are implemented.	Decommissioning	
		Phase	
		Monthly during	
		Construction Phase	
Minimal risk of avian mortalities – Site	1. Minimise outdoor lighting needed to operate the facility to the maximum	Design / pre-	Developer's
Specific	extent practicable.	construction,	Project Manager
	2. Minimise perching opportunities within the facility by installing anti-	construction,	Avifaunal
	perching devices, netting or other deterrents wherever possible	operation and	Specialist
	3. All electrical infrastructure is to be of bird-friendly insulated design in line	decommissioning	

POTENTIAL ENVIRONMENTAL IMPACT	RECOMMENDED MITIGATION MEASURES		
DURING PLANNING AND DESIGN (NATURE OF THE IMPACT)	Management and mitigation measures	Timeframe	Responsibility
	with the latest Eskom Technical Standards.	phases	
	4. Bury all low and medium voltage power lines.		
	5. All fencing must be of a single fence design to avoid avian species getting		
	trapped between double-fencing.		
	6. All water reservoirs and open water must be covered with netting or		
	mesh to avoid birds drowning.		
	7. No chemicals detrimental to the health of animal species are to be used		
	for the cleaning of the PV panels		

POTENTIAL ENVIRONMENTAL **RECOMMENDED MITIGATION MEASURES** IMPACT DURING CONSTRUCTION Management and mitigation measures Timeframe Responsibility (NATURE OF THE IMPACT) **Construction Camp** Site of the construction camp 1. The size of the construction camp should be minimised. Construction phase Principal Contractor, 2. Adequate parking must be provided for site staff and visitors. The Environmental Contractor must attend to drainage of the camp site to avoid standing Liaison Officer and water and/or sheet erosion. Environmental 3. Secure the site, working areas and excavations in an appropriate manner. **Control Officer** 4. Restrict construction activities to daylight hours in order to negate or reduce the visual impacts of lighting. 5. Suitable control measures over the Contractor's yard, plant and material storage to mitigate any visual impact of the construction activity must be implemented. Storage of materials (including 1. Choice of location for storage areas must consider prevailing winds, Construction phase Principal hazardous materials) Contractor, distances to water bodies, general onsite topography and water erosion Environmental potential of the soil. Impervious surfaces must be provided where Liaison Officer and necessary. Environmental 2. Storage areas must be designated, demarcated and fenced if necessary. Control Officer 3. Storage areas should be secure to minimise the risk of crime. They should also be safe from access by unauthorised persons i.e., children/animals etc. 4. Fire prevention facilities must be present at all storage facilities. 5. Proper storage facilities for the storage of oils, paints, grease, fuels, chemicals and any hazardous materials to be used must be provided to prevent the migration of spillage into the ground and groundwater regime around the temporary storage area(s). These pollution prevention measures for storage should include a bund wall high enough to contain at least 110% of any stored volume, and this should be situated away from drainage lines in a site with the approval of the Project Manager. The bund wall must be high enough to contain 110% of the total volume of the stored hazardous material with an additional allocation for potential

Table 2-4: Proposed Mitigation Measures during the Construction Phase

POTENTIAL ENVIRONMENTAL	RECOMMENDED MITIGATION MEASUR	RES	
IMPACT DURING CONSTRUCTION (NATURE OF THE IMPACT)	Management and mitigation measures	Timeframe	Responsibility
	stormwater events.		
	 All fuel storage areas must be roofed to avoid creation of dirty stormwater. 		
	7. These storage facilities (including any tanks) must be on an impermeable		
	surface that is protected from the ingress of stormwater from surrounding		
	areas in order to ensure that accidental spillage does not pollute local soil		
	or water resources.		
	8. Material Safety Data Sheets (MSDSs) shall be readily available on site for		
	all chemicals and hazardous substances to be used on site. Where possible		
	the available, MSDSs should additionally include information on ecological		
	impacts and measures to minimise negative environmental impacts during		
	accidental releases or escapes.		
	9. Storage areas containing hazardous substances/materials must be clearly		
	signposted.		
	10. Staff dealing with these materials/substances must be aware of their		
	potential impacts and follow the appropriate safety measures.		
	11. An approved waste disposal contractor must be employed to remove,		
	transport and recycle waste oil, if practical. The Contractor must ensure		
	that its staff is made aware of the health risks associated with any		
	hazardous substances used and has been provided with the appropriate		
	protective clothing/equipment in case of spillages or accidents and have		
	received the necessary training.		
	12. All excess cement and concrete mixes are to be contained on the		
	construction site prior to disposal off site.		
	13. All major spills as specified in the contractor emergency response		
	procedure of any materials, chemicals, fuels or other potentially		
	hazardous or pollutant substances must be cleaned immediately, and the		
	cause of the spill investigated. Preventative measures must be identified		
	and submitted to the Principal Contractor and ECO for information.		
	Emergency response procedures to be followed and implemented.		

POTENTIAL ENVIRONMENTAL	RECOMMENDED MITIGATION MEASU	RES	
IMPACT DURING CONSTRUCTION (NATURE OF THE IMPACT)	Management and mitigation measures	Timeframe	Responsibility
	14. Emergency and spillage plans need to be developed and submitted to the		
	relevant authorities for approval.		
Drainage of the construction camp	1. Surface drainage measures must be established in the Construction Camps	Construction phase	Principal
	so as to prevent:		Contractor,
	 Ponding of water; 		Environmental
	 Erosion as a result of accelerated runoff; and, 		Liaison Officer and Environmental
	Uncontrolled discharge of polluted runoff.		Control Officer
	Construction Traffic and Access		
Construction traffic	1. Construction routes and required access roads must be clearly defined	Construction phase	Principal Contractor
	and carefully planned to limit any intrusion on the neighbouring property		and Environmental
	owners and road users and to limit any accident risks.		Liaison Officer
	2. Provision of adequate and strategically placed traffic warning signs and		
	control measures along access road (S322 secondary road and various		
	gravel farm roads) to warn road users of the construction activities taking		
	place for the duration of the construction phase. Warning signs must be		
	always visible, especially at night.		
	3. Delivery of equipment must be undertaken with the minimum number of		
	trips to reduce the carbon footprint of these activities.		
	4. Avoid heavy vehicle activity during "peak" hours (when children are taken		
	to school, or people are driving to work).		
	5. Access of all construction and material delivery vehicles should be strictly		
	controlled, especially during wet weather to avoid compaction and		
	damage to the topsoil structure.		
	6. Damping down of the un-surfaced roads must be implemented to reduce		
	dust and nuisance.		
	7. Vehicles and equipment shall be serviced regularly to avoid the		
	contamination of soil from oil and hydraulic fluid leaks etc.		
	8. Servicing must be done in dedicated service areas on site or else off site if		
	no such area exists.		
	9. Oil changes must take place on a concrete platform and over a drip tray to		

POTENTIAL ENVIRONMENTAL	RECOMMENDED MITIGATION MEASURES			
IMPACT DURING CONSTRUCTION (NATURE OF THE IMPACT)	Management and mitigation measures	Timeframe	Responsibility	
	avoid pollution.			
	10. Soils compacted by construction shall be deep ripped to loosen			
	compacted layers and re-graded to even running levels.			
	11. All vehicles must be roadworthy, and drivers must be qualified and made			
	aware of the potential road safety issues and need for strict speed limits.			
	12. Vehicles carrying material that can be wind-blown should be covered with a suitable material.			
	13. All drivers must be qualified, obey traffic rules, follow speed limits and be made aware of the potential road safety issues.			
	14. Implement penalties for reckless driving to enforce compliance to traffic rules.			
	15. All construction vehicles must be roadworthy, and drivers must have the			
	relevant licenses for the type of vehicles they are operating; and			
	16. All vehicle drivers need to strictly adhere to the rules of the road.			
	17. The developer and EPC Contractor must ensure that all fencing along			
	access roads is maintained in the present condition or repaired if			
	disturbed due to construction activities.			
	18. The developer and EPC Contractor must ensure that the roads utilised for			
	construction activities are either maintained in the present condition or			
	upgraded if disturbed due to construction activities.			
	19. The EPC Contractor must ensure that damage / wear and tear caused by			
	construction related traffic to the access roads is repaired before the			
	completion of the construction phase.			
	20. A method of communication must be implemented whereby procedures			
	to lodge complaints are set out for the local community to express any			
	complaints or grievances with the construction process.			
	21. Gravel roads used will need to be maintained in an appropriate condition.			
	Re-gravelling may be necessary as a maintenance measure (also relevant			
	to the operation phase).			
Access to the site	1. The main routes on the site must be clearly signposted and printed	Construction phase	Principal Contractor and Environmental	

POTENTIAL ENVIRONMENTAL	RECOMMENDED MITIGATION MEASUF	RES	
IMPACT DURING CONSTRUCTION (NATURE OF THE IMPACT)	Management and mitigation measures	Timeframe	Responsibility
	 delivery maps must be issued to all suppliers and sub-contractors. Planning of access routes to the site for construction purposes must be done in conjunction with the Contractor and the Landowner(s). All agreements reached should be documented and no verbal agreements should be made. The Contractor shall clearly mark all access roads. Roads not to be used shall be marked with a "NO ENTRY for construction vehicles" sign. Restrict the activities and movement of construction workers and vehicles to the immediate construction site and existing access roads. Adequate protective measures must be implemented to prevent unauthorised access to the working area and the internal access routes. The development (including the development footprint and contractor's equipment camp) must also be secured and fenced and clearly demarcated. Electrical fencing should be constructed in a manner which allows for the passage of small and medium sized mammals and small avifauna. Steel palisade fencing (20 cm gaps min) is a good option in this regard as it allows most medium-sized mammals to pass between the bars, but remains an effective obstacle for humans. Alternatively, the lowest strand or bottom of the fence should be elevated to 30cm above the ground which should be sufficient to allow smaller animals, reptiles and tortoises to pass through (tortoises retreat into their shells when electrocuted and eventually succumb from repeated shocks), but still remain effective as a security barrier. Stripping of vegetation for access roads should be restricted and existing roads should be used as far as possible. The movement of all vehicles within the site must be on designated roadways. 	Timeframe	Responsibility Liaison Officer
	roadways.8. Signage must be established at appropriate points warning of turning traffic and the construction site, identifying speed limits, travel restrictions		

POTENTIAL ENVIRONMENTAL	RECOMMENDED MITIGATION MEASURES			
IMPACT DURING CONSTRUCTION (NATURE OF THE IMPACT)	Management and mitigation measures	Timeframe	Responsibility	
	and other standard traffic control information. All signage must be in accordance with the prescribed standards and must be appropriately maintained for the duration of the construction period.			
Maintenance of the road	 Where necessary, suitable measures shall be taken to rehabilitate damaged areas. Contractors should ensure that access roads are maintained in good condition by attending to potholes, corrugations and stormwater damages as soon as these develop. If necessary, staff must be employed to clean surfaced roads adjacent to construction sites where materials have spilt. The contractor must ensure that damage caused by construction related traffic to the S322 secondary road and various gravel farm roads is repaired before the completion of the construction phase. The costs associated with the repair must be borne by the contractor. 	Construction phase	Principal Contractor and Environmental Liaison Officer	
General mitigation regarding construction traffic and access	 The Contractor shall meet safety requirements under all circumstances. All equipment transported shall be clearly labelled as to their potential hazards according to specifications. All the required safety labelling on the containers and trucks used shall be in place. The Contractor shall ensure that all the necessary precautions against damage to the environment and injury to persons are taken. Care for the safety and security of community members crossing access roads should receive priority at all times. No deviation from approved transportation routes must be allowed, unless roads are closed for whatever reason outside the control of the Contractor. All relevant permits for abnormal loads must be applied for from the relevant authority (pre-construction). Stagger component delivery to site. Reduce the construction Phase. 	Construction phase	Principal Contractor and Environmental Liaison Officer	

POTENTIAL ENVIRONMENTAL	RECOMMENDED MITIGATION MEASU	JRES	
IMPACT DURING CONSTRUCTION (NATURE OF THE IMPACT)	Management and mitigation measures	Timeframe	Responsibility
	 9. The use of mobile batch plants and quarries in close proximity to the site would decrease the impact on the surrounding road network. 10. Staff and general trips should occur outside of peak traffic periods as much as possible. 11. Undertake maintenance of haulage routes. 		
	 Design and maintenance of internal roads must be undertaken and appropriate. Provide more than one access points to the site to split construction vehicle trips. 		
Traffic – Site Specific	 The delivery of components to the site can be staggered and trips can be scheduled to occur outside of peak traffic periods. Dust suppression of gravel roads located within the site boundary, including the main access road to the site and the site access road, during the construction phase, if required. Regular maintenance of gravel roads located within the site boundary, including the access road to the site, by the Contractor during the construction phase and by the Owner/Facility Manager during the operation phase, if required. The use of mobile batch plants and quarries near the site would decrease the traffic impact on the surrounding road network, if available and feasible. Staff and general trips should occur outside of peak traffic periods as far as possible. The Contractor is to ensure that all drivers entering the site adhere to the traffic laws. Vehicular movements within the site boundary are the responsibility of the respective Contractor and the Contractor must ensure that all construction road traffic signs and road markings (where applicable) are in place. It should be noted that traffic violations on public roads are the responsibility of Law Enforcement, and the public should report all 	Construction and operational phase	Principal Contractor and Environmental Liaison Officer

POTENTIAL ENVIRONMENTAL	RECOMMENDED MITIGATION MEASURI	ES	
IMPACT DURING CONSTRUCTION (NATURE OF THE IMPACT)	Management and mitigation measures	Timeframe	Responsibility
	Management and mitigation measures transgressions to Law Enforcement and the Contractor. 8. If required, low hanging overhead lines (lower than 5.1m) e.g., Eskom and Telkom lines, along the proposed routes will have to be moved (to be arranged by the haulage company and agreed on with the service provider of the OHL) to accommodate the abnormal load vehicles. The Contractor and the Developer is to ensure that the haulage company is aware of this requirement. 9. The haulage company is to provide evidence to the Contractor and the Developer that any affected overhead lines have been moved or raised. 10. The preferred route should be surveyed to identify problem areas (e.g., intersections with limited turning radii and sections of the road with sharp horizontal curves or steep gradients, which may require modification). After the road modifications have been implemented, it is recommended to undertake a "dry-run" with the largest abnormal load vehicle, prior to the transportation of any components, to ensure that delivery will occur without disruptions. This process is to be undertaken by the haulage company transporting the components and the contractor, who will modify the road and intersections to accommodate abnormal vehicles. The "dry-run" should be undertaken within the same month components are expected to arrive. The haulage company is to provide evidence that the route has been surveyed and deemed acceptable for the transportation of the abnormal load. 11. The Contractor needs to ensure that the gravel sections of the haulage routes (i.e., the site access road and the main access road to the site) remain in good condition and will need to be maintained during the additional loading of the construction phase and reinstated after construction is completed.	Timeframe	Responsibility
	 Design and maintenance of internal roads. The internal gravel roads will require grading with a grader to obtain a camber of between 3% and 4% (to facilitate drainage) and regular maintenance blading will also be 		

POTENTIAL ENVIRONMENTAL	RECOMMENDED MITIGATION MEASU	JRES	
IMPACT DURING CONSTRUCTION (NATURE OF THE IMPACT)	Management and mitigation measures	Timeframe	Responsibility
	required. The geometric design of these gravel roads needs to be		
	confirmed at detailed design stage. This process is to be undertaken by a		
	civil engineering consultant or a geometric design professional.		
	13. Stagger component delivery to site		
	14. Reduce the construction period		
	15. Stagger the construction phase		
	Environmental Education and Training		
Environmental training	1. The project manager must appoint an ECO prior to construction.	Construction phase	Developer
	2. Ensure that all site personnel have a basic level of environmental		
	awareness training. The Contractor must submit a proposal for this		
	training to the ECO for approval. Topics covered should include:		
	What is meant by "Environment"		
	Why the environment needs to be protected and conserved		
	How construction activities can impact on the environment		
	• What can be done to mitigate against such impacts?		
	Awareness of emergency and spills response provisions		
	Social responsibility during construction e.g. being considerate to local residents		
	3. Training should be undertaken by a party such as the ECO who has sufficient expertise and knowledge of environmental issues.		
	4. It is the Contractor's responsibility to provide the site foreman with no		
	less than 1 hour's environmental training and to ensure that the foreman		
	has sufficient understanding to pass this information onto the		
	construction staff.		
	5. Training should be provided to the staff members in the use of the		
	appropriate fire-fighting equipment. Translators are to be used where		
	necessary.		
	6. Use should be made of environmental awareness posters on site.		
	7. The need for a "clean site" policy also needs to be explained to the		
	workers.		

POTENTIAL ENVIRONMENTAL		RECOMMENDED MITIGATION MEASU	IRES	
IMPACT DURING CONSTRUCTION (NATURE OF THE IMPACT)		Management and mitigation measures	Timeframe	Responsibility
	8.	Staff operating equipment (such as loaders, etc.) shall be adequately		
		trained and sensitized to any potential hazards associated with their tasks.		
Monitoring of environmental training	1.	The Contractor must monitor the performance of construction workers to	Construction phase	Contractor
		ensure that the points relayed during their introduction have been		
		properly understood and are being followed. If necessary, the ECO and/or		
		a translator should be called to the site to further explain aspects of		
		environmental or social behaviour that are unclear. Toolbox talks are		
		recommended.		
Environmental Awareness Training –	1.	All personnel and contractors are to undergo Environmental Awareness	Construction phase	Developer
Site Specific		Training. A signed register of attendance must be kept for proof.		
	2.	Discussions are required on sensitive environmental receptors within the		
		PAOI to inform contractors and site staff of the presence of protected		
		species, their identification, conservation status and importance, biology,		
		habitat requirements and management requirements in line with the		
		Environmental Authorisation and within the EMPr		
	3.	Contractors and employees must all undergo the induction and must be		
		made aware of any sensitive areas to be avoided.		
	1	Soils and Geology		
Mitigation for soil compaction	1.	The most effective mitigation will be the minimisation of the project	Construction phase	Principal Contractor
		footprint by using the existing roads in the area and not create new roads		and Environmental
		to prevent other areas also getting compacted.		Liaison Officer
Chemical soil pollution	1.	All waste generated on site during construction should be stored in waste	Construction phase	Principal Contractor
		bins and removed from site on a regular basis.		and Environmental
	2.	Vehicles accessing the site should regularly be checked for fuel and oil		Liaison Officer
		spills. In case of spillage, the contaminated soil should be removed and		
		transported to a designated waste site.		
	3.	Broken or old batteries or components of the PV plant should be stored in		
		a demarcated area in quarantine for the shortest period possible until it		
		can be collected and taken to a special chemical waste facility.		
	4.	Refuelling points must be well managed and if any soils are contaminated,		

POTENTIAL ENVIRONMENTAL	RECOMMENDED MITIGATION MEASU	IRES	
IMPACT DURING CONSTRUCTION (NATURE OF THE IMPACT)	Management and mitigation measures	Timeframe	Responsibility
	 it must be stripped and disposed of at a registered hazardous waste dumping site. 5. Any excess or waste material or chemicals should be removed from the site and discarded in an environmentally friendly way. The ECO should enforce this rule rigorously. 6. Spill kits should be on-hand to deal with spills immediately. 7. All vehicles should be inspected for oil and fuel leaks on a regular basis. Vehicle maintenance yards on site should make provision for drip trays that will be used to capture any spills. Drip trays should be emptied into a holding tank and returned to the supplier. 8. An incident must be reported on and if necessary, a biodiversity specialist must investigate the extent of the impact and provide rehabilitation recommendations. 		
Guidelines for the stripping and storage of topsoil	 The Contractor must, prior to the commencement of earthworks determine the average depth of topsoil and agree on this with the ECO. The full depth of topsoil must be stripped from areas affected by construction and related activities prior to the commencement of major earthworks. This must include the building footprints, working areas and storage areas. Topsoil must be reused where possible to rehabilitate disturbed areas. Care must be taken not to mix topsoil and subsoil during stripping. Should any topsoil become polluted the Contractor must remove the polluted soil to the full depth of pollution and replace it at his own expense with clean topsoil. Removed polluted topsoil must be transported to a licensed landfill site. The topsoil must be conserved on site. 	Construction phase	Principal Contractor and Environmental Liaison Officer
Soil stripping	 No soil stripping must take place on areas within the site that the Contractor does not require for construction works or areas of retained vegetation. Topsoil must not be stripped or stockpiled when it is raining or when the 	Construction phase	Principal Contractor and Environmental Control Officer

POTENTIAL ENVIRONMENTAL	RECOMMENDED MITIGATION MEASURES		
IMPACT DURING CONSTRUCTION (NATURE OF THE IMPACT)	Management and mitigation measures	Timeframe	Responsibility
	 soil is wet as compaction will occur. 3. Subsoil and overburden in all construction and laydown areas should be stockpiled separately to be returned for backfilling in the correct soil horizon order. 4. Construction vehicles must only be allowed to utilise existing tracks or pre-planned access routes. 		
Guidelines for soil stockpiles	 Stockpiles should not be situated such that they obstruct natural water pathways. Stockpiles must not exceed 2m in height unless otherwise permitted by the Engineer. If stockpiles are exposed to windy conditions or heavy rain, they must be covered either by vegetation or geofabric, depending on the duration of the project. Stockpiles may further be protected by the construction of berms or low brick walls around their bases. Stockpiles must be kept clear of weeds and alien vegetation growth by regular weeding. Should topsoil be stockpiled for longer than 6 months it must be vegetated. Where contamination of soil is expected, analysis must be done prior to disposal of soil to determine the appropriate disposal route. Proof from an approved waste disposal site where contaminated soils are dumped if and when a spillage/leakage occurs should be attained and given to the project manager. Dispose of all subsurface spoils from excavations where they will not impact on undisturbed land. If an activity will mechanically disturb the soil below surface in any way, then any available topsoil must first be stripped from the entire surface to be disturbed and stockpiled for re-spreading during rehabilitation. During rehabilitation, the stockpiled topsoil must be evenly spread over the entire disturbed surface. Record GPS positions of all occurrences of below- 	Construction phase	Principal Contractor and Environmental Control Officer

POTENTIAL ENVIRONMENTAL	RECOMMENDED MITIGATION MEASURES			
IMPACT DURING CONSTRUCTION (NATURE OF THE IMPACT)	Management and mitigation measures	Timeframe	Responsibility	
	 surface soil disturbance (e.g., excavations). Record the date of topsoil stripping and replacement. Check that topsoil covers the entire disturbed area. The depth of topsoil stripping is dependent on the specific field conditions. The maximum depth should be 30cm. If additional unconsolidated material exists below 30cm and needs to be removed for construction purposes, it must be stripped and stockpiled separately from the upper 30cm topsoil. Such material should only be used for fill below a topsoil layer, and not used for spreading on the surface. If there is less than 30cm of unconsolidated soil material above a limiting layer of rock or hardpan, then the entire depth must be stripped and stockpiled as topsoil, even if it contains a high proportion of course fragments. 9. Topsoil should be retained in the area below the panels (or mirrors). It is not desirable to strip and stockpile this topsoil for the whole of the operational phase. It will be much more effective for rehabilitation, to retain the topsoil in place. If levelling requires significant cutting, topsoil should be temporarily stockpiled and then re-spread after cutting, so that there is a covering of topsoil over the entire surface before the panels are 			
Storage of fuel on site	 mounted. Less than 80 cubic meters of fuel is permitted to be stored on site at any one time. Topsoil and subsoil to be protected from contamination. This must be monitored on a monthly basis by a visual inspection of diesel/oil spillage and pollution prevention facilities. Fuel and material storage must be away from stockpiles. Concrete and chemicals must be mixed on an impervious surface and provisions must be made to contain spillages or overflows into the soil. Any storage tanks containing hazardous materials must be placed in bunded containment areas with sealed surfaces. The bund walls must be high enough to contain 110% of the total volume of the stored hazardous material. 	Construction phase	Principal Contractor and Environmental Control Officer	

POTENTIAL ENVIRONMENTAL	RECOMMENDED MITIGATION MEASU	RES	
IMPACT DURING CONSTRUCTION (NATURE OF THE IMPACT)	Management and mitigation measures	Timeframe	Responsibility
Mixing of concrete on site	1. The concrete batching plant must be contained within a bunded area.	Construction phase	Principal Contractor
	2. Concrete mixing must only take place within designated areas.		and Environmental
	3. Ready mixed concrete must be utilised where possible.		Control Officer
	4. No vehicles transporting concrete to the site may be washed on site.		
	5. If a batching plant is necessary, run-off should be managed effectively to		
	avoid contamination of other areas of the site. Run-off from the batch		
	plant must not be allowed to enter the stormwater system.		
Earth works	1. Soils compacted during construction must be deeply ripped to loosen	Construction phase	Principal Contractor
	compacted layers and re-graded to even running levels. Topsoil must be		and Environmental
	re-spread over landscaped areas.		Control Officer
	2. Undertake a detailed geotechnical investigation and implement the		
	required mitigation measures.		
	3. Avoidance of all high agricultural production land and other actively		
	cultivated areas, where avoidance is not feasible stakeholder engagement		
	should occur to compensate affected landowners;		
	4. Make use of existing roads or upgrades tracks before new roads are		
	constructed. The number and width of internal access routes must be kept		
	to a minimum;		
	5. A stormwater management plan must be implemented for the		
	development. The plan must provide input into the road network and		
	management measures;		
	6. Substations foundation and pylons placement must be (preferably)		
	located in already disturbed areas that are not actively cultivated; and		
	7. Rehabilitation of the area must be initiated from the onset of the project.		
	Soil stripped from infrastructure placement can be used for rehabilitation		
	efforts		
	8. A spill response kit must be available at all times. The incident must be		
	reported on and if necessary, a biodiversity specialist must investigate the		
	extent of the impact and provide rehabilitation recommendations.		
	9. Storage of potential contaminants should be undertaken in bunded areas		

POTENTIAL ENVIRONMENTAL	RECOMMENDED MITIGATION MEASURES			
	Management and mitigation measures	Timeframe	Responsibility	
(NATURE OF THE IMPACT)				
	10. All contractors must have spill kits available and be trained in the correct			
	use thereof			
	11. All contractors and employees should undergo induction which is to			
	include a component of environmental awareness. The induction is to			
	include aspects such as the need to avoid littering, the reporting and			
	cleaning of spills and leaks and general good "housekeeping"			
	12. No cleaning or servicing of vehicles, machines and equipment may be			
	undertaken in water resources.			
	13. Have action plans on site, and training for contractors and employees in			
	the event of spills, leaks and other impacts to the aquatic systems.			
Earth Works – Site Specific	1. A system of stormwater management, which will prevent erosion, will be	Construction phase	Principal Contractor	
	an inherent part of the engineering on site. Any occurrences of erosion		and Environmental	
	must be attended to immediately and the integrity of the erosion control		Control Officer	
	system at that point must be amended to prevent further erosion from			
	occurring there.			
	2. Any excavations done during the construction phase, in areas that will be			
	re-vegetated at the end of the construction phase, must separate the			
	upper 30 cm of topsoil from the rest of the excavation spoils and store it			
	in a separate stockpile. When the excavation is back filled, the topsoil			
	must be back-filled last, so that it is at the surface. Topsoil should only be			
	stripped in areas that are excavated. Across the majority of the site,			
	including construction laydown areas, it will be much more effective for			
	rehabilitation, to retain the topsoil in place. If levelling requires significant			
	cutting, topsoil should be temporarily stockpiled and then re-spread after			
	cutting, so that there is a covering of topsoil over the entire cut surface. It			
	will be advantageous to have topsoil and vegetation cover below the			
	panels during the operational phase to control dust and erosion			
	Erosion Control	·		
Erosion control actions that need to	1. Wind screening and stormwater control must be undertaken to prevent	Construction phase	Environmental	
be implemented during construction	soil loss from the site.		Control Officer	

POTENTIAL ENVIRONMENTAL	RECOMMENDED MITIGATION MEASURES			
IMPACT DURING CONSTRUCTION (NATURE OF THE IMPACT)	Management and mitigation measures	Timeframe	Responsibility	
	2. The use of silt fences and sand bags must be implemented in areas that			
	are susceptible to erosion.			
	3. Other erosion control measures that can be implemented are as follows:			
	 Brush packing with cleared vegetation 			
	 Mulch or chip packing 			
	 Planting of vegetation 			
	 Hydroseeding/hand sowing 			
	4. Sensitive areas need to be identified prior to construction so that the			
	necessary precautions can be implemented.			
	5. Erosion control is to be implemented on any cleared areas where wind or			
	water erosion is potentially a problem. The topsoil and vegetation are to			
	be disturbed as little as possible by keeping "green areas" and controlling traffic.			
	6. Light equipment is to be utilised for access and deliveries into areas of			
	unstable soils and in areas where erosion is evident wherever possible.			
	7. Do not permit vehicular or pedestrian access into natural areas beyond			
	the demarcated boundary of the Work Area.			
	8. All erosion control mechanisms need to be regularly maintained.			
	9. Seeding of topsoil and subsoil stockpiles to prevent wind and water			
	erosion of soil surfaces must be undertaken.			
	10. Retention of vegetation where possible to avoid soil erosion.			
	11. Vegetation clearance must be phased to ensure that the minimum area of			
	soil is exposed to potential erosion at any one time.			
	12. Re-vegetation of disturbed surfaces must occur immediately after			
	construction activities are completed. This must be done through seeding			
	with indigenous grasses.			
	13. No impediment to the natural water flow other than approved erosion			
	control works is permitted.			
	14. To prevent stormwater damage, the increase in stormwater run-off			

POTENTIAL ENVIRONMENTAL	RECOMMENDED MITIGATION MEASURES			
IMPACT DURING CONSTRUCTION (NATURE OF THE IMPACT)	Management and mitigation measures	Timeframe	Responsibility	
	resulting from construction activities must be estimated and the drainage			
	system assessed accordingly. A drainage plan must be submitted to the			
	Engineer for approval and must include the location and design criteria of			
	any temporary stream crossings.			
	15. Stockpiles not used in three (3) months after stripping must be seeded to			
	prevent dust and erosion. 16. Do not strip topsoil when it is wet.			
	17. Do not mix topsoil obtained from different sites			
	18. The project should be divided into as many phases as possible, to ensure			
	that the exposed areas prone to erosion are minimal at any specific time.			
	19. Cover disturbed soils as completely as possible, using vegetation or other			
	materials.			
	20. Minimize the amount of land disturbance and develop and implement			
	stringent erosion and dust control practices.			
	21. Protect sloping areas and drainage channel banks that are susceptible to			
	erosion and ensure that there is no undue soil erosion resultant from			
	activities within and adjacent to the construction camp and Work Areas.			
	22. Repair all erosion damage as soon as possible to allow for sufficient			
	rehabilitation growth.			
	23. Gravel roads to the construction sites must be well drained to limit soil erosion.			
	24. Control the flow of runoff to move the water safely off the site without destructive gully formation.			
	25. Protect all areas susceptible to erosion and ensure that there is no undue soil erosion resultant from activities within and adjacent to the			
	construction camp and Work Areas.			
	26. Clearing of vegetation should be scheduled for the drier winter months			
	and limited to areas immediately needed for construction, where possible.			
	Vegetation stripping should occur in parallel with the progress of			
	construction to minimise erosion and/or run-off. Large tracts of bare soil			

POTENTIAL ENVIRONMENTAL	RECOMMENDED MITIGATION MEASURES			
IMPACT DURING CONSTRUCTION (NATURE OF THE IMPACT)	Management and mitigation measures	Timeframe	Responsibility	
	will either cause dust pollution or quickly erode and then cause			
	sedimentation in the lower portions of the catchment. Only selected plant			
	species must be used in the re-vegetation process.			
	27. Minimize soil exposure around the solar development. Re-vegetate			
	exposed areas surrounding the solar development and allow a sufficient			
	buffer between the development to prevent sedimentation into the			
	riparian and wetland areas.			
	28. Manage water effectively on, to, within, and from this site.			
	29. Employ sediment capture techniques and stormwater attenuation			
	techniques.			
	30. All development activities should be restricted to the footprint areas of			
	the proposed development. The Environment Site Officer (ESO) should			
	demarcate and control these areas. Storage of building equipment, fuel			
	and other materials should be limited to demarcated areas. Layouts			
	should be adapted to fit natural patterns rather than imposing rigid			
	geometries.			
	31. The Environment Control Officer (ECO) should advise the construction			
	team in all relevant matters to ensure minimum destruction and damage			
	to the environment and specifically riparian and wetland areas. The ECO			
	should enforce any measures that he/she deem necessary. Regular			
	environmental training should be provided to construction workers to			
	ensure the protection of the habitat, fauna and flora and their sensitivity			
	to conservation.			
	32. Rehabilitation of the development area after construction have been			
	completed should be considered a high priority and all areas rehabilitated			
	should be audited after construction has ceased by a suitably qualified			
	environmentalist.			
Potential for increased stormwater	1. Speed limits must be put in place to reduce erosion. Soil surfaces must be	Construction,	Environmental	
runoff leading to Increased erosion	wetted as necessary to reduce the dust generated by the project activities.	Operation and	Control Officer	
and sedimentation as well as general	Speed bumps and signs must be erected to enforce slow speeds.	Decommissioning		

POTENTIAL ENVIRONMENTAL		RECOMMENDED MITIGATION MEASURES			
IMPACT DURING CONSTRUCTION (NATURE OF THE IMPACT)		Management and mitigation measures	Timeframe	Responsibility	
Erosion – Site Specific	2.	Only existing access routes and walking paths may be made use of as far	phase		
		as possible.			
	3.	Areas that are denuded during construction need to be re-vegetated with			
		indigenous vegetation to prevent erosion during flood events etc.			
	4.	A stormwater management plan must be compiled and implemented.			
	5.	Limit construction activities near (< 50m) wetlands to winter (as much as			
		possible) when rain is least likely to wash concrete and sand into the			
		wetland. Activities in black turf soils can become messy during the height			
		of the rainy season and construction activities should be minimised during			
		these times to minimise unnecessary soil disturbances.			
	6.	Ensure soil stockpiles and concrete / building sand are sufficiently			
		safeguarded against rain wash.			
	7.	No activities are permitted within the wetland and associated buffer			
		areas.			
	8.	Landscape and re-vegetate all unnecessarily denuded areas as soon as			
		possible.			
		Water Use and Quality			
Water use	1.	Develop a sustainable water supply management plan to minimise the	Construction phase	Construction	
		impact to natural systems by managing water use, avoiding depletion of		Manager /	
		aquifers and minimising impacts to water users.		Environmental	
	2.	Water must be used sparingly and reused, recycled or treated where		Control officer	
		possible.			
	3.	Consultation must be undertaken with key stakeholders to understand any			
		conflicting water use demands and the community's dependency on water			
		resources and conservation requirements within the area.			
Management of water quality	1.	The quality and quantity of effluent streams discharged to the	Construction phase	Environmental	
		environment including stormwater must be managed and treated to meet		Control officer	
		applicable effluent discharge guidelines.			
	2.	Quality of water being discharged must be tested on a monthly basis.			
	3.	Discharge to surface water must not result in contaminant concentrations			

POTENTIAL ENVIRONMENTAL	RECOMMENDED MITIGATION MEASURES			
IMPACT DURING CONSTRUCTION (NATURE OF THE IMPACT)	Management and mitigation measures	Timeframe	Responsibility	
Stormwater management	 in excess of local ambient water quality criteria outside a scientifically established mixing zone. 4. Efficient oil and grease traps or sumps must be installed and maintained at refuelling facilities, workshops, fuel storage depots, and containment areas and spill kits must be available with emergency response plans. 1. A comprehensive stormwater management plan for hard surfaces is to 	Construction phase	Environmental	
	 A comprehensive stormwater management plan for hard surfaces is to make up part of the final project design, which must include appropriate ways of handling stormwater within the site. The site must be managed in order to prevent pollution of drains, downstream watercourses or groundwater, due to suspended solids and silt or chemical pollutants. Silt fences must be used to prevent any soil entering the stormwater drains. Temporary cut off drains and berms may be required to capture stormwater and promote infiltration. Promote a water saving mind set with construction workers in order to ensure less water wastage. New stormwater construction must be developed strictly according to specifications from engineers in order to ensure efficiency. Hazardous substances must be stored at least 20m from any water bodies on site to avoid pollution. The installation of the stormwater from the construction phase as well as the operation phase. Earth, stone and rubble is to be properly disposed of, or utilised on site so as not to obstruct natural water pathways over the site. i.e., these materials must not be placed in stormwater channels, drainage lines or rivers. There must be periodic checking of the site's drainage system to ensure that the water flow is unobstructed. 		Control officer	

POTENTIAL ENVIRONMENTAL	RECOMMENDED MITIGATION MEASURES			
IMPACT DURING CONSTRUCTION (NATURE OF THE IMPACT)	Management and mitigation measures	Timeframe	Responsibility	
	11. If a batching plant is necessary, run-off must be managed effectively to avoid contamination of other areas of the site. Untreated runoff from the batch plant must not be allowed to get into the stormwater system or nearby riparian and wetland areas.			
Protection of groundwater resources	 No unauthorised groundwater abstraction may occur on the site. Should any water be discharged from site, the water is to comply with national effluent standards. No contaminated water must be discharged from site. No activities must be allowed to encroach into a water course or feature without a Water Use License being in place from the Department of Water and Sanitation (DWS). 	Construction phase	Environmental Control officer	
Sanitation	 Adequate sanitary facilities and ablutions must be provided for construction workers (1 toilet per every 10 workers) at appropriate locations on site. The facilities must be regularly serviced and appropriately maintained to reduce the risk of surface or groundwater pollution. Ablution or sanitation facilities must not be located within 100m of any water courses or features. 	Construction phase	Environmental Control officer	
Concrete mixing	1. Concrete contaminated water must not enter soil or any natural drainage system as this disturbs the natural acidity of the soil and affects plant growth.	Construction phase	Environmental Control officer	
Public areas	 Food preparation areas must be provided with adequate washing facilities and food refuse must be stored in sealed refuse bins which must be removed from site on a regular basis. 	Construction phase	Environmental Control officer	
	 The Contractor must take steps to ensure that littering by construction workers does not occur and persons must be employed on site to collect litter from the site and immediate surroundings, including litter accumulating at fence lines. 			
	3. No washing or servicing of vehicles on site. Surface and Ground Water			

POTENTIAL ENVIRONMENTAL IMPACT DURING CONSTRUCTION (NATURE OF THE IMPACT)	RECOMMENDED MITIGATION MEASURES		
	Management and mitigation measures	Timeframe	Responsibility
Sanitation on site	 Adequate sanitary facilities and ablutions must be provided for construction workers (1 toilet per every 10 workers). Water saving devices and technologies such as the use of dual flush toilets should be considered. The facilities must be regularly serviced to reduce the risk of surface or groundwater pollution. 	Construction phase	Principal Contractor and Environmental Control officer
Use and storage of hazardous materials	 Use and or storage of materials, fuel and chemicals which could potentially leak into the ground must be controlled. All storage tanks containing hazardous materials must be placed in bunded containment areas with sealed surfaces. The bund walls must be high enough to contain 110% of the total volume of the stored hazardous material. Any hazardous substances must be stored at least 50m from any of the riparian and wetland areas on site. The Contractor (monitored by the Environmental Control or Liaison Officer) should be responsible for ensuring that potentially harmful materials are properly stored in a dry, secure, ventilated environment, with concrete or sealed flooring and a means of preventing unauthorised entry. Contaminated wastewater must be managed by the Contractor to ensure existing water resources on the site are not contaminated. All wastewater from general activities in the camp must be collected and removed from the site for appropriate disposal at a licensed commercial facility. 	Construction phase	Principal Contractor and Environmental Control officer
Concrete mixing	 Concrete contaminated water must not enter soil or any natural drainage system as this disturbs the natural acidity of the soil and affects plant growth. 	Construction phase	Principal Contractor and Environmental Control officer
Public areas	1. No washing or servicing of vehicles on site.	Construction phase	Principal Contractor and Environmental Control officer
Water resources	1. Site staff shall not be permitted to use any other open water body or	Construction phase	Principal Contractor

POTENTIAL ENVIRONMENTAL IMPACT DURING CONSTRUCTION (NATURE OF THE IMPACT)	RECOMMENDED MITIGATION MEASURES		
	Management and mitigation measures	Timeframe	Responsibility
	natural water source adjacent to or within the designated site for the		and Environmental
	purposes of bathing, washing of clothing or for any construction or related activities.		Control officer
	2. Municipal water (or another source approved by the ECO) must instead be		
	used for all activities such as washing of equipment or disposal of any type		
	of waste, dust suppression, concrete mixing, compacting, etc.		
	3. Relevant departments and other emergency services must be contacted in		
	order to deal with spillages and contamination of aquatic environments.		
Direct disturbance / degradation to	1. Clearly demarcate the construction footprint and restrict all construction	Construction phase	Principal Contractor
wetland soils or vegetation due to the	activities to within the proposed infrastructure area.		and Environmental
construction of the solar facility-Site	2. When clearing vegetation, allow for some vegetation cover as opposed to		Control officer
Specific	bare areas.		
	3. Minimize the disturbance footprint and the unnecessary clearing of		
	vegetation outside of this area.		
	4. Use the wetland shapefiles to signpost the edge of the wetlands closest to		
	site. Place the sign 15 m from the edge (this is the buffer zone). Label		
	these areas as environmentally sensitive areas, keep out.		
	5. Educate staff and relevant contractors on the location and importance of		
	the identified wetlands through toolbox talks and by including them in site inductions as well as the overall master plan.		
	6. All activities (including driving) must adhere to the 15 m buffer area.		
	7. Promptly remove / control all alien and invasive plant species that may		
	emerge during construction (i.e., weedy annuals and other alien forbs)		
	must be removed.		
	8. Landscape and re-vegetate all denuded areas as soon as possible.		
Potential contamination of wetlands	9. Make sure all excess consumables and building materials / rubble is	Construction phase	Principal Contractor
with machine oils and construction	removed from site and deposited at an appropriate waste facility.		and Environmental
materials – Site Specific	10. Appropriately stockpile topsoil cleared from the project area.		Control officer
	11. Appropriately contain any generator diesel storage tanks, machinery spills		
	(e.g., accidental spills of hydrocarbons oils, diesel etc.) or construction		

POTENTIAL ENVIRONMENTAL IMPACT DURING CONSTRUCTION (NATURE OF THE IMPACT)	RECOMMENDED MITIGATION MEASURES		
	Management and mitigation measures	Timeframe	Responsibility
	materials on site (e.g., concrete) in such a way as to prevent them leaking		
	and entering the wetlands.		
	12. No activities are permitted within the wetland and associated buffer		
	areas.		
	Waste Management		
General considerations	1. Construction methods and materials should be carefully considered in	Duration of the	Principal Contractor
	view of waste reduction, re-use and recycling opportunities.	activity	
	1. Construction contractors must provide specific detailed waste		
	management plans to deal with all waste streams.		
	2. Specific areas must be designated on-site for the temporary management		
	of various waste streams. Location of such areas must seek to minimise		
	the potential for impact on the surrounding environment, including		
	prevention of runoff, seepage and vermin control.		
	3. Adequate weather and vermin proof waste bins and skips (covered at		
	minimum with secured netting or shade cloth) should be placed on site.		
	Separate bins should be provided for general and hazardous waste.		
	4. Documentation (waste manifest) must be maintained detailing the		
	quantity, nature and fate of any regulated waste. Waste disposal records		
	must be available for review at any time.		
	5. Waste management must be a priority and all waste must be collected		
	and stored adequately. It is recommended that all waste be removed from		
	site on a weekly basis to prevent rodents and pests entering the site. A		
	location specific waste management plan must be put in place to limit the		
	presence of rodents and pests and waste must not be allowed to enter		
	surrounding areas.		
Litter management	1. Refuse bins must be placed at strategic positions to ensure that litter does	Construction phase	Environmental
	not accumulate within the construction site.		Liaison Officer
	2. The Contractor shall supply waste collection bins where such is not		
	available and all solid waste collected shall be disposed of at		
	registered/licensed landfill.		

POTENTIAL ENVIRONMENTAL	AL RECOMMENDED MITIGATION MEASURES		
IMPACT DURING CONSTRUCTION (NATURE OF THE IMPACT)	Management and mitigation measures	Timeframe	Responsibility
(NATURE OF THE IMPACT)	 A housekeeping team should be appointed to regularly maintain the litter and rubble situation on the construction site. If possible and feasible, all waste generated on site must be separated into glass, plastic, paper, metal and wood and recycled. An independent contractor can be appointed to conduct this recycling. Littering by the employees of the Contractor shall not be allowed under any circumstances. The ECO shall monitor the neatness of the work sites as well as the Contractor campsite. Skip waste containers should be maintained on site. These should be kept covered and arrangements made for them to be collected regularly. All waste must be removed from the site and transported to a landfill site promptly to ensure that it does not attract vermin or produce odours. Where a registered waste site is not available close to the construction site, the Contractor shall provide a method statement with regard to waste management. A certificate of disposal shall be obtained by the Contractor and kept on file, if relevant. 		
	 Under no circumstances may solid waste be burnt on site. All waste must be removed promptly to ensure that it does not attract vermin or produce odours. 		
Hazardous waste management	 All waste hazardous materials must be carefully stored as advised by the ECO, and then disposed of offsite at a licensed landfill site, where practical. Incineration may be used where relevant. Contaminants to be stored safely to avoid spillage. Machinery must be properly maintained to keep oil leaks in check. All necessary precaution measures shall be taken to prevent soil or surface water pollution from hazardous materials used during construction and any spills shall immediately be cleaned up and all affected areas rehabilitated. Ensure compliance with all national, regional and local legislation with 	Construction phase	Environmental Liaison Officer

POTENTIAL ENVIRONMENTAL IMPACT DURING CONSTRUCTION (NATURE OF THE IMPACT)	RECOMMENDED MITIGATION MEASURES			
	Management and mitigation measures	Timeframe	Responsibility	
	regard to the storage handling and disposal of hydrocarbons, chemicals,			
	solvents, and any other harmful and hazardous substances and materials.			
	The onus is on the Contractor to identify and interpret the applicable			
	legislation.			
	6. SABS approved spill kits to be available and easily accessible.			
Sanitation	1. Staff shall be sensitised to the fact that they should use the available	Construction phase	Environmental	
	mobile chemical toilets at all times. No indiscriminate sanitary activities on		Liaison Officer	
	site shall be allowed.			
	2. Ablution facilities shall be within 50m from workplaces. There should be			
	enough toilets available to accommodate the workforce (minimum			
	requirement 1:15 workers). Male and females must be accommodated			
	separately where possible.			
	3. Toilets shall be serviced regularly, and the ECO shall inspect toilets			
	regularly.			
	4. Under no circumstances may open areas, neighbours fences or the			
	surrounding bush be used as a toilet facility.			
	5. The construction of "Long Drop" toilets is forbidden, but rather toilets			
	connected to the sewage treatment plant.			
	6. Potable water must be provided for all construction staff.			
Remedial actions	1. An effective monitoring system must be put in place to detect any leakage	Duration of the	Environmental	
	or spillage during their transportation, handling, installation and storage.	project	Liaison Officer and	
	2. Corrective action must be undertaken immediately if a complaint is made,		Principal Contractor	
	or potential/actual leak or spill of polluting substance is identified.			
	3. Depending on the nature and extent of the spill, contaminated soil must			
	be either excavated or treated on-site. This includes stopping the			
	contaminant from further escaping, cleaning up the affected environment			
	as much as practically possible.			
	4. Excavation of contaminated soil must involve careful removal of soil using			
	appropriate tools/machinery to storage containers until treated or			
	disposed of at a licensed hazardous landfill site.			

POTENTIAL ENVIRONMENTAL	RECOMMENDED MITIGATION MEASUR	ES	
IMPACT DURING CONSTRUCTION (NATURE OF THE IMPACT)	Management and mitigation measures	Timeframe	Responsibility
	5. The ECO must determine the precise method of treatment for polluted		
	soil. This could involve the application of soil absorbent materials as well		
	as oil-digestive powders to the contaminated soil.		
	6. If a spill occurs on an impermeable surface such as cement or concrete,		
	the surface spill must be contained using oil absorbent material.		
	7. If necessary, oil absorbent sheets or pads must be attached to leaky		
	machinery or infrastructure.		
	8. Materials used for the remediation of petrochemical spills must be used		
	according to product specifications and guidance for use.		
	9. Contaminated remediation materials must be carefully removed from the		
	area of the spill so as to prevent further release of petrochemicals to the		
	environment and stored in adequate containers until appropriate disposal.		
	10. In the event of a major spill or leak of contaminants, the relevant		
	administering authority must be notified immediately as per the		
	notification of emergencies/incidents.		
	11. Routine serving and maintenance of vehicles should not take place on site		
	(except for emergencies, in which case an appropriate drip tray must be		
	used to contain any fuel or oils).		
	12. Keep a record of all hazardous substances stored on site. Clearly label all		
	the containers storing hazardous waste.		
	13. Any water that collects in bunds must not be allowed to stand. Should the		
	water be contaminated, it is to be removed and treated as hazardous		
	waste. Clean stormwater contained within the bunds may be reused.		
	14. The storage of flammable and combustible liquids such as oils will be in		
	designated areas which are appropriately bunded and stored in		
	compliance with Material Safety Data Sheets (MSDS) files and applicable		
	regulations and safety instructions.		
	15. Transport of all hazardous substances must be in accordance with the		
	relevant legislation and regulations.		
	16. Upon completion of construction, the area must be cleared of potentially		

POTENTIAL ENVIRONMENTAL	RECOMMENDED MITIGATION MEASU	IRES	
IMPACT DURING CONSTRUCTION (NATURE OF THE IMPACT)	Management and mitigation measures	Timeframe	Responsibility
	polluting materials.		
Waste Management – Site Specific	 Waste management must be a priority and all waste must be collected and stored effectively and responsibly according to a site-specific waste management plan. Dangerous waste such as metal wires and glass must only be stored in fully sealed and secure containers, before being moved off site as soon as possible 	Duration of the project	Environmental Liaison Officer and Principal Contractor
	 Litter, spills, fuels, chemical and human waste in and around the project area must be minimised and controlled according to the waste management plan. 		
	 Cement mixing may not be performed on the ground. It is recommended that only closed side drum or pan type concrete mixers be utilised. Any spills must be immediately contained and isolated from the natural environment, before being removed from site. 		
	4. A minimum of one toilet must be provided per 10 persons. Portable toilets must be pumped dry to ensure the system does not degrade over time and spill into the surrounding area.		
	 The Contractor should supply sealable and properly marked domestic waste collection bins and all solid waste collected shall be disposed of at a licensed disposal facility within every 10 days at least. 		
	6. Where a registered disposal facility is not available close to the project area, the Contractor shall provide a method statement with regards to waste management. Under no circumstances may domestic waste be burned on site or burned on site or burned and si		
	 burned on site or buried on open pits. 7. Refuse bins will be responsibly emptied and secured. Temporary storage of domestic waste shall be in covered and secured waste skips. Maximum domestic waste storage period will be 10 days. 		
	Flora		
Destruction and fragmentation of habitat	 Vegetation removal must be limited to the PV plant construction site. Vegetation removal must be phased in order to reduce impact of construction. 	Pre-construction and Construction phase	Environmental Liaison Officer/ Principal Contractor

POTENTIAL ENVIRONMENTAL	RECOMMENDED MITIGATION MEASUR	ES	
IMPACT DURING CONSTRUCTION (NATURE OF THE IMPACT)	Management and mitigation measures	Timeframe	Responsibility
	3. All flora not interfering with the operation of the PV plants construction		
	shall be left undisturbed clearly marked and indicated on the site plan.		
	4. Construction site office and laydown areas must be clearly demarcated,		
	and no encroachment must occur beyond demarcated areas.		
	5. Materials should not be delivered to the site prematurely which could		
	result in additional areas being cleared or affected.		
	6. No vegetation to be used for firewood.		
	 Exotic and invasive plant species should not be allowed to establish, if the development is approved. 		
	8. Areas to be cleared must be clearly fenced off to eliminate the potential for unnecessary clearing.		
	9. Strict and regular auditing of the PV plants construction process to ensure containment of the construction and laydown areas.		
	10. Soils must be kept free of petrochemical solutions that may be kept on site during construction. Spillage can result in a loss of soil functionality		
	thus limiting the re-establishment of flora.		
	11. The removal of indigenous plants must be kept to a minimum necessary.		
	Trim, rather than fell species along the edges of the development site where possible.		
	12. During construction, sensitive habitats must be avoided by construction		
	vehicles and equipment, wherever possible, to reduce potential impacts.		
	Only necessary damage must be caused and, for example, unnecessary		
	driving around in the veld or bulldozing natural habitat must not take place.		
	13. All development activities should be restricted to specific recommended		
	areas. Storage of equipment, fuel and other materials must be limited to		
	demarcated areas. The facility layout must be adapted to fit natural		
	patterns rather than imposing rigid geometries. The entire development		
	footprint must be clearly demarcated prior to the initial site clearance and		
	prevent construction personnel from leaving the demarcated area. This		

POTENTIAL ENVIRONMENTAL	RECOMMENDED MITIGATION MEASU	RES	
IMPACT DURING CONSTRUCTION (NATURE OF THE IMPACT)	Management and mitigation measures	Timeframe	Responsibility
	 would only be applicable to the construction phase of the proposed development. 14. The ECO must advise the construction team in all relevant matters to ensure minimum destruction and damage to the environment. The ECO should enforce any measures that he/she deem necessary. Regular environmental training should be provided to construction workers to ensure the protection of the habitat, fauna and flora and their sensitivity to conservation. 15. Monitoring must be implemented during the construction phase to ensure that minimal impact is caused to the fauna and flora of the area. 16. Use existing facilities (e.g., impacted areas) to the extent possible to minimise the amount of new disturbance. 17. Construction activities must remain within defined construction areas. No 		
Destruction and fragmentation of habitat – Site Specific	 construction / disturbance will occur outside these areas. 1. Any 'High' sensitivity areas should be avoided, and these areas should be clearly demarcated by non-hazardous/dangerous fencing. Brush cutting should be implemented beneath the panels, no vegetation clearing should be permitted. 2. Laydown and construction preparation activities (such as cement mixing, temporary toilets, etc.) must be limited to the 'Very Low' and 'Low' sensitivity areas. 3. The clearing of vegetation must be minimized where possible. All activities must be restricted to within the authorised areas. It is recommended that areas to be developed be specifically and responsibly demarcated so that during the construction phase only the demarcated areas be impacted upon. 4. Any observed SCC flora or protected plants must be clearly demarcated prior to the commencement of site clearing. If construction activities are likely to affect any SCC or protected plants these individuals must be relocated as part of a plant rescue and protection plan, and a permit may 	Construction and Operational Phase	Project Manager / Environmental Liaison Officer/ Principal Contractor

POTENTIAL ENVIRONMENTAL	RECOMMENDED MITIGATION MEASUR	ES	
IMPACT DURING CONSTRUCTION (NATURE OF THE IMPACT)	Management and mitigation measures	Timeframe	Responsibility
	need to be obtained before doing so.		
	5. Existing access routes, especially roads, must be made use of.		
	6. Any materials may not be stored for extended periods of time and must		
	be removed from the PAOI once the construction phase has been		
	concluded. No permanent construction phase structures should be		
	permitted. Construction buildings should preferably be prefabricated or		
	constructed of re-usable/recyclable materials. No storage of vehicles or		
	equipment will be allowed outside of the designated laydown areas.		
	7. Areas that are denuded during construction need to be re-vegetated with		
	indigenous vegetation according to a habitat rehabilitation plan, to		
	prevent erosion during flood and wind events and to promote the		
	regeneration of functional habitat. This will also reduce the likelihood of		
	encroachment by invasive alien plant species. All grazing mammals must		
	be kept out of the areas that have recently been re-planted.		
	8. A hydrocarbon spill management plan must be put in place to ensure that		
	should there be any chemical spill out or over that it does not run into the		
	surrounding areas. The Contractor shall be in possession of an emergency		
	spill kit that must always be complete and available on site.		
	9. Drip trays or any form of oil absorbent material must be placed		
	underneath vehicles/machinery and equipment when not in use.		
	10. No servicing of equipment on site unless necessary.		
	11. All contaminated soil / yard stone shall be treated in situ or removed and be placed in containers.		
	12. Appropriately contain any generator diesel storage tanks, machinery spills		
	(e.g., accidental spills of hydrocarbons oils, diesel etc.) in such a way as to prevent them from leaking and entering the environment.		
	13. Construction activities and vehicles could cause spillages of lubricants,		
	fuels and waste material negatively affecting the functioning of the		
	ecosystem.		
	14. All vehicles and equipment must be maintained, and all re fuelling and		

POTENTIAL ENVIRONMENTAL IMPACT DURING CONSTRUCTION (NATURE OF THE IMPACT)	RECOMMENDED MITIGATION MEASURES		
	Management and mitigation measures	Timeframe	Responsibility
	 servicing of equipment is to take place in demarcated areas outside of the project area. 15. It must be made an offence for any staff to take/ bring any plant species into/out of any portion of the project area. No plant species whether indigenous or exotic should be brought into/taken from the project area, to prevent the spread of exotic or invasive species or the illegal collection of plants. 16. A fire management plan needs to be complied and implemented to restrict the impact fire would have on the surrounding areas. 17. All construction waste must be removed from site at the closure of the construction phase. 		
Rehabilitation	 All damaged areas shall be rehabilitated upon completion of the contract. Rehabilitate disturbed areas as quickly as possible to reduce the area where invasive species would be at a strong advantage and most easily able to establish. Re-vegetation of the disturbed site is aimed at approximating as near as possible the natural vegetative conditions prevailing prior to construction. All natural areas impacted during construction must be rehabilitated with locally indigenous grasses typical of the representative botanical unit. Rehabilitation must take place in a phased approach as soon as possible. Rehabilitation must be executed in such a manner that surface run-off will not cause erosion of disturbed areas. 	Construction phase	Environmental Liaison Officer/ Principal Contractor
Utilisation of resources	1. Gathering of firewood, fruit, muti plants, or any other natural material onsite or in areas adjacent to the site is prohibited unless with prior approval of the ECO.	Construction phase	Environmental Liaison Officer
Exotic/Alien vegetation	 Alien vegetation on the site will need to be controlled, including the spread thereof. The Contractor should be responsible for implementing a programme of weed control (particularly in areas where soil has been disturbed); and 	Construction phase	Environmental Liaison Officer/ Principal Contractor

POTENTIAL ENVIRONMENTAL	RECOMMENDED MITIGATION MEASU	RES	
IMPACT DURING CONSTRUCTION (NATURE OF THE IMPACT)	Management and mitigation measures	Timeframe	Responsibility
	 grassing of any remaining stockpiles to prevent weed invasion. This must include monitoring and eradication. 3. Control involves killing the plants present, killing the seedlings which emerge, and establishing and managing an alternative plant cover to limit re-growth and re-invasion. Weeds and invader plants will be controlled in the manner prescribed for that category by the CARA or in terms of Working for Water guidelines. The control of these species should even begin prior to the construction phase considering that small populations of these species was observed during the field surveys. 4. Institute strict control over materials brought onto site, which should be inspected for seeds of noxious plants and steps taken to eradicate these before transport to the site. Routinely fumigate or spray all materials with 		
	 appropriate low-residual herbicides prior to transport to or in a quarantine area on site. The contractor is responsible for the control of weeds and invader plants within the construction site for the duration of the construction phase. Alien invasive tree species listed by the CARA regulations should be eradicated. 5. Rehabilitate disturbed areas as quickly as possible to reduce the area where invasive species would be at a strong advantage and most easily able to establish. 		
	 6. Institute a monitoring programme to detect alien invasive species early, before they become established and, in the case of weeds, before the release of seeds. Once detected, an eradication/control programme should be implemented to ensure that the species' do not spread to surrounding natural ecosystems. 		
Exotic/Alien vegetation – Site Specific	 An Invasive Alien Plant Management Plan must be compiled and implemented. This should regularly be updated to reflect the annual changed in IAP composition. The footprint area of the construction should be kept to a minimum. The footprint area must be clearly demarcated to avoid unnecessary 	Construction phase	Environmental Liaison Officer/ Principal Contractor

POTENTIAL ENVIRONMENTAL	RECOMMENDED MITIGATION MEASURES			
IMPACT DURING CONSTRUCTION (NATURE OF THE IMPACT)	Management and mitigation measures	Timeframe	Responsibility	
	disturbances to adjacent areas. Footprints of the roads must be kept to prescribed widths.			
	 3. Waste management must be a priority and all waste must be collected and stored adequately. It is recommended that all waste be removed from site on a weekly basis to prevent rodents and pests entering the site. A 			
	location specific waste management plan must be put in place to limit the presence of rodents and pests and waste must not be allowed to enter surrounding areas.			
	4. A pest control plan must be put in place and implemented; it is imperative that poisons not be used to control pests due to the likely occasional presence of SCC.			
	Fauna			
Protection of fauna on site	1. Demarcation of sensitive areas must be verified on site by the ECO prior to construction activities starting.	Construction and Operational phase	Environmental Liaison Officer	
	 Use of appropriate construction techniques. No trapping or snaring to fauna on the construction site should be allowed. 			
	 No faunal species must be disturbed, trapped, hunted or killed by maintenance staff during any routine maintenance at the development. 			
	5. Where holes for poles pose a risk to animal safety, they should be adequately cordoned off to prevent animals falling in and getting trapped and/or injured. This could be prevented by the constant excavating and backfilling during planting of the poles along the lines.			
	 6. Poisons for the control of problem animals should rather be avoided since the wrong use thereof can have disastrous consequences for birds of prey. The use of poisons for the control of rats, mice or other vermin should 			
	only be used after approval from an ecologist.7. Limit pesticide use to non-persistent, immobile pesticides and apply in			
	accordance with label and application permit directions and stipulations for terrestrial and aquatic applications.8. During construction, sensitive habitats must be avoided by construction			

POTENTIAL ENVIRONMENTAL	RECOMMENDED MITIGATION MEASURES				
IMPACT DURING CONSTRUCTION (NATURE OF THE IMPACT)	Management and mitigation measures	Timeframe	Responsibility		
	vehicles and equipment, wherever possible, to reduce potential impacts.				
	Only necessary damage must be caused and, for example, unnecessary				
	driving around in the veld or bulldozing natural habitat must not take				
	place.				
	9. Any excess or waste material or chemicals should be removed from the				
	site and discarded in an environmentally friendly way. The ECO should				
	enforce this rule rigorously.				
	10. Hazardous chemicals to be stored on an impervious surface protected				
	from rainfall and storm water run-off.				
	11. Spill kits should be on-hand to deal with spills immediately.				
	12. All vehicles should be inspected for oil and fuel leaks on a regular basis.				
	Vehicle maintenance yards on site should make provision for drip trays				
	that will be used to capture any spills. Drip trays should be emptied into a				
	holding tank and returned to the supplier.				
	13. No staff should be accommodated on the site. If practical, construction				
	workers should stay in one of the nearby villages and transported daily to				
	the site.				
	14. The ECO should regularly inspect the site, including storage facilities and				
	compounds and eradicate any invasive or exotic plants and animals.				
	15. Maintain proper firebreaks around the entire development footprint.				
	16. Educate construction workers regarding risks and correct disposal of				
	cigarettes.				
	17. More fauna is normally killed the faster vehicles travel. A speed limit				
	should be enforced (preferably 20 km/hour). It can be considered to install				
	speed bumps in sections where the speed limit tends to be disobeyed.				
	(speed limits will also lessen the probability of road accidents and their				
	negative consequences).				
	18. Travelling at night should be avoided or limited as much as possible.				
	19. Outside lighting should be designed and limited to minimize impacts on				
	fauna. All outside lighting should be directed away from highly sensitive				

POTENTIAL ENVIRONMENTAL		RECOMMENDED MITIGATION MEASU	RES	ES		
IMPACT DURING CONSTRUCTION (NATURE OF THE IMPACT)		Management and mitigation measures	Timeframe	Responsibility		
		areas. Fluorescent and mercury vapor lighting should be avoided, and				
		sodium vapor (green/red) lights should be used wherever possible.				
Protection of fauna on site – Site	1.	A qualified environmental control officer must be on site when activities	Construction and	Environmental		
Specific		begin. A site walk through is recommended by a suitably qualified	Operational phase	Liaison Officer		
		ecologist prior to any activities taking place and any SSC or protected				
		species should be noted. In situations where these species are observed				
		and must be removed, the proponent may only do so after the required				
		permission/permits have been obtained in accordance with national and				
		provincial legislation. In the abovementioned situation the development				
		and implementation of a search, rescue and recovery program is				
		suggested for the protection of these species. Should animals not move				
		out of the area on their own relevant specialists must be contacted to				
		advise on how the species can be relocated.				
	2.	Clearing and disturbance activities must be conducted in a progressive				
		linear manner, always outwards and away from the centre of the PAOI				
		and over several days, so as to provide an easy escape route for all small				
		mammals and herpetofauna.				
	3.	The areas to be disturbed must be specifically and responsibly demarcated				
		to prevent the movement of staff or any individual into the surrounding				
		environments, signs must be put up to enforce this.				
	4.	The duration of the activities should be minimized to as short a term as				
		possible, to reduce the period of disturbance on fauna.				
	5.	Noise must be kept to an absolute minimum during the evenings and at				
		night to minimize all possible disturbances to reptile species and nocturnal				
		mammals.				
	6.	No trapping, killing, or poisoning of any wildlife is to be allowed and Signs				
		must be put up to enforce this. Monitoring must take place in this regard.				
	7.	Outside lighting should be designed and limited to minimize impacts on				
		fauna. All outside lighting should be directed away from any sensitive				
		areas. Fluorescent and mercury vapor lighting should be avoided, and				

POTENTIAL ENVIRONMENTAL	RECOMMENDED MITIGATION MEASURE	ES	
IMPACT DURING CONSTRUCTION (NATURE OF THE IMPACT)	Management and mitigation measures	Timeframe	Responsibility
	sodium vapor (green/red) lights should be used wherever possible.		
	8. All construction and maintenance motor vehicle operators should undergo		
	an environmental induction that includes instruction on the need to		
	comply with speed limits, to respect all forms of wildlife. Speed limits		
	must be enforced to ensure that road killings and erosion is limited.		
	9. Schedule activities and operations during least sensitive periods, to avoid		
	migration, nesting, and breeding seasons.		
	10. Any holes/deep excavations must be dug and planted in a progressive		
	manner and shouldn't be left open overnight. Should any holes remain		
	open overnight they must be properly covered temporarily to ensure that		
	no small fauna species fall in, and subsequently inspected prior to		
	backfilling.		
	11. Fencing mitigations:		
	- Top 2 strands must be smooth wire		
	- Routinely re-tension loose wires		
	- Minimum 30cm between wires		
	Place markers on fences		
	12. Wildlife-permeable fencing with holes large enough for mongoose and		
	other smaller mammals should be installed every 50m, the holes must not		
	be placed in the fence where it is next to a major road as this will increase		
	road killings in the area.		
	13. Use environmentally friendly cleaning and dust suppressant products.		
	14. Once the development layout has been confirmed, the footprint area		
	must be fenced off appropriately in segments pre-construction to allow		
	animals to move or be moved out of these areas before breaking ground		
	activities occur. Construction activities must take place systemically and		
	the perimeter fence should not be completed (i.e., leaving sections		
	unfenced to allow fauna to escape) until systematic clearing is completed.		
	Drilling etc. should start one side of the site and progress towards the		
	section of the site where fences are incomplete (away from the center of		

POTENTIAL ENVIRONMENTAL	RECOMMENDED MITIGATION MEASU	RES	
IMPACT DURING CONSTRUCTION (NATURE OF THE IMPACT)	Management and mitigation measures	Timeframe	Responsibility
	the PAOI)		
	Avifauna		
Identify actual impacts on avifauna and any additional mitigation measures required – Site Specific	 A Post-construction monitoring plan is developed by an avifaunal specialist in line with Best Practice Guidelines applicable at the time of commencement of the operational phase. Post-construction monitoring, according to this plan must commence as soon as the facility becomes operational. Any additional mitigation measures recommended in the post- construction monitoring reports by the avifaunal specialist must be implemented. 	Design / pre- construction, construction, operation and decommissioning phases	Developer's Project Manager
	 All SCC fatalities must be photographed, recorded and identified (with the assistance of an avifaunal specialist if required). and reported to Birdlife SA energy@birdlife.co.za. 		
Destruction, degradation and fragmentation of surrounding habitats	 Pre-construction environmental induction for all construction staff on site to ensure that basic environmental principles are adhered to. This includes awareness of no littering, appropriate handling of pollution and chemical spills, avoiding fire hazards, remaining within demarcated construction areas etc; 	Construction and operational phase	Environmental Liaison Officer / Contractor / Construction Manager
	 All solid waste must be managed in accordance with a Solid Waste Management Plan. Recycling is encouraged; All construction activities and roads to be within the clearly defined and 		
	 demarcated areas; 4. Temporary laydown areas must be clearly demarcated and rehabilitated with indigenous vegetation subsequent to end of use; 		
	 Appropriate dust control measures to be implemented; Suitable sanitary facilities to be provided for construction staff as per the guidelines in Health and Safety Act; 		
	 Cement must be mixed in a designated area on a liner away from water sources and buffers and that successful rehabilitation of the construction areas can take place; 		

POTENTIAL ENVIRONMENTAL	RECOMMENDED MITIGATION MEASURES			
IMPACT DURING CONSTRUCTION (NATURE OF THE IMPACT)	Management and mitigation measures	Timeframe	Responsibility	
	8. All hazardous materials, if any, must be stored in the appropriate manner to prevent contamination of the site. Any accidental chemical, fuel and oil spills that occur at the site should be cleaned up in the appropriate manner.			
Displacement/emigration of avifauna community (including SCC) due to noise pollution	 Construction activity should be restricted to daylight hours, as nocturnal species are highly dependent on sound and/or vocalisations for behavioural processes. However, low impact and low noise construction activities with minimal light might be considered during night time All construction vehicles must adhere to a speed limit of maximum 20 km/h to avoid collisions. Appropriate speed control measures and signs must be erected; and 	Construction and operational phase	Environmental Liaison Officer / Contractor / Construction Manager	
Direct mortality from increased vehicle and heavy machinery traffic	 All personnel must undergo environmental induction with regards to awareness about speed limits and roadkill; and All construction vehicles must adhere to a speed limit of maximum 20 km/h to avoid collisions. Appropriate speed control measures and signs must be erected 	Construction and operational phase	Environmental Liaison Officer / Contractor / Construction Manager	
	Air Quality	L		
Dust control measures	 Wheel washing and damping down of un-surfaced and un-vegetated areas. Retention of vegetation where possible will reduce dust travel. Clearing activities must only be done during agreed working times and permitting weather conditions to avoid drifting of sand and dust into neighbouring areas. Damping down of all exposed soil surfaces with a water dowser or sprinklers when necessary to reduce dust. The Contractor shall be responsible for dust control on site to ensure no nuisance is caused to the neighbouring communities. Any complaints or claims emanating from the lack of dust control shall be attended to immediately by the Contractor. Any dirt roads that are utilised by the workers must be regularly 	Construction phase	Environmental Liaison Officer	

POTENTIAL ENVIRONMENTAL	RECOMMENDED MITIGATION MEASURES			
IMPACT DURING CONSTRUCTION (NATURE OF THE IMPACT)	Management and mitigation measures	Timeframe	Responsibility	
	maintained to ensure that dust levels are controlled.			
	8. Ensure that vehicles used to transport sand and building materials are			
	fitted with tarpaulins or covers.			
	9. A speed limit should be enforced on dirt roads (preferably 20 km/h).			
	10. Implement standard dust control measures, including periodic spraying			
	(frequency will depend on many factors including weather conditions, soi	1		
	composition and traffic intensity and must thus be adapted on an on-			
	going basis) of construction areas and access roads, and ensure that these	2		
	are continuously monitored to ensure effective implementation.			
Dust Control Measures – Site Specific	1. Dust-reducing mitigation measures must be put in place and must be			
	strictly adhered to. This includes the wetting of exposed soft soil surfaces			
	2. No non-environmentally friendly suppressants may be used as this could			
	result in the pollution of water sources.			
Odour control	3. Regular servicing of vehicles in order to limit gaseous emissions.	Pre-construction	Environmental	
	4. Regular servicing of onsite toilets to avoid potential odours.	and construction	Liaison Officer	
Rehabilitation	1. The Contractor should commence rehabilitation of exposed soil surfaces	Pre-construction	Environmental	
	as soon as practical after completion of earthworks.	and construction	Liaison Officer	
Fire prevention	1. No open fires shall be allowed on site under any circumstance.	Pre-construction,	Environmental	
	2. No firewood or kindling may be collected from the site or the surrounds,	construction and	Liaison Officer	
	without explicit approval from the ECO.	operation		
	3. The Contractor must always have operational fire-fighting equipment			
	available on site. The level of firefighting equipment must be assessed an	d		
	evaluated through a typical risk assessment process. All staff should be			
	trained in firefighting and how to use the fire-fighting equipment.			
	4. The contractor should enter an agreement with the local farmers before			
	the construction phase that any damages or losses during the constructio	n		
	phase related to the risk of fire and that are created by staff during the			
	construction phase, are borne by the contractor.			
Risk of potential veld fires – Site	1. A firebreak should be implemented during the construction phase. The	Construction and	Principal Contractor	
Specific	firebreak should be controlled and implemented around the perimeters c	f Operational phase		

POTENTIAL ENVIRONMENTAL	RECOMMENDED MITIGATION MEASURES			
IMPACT DURING CONSTRUCTION (NATURE OF THE IMPACT)	Management and mitigation measures	Timeframe	Responsibility	
	 the project site. Adequate fire-fighting equipment should be provided and readily available on site and all staff should be trained in firefighting and how to use the fire-fighting equipment. No staff (except security) should be accommodated overnight on site and the contractor should ensure that no open fires are allowed on site. The use of cooking or heating implements should only be used in designated areas. Contractors need to ensure that any construction related activities that might pose potential fire risks, are done in the designated areas where it is also managed properly. Precautionary measures need to be taken during high wind conditions or during the winter months when the fields are dry. The project will adhere to the National Forest and Veld Fires act and the fire management plan. It is recommended that the project proponent join 			
	the local fire association Noise and Vibrations			
Mitigation of noise and vibrations	 Noise and Vibrations The construction phase must aim to adhere to the relevant noise regulations and limit noise to within standard working hours in order to reduce disturbance of dwellings in close proximity to the development. Construction site yards, workshops, concrete batching plants, and other noisy fixed facilities should be located away from noise sensitive areas. Once the proposed final layouts are made available by the Contractor(s), the sites must be evaluated in detail and specific measures designed into the system. Truck traffic should be routed away from noise sensitive areas, where possible. Noise levels must be kept within acceptable limits. Noisy operations should be combined so that they occur where possible at the same time. 	Pre-construction and construction	Environmental Liaison Officer	

POTENTIAL ENVIRONMENTAL	RECOMMENDED MITIGATION MEASUR	ES	
IMPACT DURING CONSTRUCTION (NATURE OF THE IMPACT)	Management and mitigation measures	Timeframe	Responsibility
	6. Construction activities are to be contained to reasonable hours during the		
	day and early evening. Night-time activities near noise sensitive areas should not be allowed.		
	7. Construction workers to wear necessary ear protection gear.		
	8. Noise from labourers must be controlled.		
	9. Noise suppression measures must be applied to all construction		
	equipment. Construction equipment must be kept in good working order and where appropriate fitted with silencers which are kept in good working order. Should the vehicles or equipment not be in good working order, the Contractor may be instructed to remove the offending vehicle		
	 or machinery from site. 10. The Contractor must take measures to discourage labourers from loitering in the area and causing noise disturbance. Where possible labour shall be transported to and from the site by the Contractor or his Sub-Contractors by the Contractors own transport. 		
	 Implementation of enclosure and cladding of processing plants. Applying regular and thorough maintenance schedules to equipment and processes. An increase in noise emission levels very often is a sign of the imminent mechanical failure of a machine. 		
	 Limit noise generating activities to normal daylight working hours and avoid weekends and public holidays. 		
	14. The movement of heavy vehicles associated with the construction phase should be timed to avoid weekends, public holidays, and holiday periods where feasible.		
	15. All vehicles must be road-worthy, and drivers must be qualified and made aware of the potential road safety issues and need for strict speed limits.		
	 Communication, complaints, and grievance channels must be implemented, and contact details of the CLO must be provided to the local community in the study area. 		
	17. If generators are to be used these must be soundproofed. Plant		

POTENTIAL ENVIRONMENTAL	RECOMMENDED MITIGATION MEASU	RES	
IMPACT DURING CONSTRUCTION (NATURE OF THE IMPACT)	Management and mitigation measures	Timeframe	Responsibility
	equipment such as generators must be kept in good operating order and		
	where appropriate have effective noise control.		
	18. During construction care should be taken to ensure that noise from		
	construction vehicles and plant equipment does not intrude on the		
	surrounding residential areas. Plant equipment such as generators,		
	compressors, concrete mixers as well as vehicles should be kept in good		
	operating order and where appropriate have effective exhaust mufflers.		
	19. Gravel roads used during construction of the plant should be kept in good		
	order. Corrugations and drainage ruts should not be allowed to develop as		
	these can contribute to mechanical rattling and banging noise on vehicles		
	traversing these roads.		
	20. Movement of heavy construction vehicles through residential areas		
	should be timed to avoid peak morning and evening traffic periods. In		
	addition, movement of heavy construction vehicles through residential		
	areas should not take place over weekends.		
	21. Ensure all vehicles are road worthy, drivers are qualified and are aware of		
	potential noise issue.		
	22. A grievance mechanism should be implemented.		
Nuisance Impacts (Noise and Dust) –	1. The movement of heavy vehicles associated with the construction phase	Construction phase	Principal Contractor
Site Specific	should be timed to avoid weekends, public holidays, and holiday periods		and Environmental
	where feasible.		Liaison Officer
	2. Dust suppression measures must be implemented for heavy vehicles such		
	as wetting of gravel roads on a regular basis and ensuring that vehicles		
	used to transport sand and building materials are fitted with tarpaulins or		
	covers.		
	3. Ensure all vehicles are road worthy, drivers are qualified and are made		
	aware of the potential noise and dust issues.		
	1. A CLO should be appointed, and a grievance mechanism implemented.		
	Energy Use		
The use of energy and actions that	1. Energy saving lighting must be implemented across the board.	Construction phase	Environmental

POTENTIAL ENVIRONMENTAL		RECOMMENDED MITIGATION MEASU	RES	
IMPACT DURING CONSTRUCTION (NATURE OF THE IMPACT)		Management and mitigation measures	Timeframe	Responsibility
need to be implemented during	2.	Minimal lighting, while maintaining health and safety regulations, must be		Liaison Officer
construction		kept on during the night operations.		
	3.	Equipment not in use must be switched off and unplugged to save on		
		unnecessary energy costs.		
		Employment		
Labour / employment opportunities	1.	The use of labour-intensive construction measures should be used where	Construction phase	Principal Contractor
		appropriate.		
	2.	Where feasible, training and skills development programmes should be		
		initiated prior to the commencement of the construction phase.		
	3.	No informal vending stations may be allowed on or near the construction		
		site.		
	4.	The Developer and the contractor(s) should, in consultation with		
		representatives from the contractor, develop a code of conduct for the		
		construction phase. The code should identify which types of behaviour		
		and activities are not acceptable. Construction workers in breach of the		
		code should be dismissed. All dismissals must comply with the South		
		African labour legislation.		
	5.	A database of local companies, specifically Historically Disadvantaged		
		Individuals (HDIs) which qualify as potential service providers (e.g.,		
		construction companies, security companies, catering companies, waste		
		collection companies, transportation companies etc.) should preferably be		
		created and companies listed thereon should be invited to bid for project-		
		related work where applicable.		
	6.	A local employment policy should preferably be adopted to maximise		
		opportunities made available to the local labour force.		
	7.	Labour should be sourced from the local labour pool, and only if the		
		necessary skills are unavailable should labour be sourced from (in order of		
		preference) the greater Moqhaka LM, Fezile Dabi DM, Free State Province,		
		South Africa, or elsewhere.		
	8.	Where feasible, training and skills development programmes should be		

POTENTIAL ENVIRONMENTAL	RECOMMENDED MITIGATION MEASURES			
IMPACT DURING CONSTRUCTION (NATURE OF THE IMPACT)	Management and mitigation measures	Timeframe	Responsibility	
	 initiated prior to the commencement of the construction phase. 9. As with the labour force, suppliers should also as far as possible be sourced locally. 10. Local procurement is encouraged along with engagement with local authorities and business organisations to investigate the possibility of procurement of construction materials, goods and products from local suppliers where feasible. 			
Labour / employment opportunities – Site Specific	 A local employment policy should be adopted to maximise opportunities made available to the local labour force. Labour should be sourced from the local labour pool as far as possible, and only if the necessary skills aren't available should labour be sourced from (in order of preference) the greater Moqhaka LM, Lejweleputswa DM, Free State Province South Africa, or elsewhere. Where feasible, training and skills development programmes should be initiated prior to the commencement of the construction phase. As with the labour force, suppliers should also as far as possible be sourced locally. Where feasible, local contractors that are compliant with Broad-Based Black Economic Empowerment (B-BBEE) criteria should be used. The recruitment selection process should seek to promote gender equality and the employment of women wherever possible. 	Construction phase	Principal Contractor	
Economic Multiplier Effect – Site Specific	 It is recommended that a local procurement policy is adopted to maximise the benefit to the local economy. A database of local companies, specifically Historically Disadvantaged Individuals (HDIs) which qualify as potential service providers (e.g., construction companies, security companies, catering companies, waste collection companies, transportation companies etc.) should be created (or sourced from the local Municipality, where available) and companies listed thereon should be invited to bid for project-related work where applicable. 	Construction phase	Principal Contractor	

POTENTIAL ENVIRONMENTAL IMPACT DURING CONSTRUCTION (NATURE OF THE IMPACT)	RECOMMENDED MITIGATION MEASURES		
	Management and mitigation measures	Timeframe	Responsibility
	 Local procurement is encouraged along with engagement with local authorities and business organisations to investigate the possibility of procurement of construction materials, goods and products from local suppliers where feasible 		
Shared Infrastructure – Site Specific	 The project would contribute to an upgrade in the shared infrastructure of the Moqhaka LM as well as in the maintenance of this infrastructure. The Moqhaka LM would be encouraged to participate in this maintenance and upgrade where it would be feasible for them to be involved– A database of local companies, specifically Historically Disadvantaged Individuals (HDIs) which qualify as potential service providers (e.g., construction companies, security companies, catering companies, waste collection companies, transportation companies etc.) should be created (or sourced from the local Municipality, where available) and companies listed thereon should be invited to bid for project-related work where applicable and this would include the maintenance of this shared infrastructure. 	Construction phase	Principal Contractor
Potential Loss of Productive Farmland – Site Specific	 The proposed site for the Utopia Solar PV 1 needs to be fenced off prior to the construction phase and all construction related activities should be confined in this fenced off area. Livestock grazing on the proposed development footprint area need to be relocated. All affected areas outside the development footprint, which are disturbed during the construction phase, need to be and should be continuously monitored by the Environmental Control Officer (ECO). Implement, manage and monitor a grievance mechanism for the recording and management of social issues and complaints. Mitigation measures from the Agricultural and Soil Report, should also be implemented. 	Construction phase	Principal Contractor
Influx of Job Seekers – Site Specific	 Develop and implement a local procurement policy which prioritises "locals first", as far as possible to prevent the movement of people into 	Construction phase	Principal Contractor

POTENTIAL ENVIRONMENTAL	RECOMMENDED MITIGATION MEASU	IRES	
IMPACT DURING CONSTRUCTION (NATURE OF THE IMPACT)	Management and mitigation measures	Timeframe	Responsibility
	 the area in search of work. Engage with local community representatives prior to construction to facilitate the adoption of the locals first procurement policy. Provide transportation for workers to ensure workers can easily access their place of employment and do not need to move closer to the project site. As far as possible working hours should be kept between daylight hours during the construction phase, and / or as any deviation that is approved by the relevant authorities. Compile and implement a grievance mechanism. Appoint a Community Liaison Officer (CLO) to assist with the procurement of local labour. Prevent the recruitment of workers at the project site. Implement, manage and monitor a grievance mechanism for the recording and management of social issues and complaints. Establish clear rules and regulations for access to the proposed site. Appoint a security company and implement appropriate security procedures to ensure that workers do not remain onsite after working hours. Inform local community organisations and policing forums of construction times and the duration of the construction phase. Establish procedures for the construction phase. 		
Safety and Security – Site Specific	 construction site. 1. Working hours should be kept within daylight hours during the construction phase, and / or as any deviation that is approved by the relevant authorities. 2. Provide transportation for workers to prevent loitering within or near the project site outside of working hours. 	Construction phase	Principal Contractor
	3. The perimeter of the construction site should be appropriately secured to prevent any unauthorised access to the site. The fencing of the site should		

POTENTIAL ENVIRONMENTAL	RECOMMENDED MITIGATION MEASURES		
IMPACT DURING CONSTRUCTION (NATURE OF THE IMPACT)	Management and mitigation measures	Timeframe	Responsibility
	be maintained throughout the construction period.		
	4. The appointed EPC Contractor must appoint a security company to ensure		
	appropriate security procedures and measures are implemented.		
	5. Access in and out of the construction site should be strictly controlled by a		
	security company appointed to the project.		
	6. A CLO should be appointed as a grievance mechanism. A method of		
	communication should be implemented whereby procedures to lodge		
	complaints are set out for the local community to express any complaints		
	or grievances with the construction process.		
	7. The EPC Contractor should implement a stakeholder management plan to		
	address neighbouring farmer concerns regarding safety and security.		
	8. The project proposed must prepare and implement a Fire Management		
	Plan; this must be done in conjunction with surrounding landowners.		
	9. The EPC Contractor must prepare a Method Statement derived from the		
	fire prevention and management.		
Living and Movement Patterns – site	1. All vehicles must be road worthy, and drivers must be qualified, obey	Construction phase	Principal Contractor
specific	traffic rules, follow speed limits and be made aware of the potential road		
	safety issues.		
	2. Heavy vehicles should be inspected regularly to ensure their road		
	worthiness.		
	3. Provision of adequate and strategically placed traffic warning signs, that		
	have to be maintained for the duration of the construction phase, and		
	control measures along the gravel road to warn road users of the		
	construction activities taking place for the duration of the construction		
	phase. Warning signs must be always visible, especially at night.		
	4. Implement penalties for reckless driving to enforce compliance to traffic		
	rules.		
	5. As far as possible avoid heavy vehicle activity during "peak" hours (when		
	children are taken to school, or people are driving to work).		
	6. The developer and EPC Contractor must ensure that all fencing along		

POTENTIAL ENVIRONMENTAL	RECOMMENDED MITIGATION MEASURES		
IMPACT DURING CONSTRUCTION (NATURE OF THE IMPACT)	Management and mitigation measures	Timeframe	Responsibility
	 access roads is maintained in the present condition or repaired if disturbed due to construction activities 7. The developer and EPC Contractor must ensure that the roads utilised for construction activities are either maintained in the present condition or upgraded if disturbed due to construction activities. 8. The EPC Contractor must ensure that damage / wear and tear caused by construction related traffic to the access roads is repaired before the completion of the construction phase. 9. A method of communication must be implemented whereby procedures to lodge complaints are set out for the local community to express any complaints or grievances with the construction process. 		
Effective communication	 10. Before construction commences, representatives from the local municipality, community leaders, community-based organisations and the surrounding landowners, should be informed of the details of the contractors, size of the workforce and construction schedules. 	Pre-construction phase	Developer
Recruitment plan	 Recruitment must comply with national employment and labour laws. Where reasonable and practical, the Developer's service providers should appoint local contractors and implement a 'locals first' policy, especially for semi and low-skilled job categories. The Project Manager must ensure that all staff working on the proposed project is in possession of a South African Identity Card or a relevant work permit. Ensure adequate advertising in the project community areas, local papers for skilled labour. Local community leaders must be utilised to source labour. The recruitment process must be equitable and transparent. A concerted effort must be made to guard against nepotism and/or any form of favouritism during the process. The recruitment of skilled labour must follow standard advertising process in national newspapers and interview-based selection. 	Construction phase	Principal Contractor

POTENTIAL ENVIRONMENTAL	RECOMMENDED MITIGATION MEASURES		
IMPACT DURING CONSTRUCTION (NATURE OF THE IMPACT)	Management and mitigation measures	Timeframe	Responsibility
	8. Record of official complaints by employees to authorities i.e., Labour and		
	Social Security.		
	9. As far as possible local contractors that are compliant with Broad-Based		
	Black Economic Empowerment (B-BBEE) criteria should be used.		
	10. Where feasible, training and skills development programmes for locals		
	should be initiated prior to the initiation of the construction phase.		
	11. The recruitment selection process should seek to promote gender equality		
	and the employment of women wherever possible.		
	12. Establish and maintain a healthy worker-management relationship.		
	13. Suppliers should as far as possible be sourced locally.		
Enhancement of opportunities for	1. A database of local companies, specifically Historically Disadvantaged	Construction phase	Principal Contractor
businesses and service providers	Individuals (HDIs) which qualify as potential service providers (e.g.,		
	construction companies, security companies, catering companies, waste		
	collection companies, transportation companies etc.) should be created		
	and companies listed thereon should be invited to bid for project related		
	work where applicable.		
	2. Local procurement is encouraged along with engagement with local		
	authorities and business organisations to investigate the possibility of		
	procurement of construction materials, goods and products from local		
	suppliers where feasible.		
	Occupational Health and Safety		
Work safety	1. All staff should undergo a general health and safety induction and	Construction phase	Principal Contractor
	simplified environmental awareness training.		and Environmental
	2. Implementation of safety measures, work procedures and first aid must		Liaison Officer
	be implemented on site.		
	3. Workers should be thoroughly trained in using potentially dangerous		
	equipment.		
	4. Contractors must ensure that all equipment is maintained in a safe		
	operating condition.		
	5. A safety officer must be appointed.		

POTENTIAL ENVIRONMENTAL IMPACT DURING CONSTRUCTION (NATURE OF THE IMPACT)	RECOMMENDED MITIGATION MEASURES		
	Management and mitigation measures	Timeframe	Responsibility
	6. A record of health and safety incidents must be kept on site.		
	7. Any health and safety incidents must be reported to the Project Manager immediately.		
	8. First aid facilities must be available on site at all times and a number of		
	employees trained to carry out first aid procedures.		
	9. Workers have the right to refuse work in unsafe conditions.		
	10. The Contractor shall take all the necessary precautions against the		
	spreading of disease such as measles, foot and mouth, etc.		
	11. A record shall be kept of drugs administered or precautions taken and the		
	time and dates when this was done. This can then be used as evidence in		
	court should any claims be instituted against The Developer or the		
	Contractor.		
	12. The Contractor must ensure that all construction workers are well		
	educated about HIV/AIDS and the risks surrounding this disease. The		
	location of the local clinic where more information and counselling are		
	offered must be indicated to workers.		
	13. Material stockpiles or stacks must be stable and well secured to avoid		
	collapse and possible injury to site workers/local residents.		
	14. The contractor should provide transport to and from the site on a daily		
	basis for low and semi-skilled construction workers. This will enable the		
	contactor to effectively manage and monitor the movement of		
	construction workers on and off the site.		
	15. Where necessary, the contractors should make the necessary		
	arrangements to enable low and semi-skilled workers from outside the		
	area to return home over weekends and/ or on a regular basis. This would		
	reduce the risk posed to local family structures and social networks.		
	16. It is recommended that no construction workers, with the exception of		
	security personnel, should be permitted to stay over-night on the site.		
Work facilities	1. Eating areas should be regularly serviced and cleaned to ensure the	Construction phase	Principal Contractor
	highest possible standards of hygiene and cleanliness.		and Environmental

POTENTIAL ENVIRONMENTAL	RECOMMENDED MITIGATION MEASU	IRES	
IMPACT DURING CONSTRUCTION (NATURE OF THE IMPACT)	Management and mitigation measures	Timeframe	Responsibility
			Liaison Officer
Management of construction site and construction workers	 All construction vehicles must adhere to clearly defined and demarcated roads. No driving outside of the development boundary must be permitted. 	Construction phase	Principal Contractor and Environmental Liaison Officer
	 The siting of the construction equipment camp/s must take cognisance of any sensitive areas identified in the EIA Report. The location of this construction equipment camp/s must be approved by the project Environmental Liaison Officer. Practical phased development and vegetation clearing must be practiced so that cleared areas are not left un-vegetated and vulnerable to erosion 		
	for extended periods of time.4. Road borders must be regularly maintained to ensure that vegetation remains short to serve as an effective firebreak.		
	 Rehabilitate all disturbed areas at the construction equipment camp as soon as construction is complete within an area. Ensure waste storage facilities are maintained and emptied on a regular basis. 		
	 Ensure that all personnel have the appropriate level of environmental awareness and competence to ensure continued environmental due diligence and on-going minimisation of environmental harm. This can be achieved through the provision of appropriate environmental awareness training to all personnel. Records of all training undertaken must be kept. 		
	 Ensure compliance with all national, regional and local legislation with regard to the storage, handling and disposal of hydrocarbons, chemicals, solvents and any other harmful and hazardous substances and materials. 		
	 Ensure ablution facilities are appropriately maintained. Ablutions must be cleaned regularly and associated waste disposed of at a registered/permitted waste disposal site. Temporary ablutions must be removed from site when construction is completed. Cooking and eating of meals must take place in a designated area. No 		

POTENTIAL ENVIRONMENTAL	RECOMMENDED MITIGATION MEASURES		
IMPACT DURING CONSTRUCTION (NATURE OF THE IMPACT)	Management and mitigation measures	Timeframe	Responsibility
	fires are allowed on site. No firewood or kindling may be gathered from		
	the site or surrounds.		
	11. All litter must be deposited in a clearly marked, closed, animal-proof		
	disposal bin in the construction area. Particular attention needs to be paid to food waste.		
	12. A Method Statement should be compiled for the management of pests		
	and vermin within the site, specifically relating to the canteen area if applicable.		
	13. No disturbance of flora or fauna must be undertaken outside of the demarcated construction area/s.		
	14. Workers must be aware of the importance of not polluting rivers or		
	wetlands (especially those located outside of the project site) and the		
	significance of not undertaking activities that could result in such		
	pollution, and this awareness must be promoted throughout the construction phase.		
	15. Contractors must ensure that all workers are informed at the outset of the		
	construction phase of the conditions contained on the Code of Conduct,		
	specifically consequences of stock theft and trespassing on adjacent		
	farms.		
	16. On completion of the construction phase, all construction workers must		
	leave the site within one week of their contract ending.		
Hazardous substances	1. The siting of the construction equipment camp/s must take cognisance of	Construction phase	Principal Contractor
	any sensitive areas identified in the EIA Report. The location of this		and Environmental
	construction equipment camp/s must be approved by the project EO.		Liaison Officer
Machine and equipment	1. As far as possible, minimise vegetation clearing and levelling for	Construction phase	Principal Contractor
	equipment storage areas.		and Environmental
			Liaison Officer
Fitness for work	1. Practical phased development and vegetation clearing must be practiced	Construction phase	Principal Contractor
	so that cleared areas are not left un-vegetated and vulnerable to erosion		and Environmental
	for extended periods of time.		Liaison Officer

POTENTIAL ENVIRONMENTAL IMPACT DURING CONSTRUCTION (NATURE OF THE IMPACT)	RECOMMENDED MITIGATION MEASU	IRES	
	Management and mitigation measures	Timeframe	Responsibility
Travel and remote site health	 Road borders must be regularly maintained to ensure that vegetation remains short to serve as an effective firebreak. An emergency fire plan must be developed with emergency procedures in the event of a fire. 	Construction phase	Principal Contractor and Environmental Liaison Officer
Protective gear	 Rehabilitate all disturbed areas at the construction equipment camp as soon as construction is complete within an area. 	Construction phase	Principal Contractor and Environmental Liaison Officer
Site safety	 Ensure waste storage facilities are maintained and emptied on a regular basis. 	Construction phase	Principal Contractor and Environmental Liaison Officer
Construction equipment safety	 All equipment used for construction, including drills, TLB's must be in good working order with up-to-date maintenance records. 	Construction phase	Principal Contractor and Environmental Liaison Officer
Procedure in the event of a petrochemical spill	 A spill kit needs to be kept on site to address any unforeseen spillages. The individual responsible for or who discovers the petrochemical spill must report the incident to the Project Manager, Contractor or ECO. The problem must be assessed, and the necessary actions required will be undertaken. The immediate response must be to contain the spill. The source of the spill must be identified, controlled, treated or removed wherever possible. 	Construction phase	Principal Contractor and Environmental Liaison Officer
Fire management	 All construction staff must be trained in fire hazard control and firefighting techniques. All flammable substances must be stored in dry areas which do not pose an ignition risk to the said substances. Contractor to ensure that construction related activities that pose a potential fire risk, such as welding, are properly managed and are confined to areas where the risk of fires has been reduced. No open fires will be allowed on site. Smoking may only be conducted in demarcated areas. Road borders must be regularly maintained to ensure that vegetation 	Construction phase	Principal Contractor and Environmental Liaison Officer

POTENTIAL ENVIRONMENTAL	RECOMMENDED MITIGATION MEASURES		
IMPACT DURING CONSTRUCTION (NATURE OF THE IMPACT)	Management and mitigation measures	Timeframe	Responsibility
	 remain short to serve as an effective firebreak. 7. A firebreak should be implemented before the construction phase. The firebreak should be controlled and implemented around the perimeters of the project site. 8. Adequate fire-fighting equipment should be provided and readily available on site and all staff should be trained in firefighting and how to use the fire-fighting equipment. 		
	 No staff (except security) should be accommodated overnight on site and the contractor should ensure that no open fires are allowed on site. The use of cooking or heating implements should only be used in designated areas. 		
	10. Contractors need to ensure that any construction related activities that might pose potential fire risks, are done in the designated areas where it is also managed properly.		
	 Precautionary measures need to be taken during high wind conditions or during the winter months when the fields are dry. 		
	 The contractor should enter an agreement with the local farmers before the construction phase that any damages or losses during the construction phase related to the risk of fire and that are created by staff during the construction phase, are borne by the contractor. 		
Safety of surrounding residents	 All I&AP's must be notified in advance of any known potential risks associated with the construction site and the activities on it. Examples of these are: Blasting Risk to residence along haulage roads/access routes On-going communication with the affected and surrounding landowners is important to maintain during the construction and operational phases of the solar energy facility. Any issues and concerns raised should be 	Construction and operational phase	Principal Contractor and Environmental Liaison Officer
Emergency evacuation plan	addressed as far as possible in as short a timeframe as possible.1. Upon completion of the construction phase, an emergency evacuation	Construction phase	Principal Contractor

POTENTIAL ENVIRONMENTAL IMPACT DURING CONSTRUCTION (NATURE OF THE IMPACT)	RECOMMENDED MITIGATION MEASU	RES	
	Management and mitigation measures	Timeframe	Responsibility
	plan must be drawn up to ensure the safety of the staff and surrounding		and Environmental
	land users in the case of an emergency.		Liaison Officer
	2. All permanent staff must undergo safety training.		
Maintenance	1. The PV plant and surrounding areas are to be regularly maintained. A	Construction phase	Principal Contractor
	maintenance schedule must be drawn up and records of all maintenance		and Environmental
	kept.		Liaison Officer
	Security		
Security actions that need to be	1. A security company must be employed to guard the construction site and	Construction phase	Principal Contractor
implemented during construction	monitor access. This company must also be utilised for the operation		and Environmental
	phase.		Liaison Officer
	2. Unsocial activities such as consumption or illegal selling of alcohol, drug		
	utilisation or selling and prostitution on site shall be prohibited. Any		
	persons found to be engaged in such activities should receive disciplinary		
	or criminal action taken against them.		
	3. Only pre-approved staff must be permitted to stay within the staff		
	accommodation which will be provided.		
	4. Construction workers must be easily identifiable by wearing uniforms and		
	identification tags/induction cards.		
	5. The site must be fenced, where necessary to prevent any loss or injury to		
	persons during the construction phase.		
	6. No alcohol/ drugs to be present on site.		
	7. No firearms allowed on site or in vehicles transporting staff to / from site		
	(unless used by security personnel).		
	8. Construction staff are to make use of the facilities provided for them, as		
	opposed to ad-hoc alternatives (e.g. fires for cooking, the use of		
	surrounding bush as a toilet facility are forbidden).		
	9. Trespassing on private/ commercial properties adjoining the site is		
	forbidden.		
	10. Driving under the influence of alcohol is prohibited.		
	11. All employees must undergo the necessary safety training and wear the		

POTENTIAL ENVIRONMENTAL	AL RECOMMENDED MITIGATION MEASURES		
IMPACT DURING CONSTRUCTION (NATURE OF THE IMPACT)	Management and mitigation measures	Timeframe	Responsibility
	necessary protective clothing.		
	12. The site must be secured in order to reduce the opportunity for criminal		
	activity in the locality of the construction site.		
	13. Working hours should be kept within daylight hours during the		
	construction phase, and / or as any deviation that is approved by the		
	relevant authorities.		
	14. Provide transportation for workers to prevent loitering within or near the		
	project site outside of working hours.		
	15. The perimeter of the construction site should be appropriately secured to		
	prevent any unauthorised access to the site. The fencing of the site should		
	be maintained throughout the construction period.		
	16. The appointed EPC Contractor must appoint a security company to ensure		
	appropriate security procedures and measures are implemented.		
	17. Access in and out of the construction site should be strictly controlled by a		
	security company appointed to the project.		
	18. A community liaison officer (CLO) should be appointed as a grievance		
	mechanism. A method of communication should be implemented		
	whereby procedures to lodge complaints are set out for the local		
	community to express any complaints or grievances with the construction		
	process.		
	19. The EPC Contractor should implement a stakeholder management plan to		
	address neighbouring farmer concerns regarding safety and security.		
	20. The project proposed must prepare and implement a Fire Management		
	Plan; this must be done in conjunction with surrounding landowners.		
	21. The EPC Contractor must prepare a Method Statement which deals with		
	fire prevention and management.		
	Social Environment		
Social environment actions that need	1. All contact with the affected parties shall be courteous at all times. The	Construction phase	Principal Contractor
to be implemented during	rights of the affected parties shall be respected at all times.		and Environmental
construction	2. A complaints register should be kept on site. Details of complaints should		Liaison Officer

POTENTIAL ENVIRONMENTAL	AL RECOMMENDED MITIGATION MEASURES		
IMPACT DURING CONSTRUCTION (NATURE OF THE IMPACT)	Management and mitigation measures	Timeframe	Responsibility
	be incorporated into the audits as part of the monitoring process. This		
	should be in carbon copy format, with numbered pages. Any missing		
	pages must be accounted for by the Contractor.		
	3. Damage to infrastructure shall not be tolerated and any damage shall be		
	rectified immediately by the Contractor. A record of all damage and		
	remedial actions shall be kept on site.		
	4. All existing private access roads used for construction purposes, shall be		
	maintained at all times to ensure that the local people have free access to		
	and from their properties. Speed limits shall be enforced in such areas and		
	all drivers shall be sensitised to this effect.		
	5. Care must be taken not to damage irrigation equipment, lines, channels		
	and Utopia Solar PV 1 (PTY) LTD must hold contractors liable for		
	compensating farmers in full for any stock losses and/or damage to farm		
	infrastructure that can be linked to construction workers.		
	6. Contractors appointed by Utopia Solar PV 1 (PTY) LTD must ensure that all		
	workers are informed at the outset of the construction phase of the		
	conditions contained on the Code of Conduct, specifically consequences of		
	stock theft and trespassing on adjacent farms.		
	7. All vehicles must be road worthy, and drivers must be qualified, obey		
	traffic rules, follow speed limits and be made aware of the potential road		
	safety issues.		
	8. Heavy vehicles should be inspected regularly to ensure their road worthiness.		
	9. Provision of adequate and strategically placed traffic warning signs, that		
	have to be maintained for the duration of the construction phase, and		
	control measures along the S322 secondary road and various gravel farm		
	roads to warn road users of the construction activities taking place for the		
	duration of the construction phase. Warning signs must be always visible,		
	especially at night.		
	10. Implement penalties for reckless driving to enforce compliance to traffic		

POTENTIAL ENVIRONMENTAL	RECOMMENDED MITIGATION MEASU	RES	
IMPACT DURING CONSTRUCTION (NATURE OF THE IMPACT)	Management and mitigation measures	Timeframe	Responsibility
	 rules. 11. Avoid heavy vehicle activity during "peak" hours (when children are taken to school, or people are driving to work). 12. The developer and EPC Contractor must ensure that all fencing along access roads is maintained in the present condition or repaired if disturbed due to construction activities. 13. The developer and EPC Contractor must ensure that the roads utilised for construction activities are either maintained in the present condition or upgraded if disturbed due to construction activities. 14. The EPC Contractor must ensure that damage / wear and tear caused by construction related traffic to the access roads is repaired before the completion of the construction phase. 15. A method of communication must be implemented whereby procedures to lodge complaints are set out for the local community to express any complaints or grievances with the construction process. 		
Influx of people	 Ensure that employment procedures/polices are communicated to local stakeholders, especially community representative organisations and ward councillors. Have clear rules and regulations for access to the construction site to control loitering. Consult with the local SAPS to establish standard operating procedures for the control and/or removal of loiterers at the construction site. The appointed EPC Contractor must appoint a security company to ensure appropriate security procedures and measures are implemented. A CLO should be appointed as a grievance mechanism. A method of communication should be implemented whereby procedures to lodge complaints are set out for the local community to express any complaints or grievances with the construction process. The EPC Contractor should implement a stakeholder management plan to address neighbouring farmer concerns regarding safety and security. 	Construction phase	Principal Contractor and Environmental Liaison Officer

POTENTIAL ENVIRONMENTAL	RECOMMENDED MITIGATION MEASURES		
IMPACT DURING CONSTRUCTION (NATURE OF THE IMPACT)	Management and mitigation measures	Timeframe	Responsibility
	 Develop and implement a local procurement policy which prioritises "locals first" to prevent the movement of people into the area in search of work 		
	work.7. Engage with local community representatives prior to construction to facilitate the adoption of the locals first procurement policy.		
	 Provide transportation for workers (from Viljoenskroon and surrounds) to ensure workers can easily access their place of employment and do not need to move closer to the project site. 		
	 Working hours should be kept between daylight hours during the construction phase, and / or as any deviation that is approved by the relevant authorities. 		
	 Compile and implement a grievance mechanism. Appoint a Community Liaison Officer (CLO) to assist with the procurement of local labour. 		
	 Prevent the recruitment of workers at the project site. Establish clear rules and regulations for access to the proposed site. 		
	14. Inform local community organisations and policing forums of construction times and the duration of the construction phase.		
	15. Establish procedures for the control and removal of loiterers from the construction site.		
Change to municipal infrastructure	 Where possible, construction workers should be housed within the local community to reduce the possible additional strain on local resources. Contractors to supply and install infractory true possible to accord. 	Construction phase	Principal Contractor and Environmental
	 Contractors to supply and install infrastructure needed to access municipal services, e.g., water and sewerage pipelines. On site, sufficient portable services must be available (e.g., portable toilet facilities) and 		Liaison Officer
	 serviced regularly to prevent contamination. 3. The use of local labour during construction will negate the need for additional housing; therefore, contractors are again urged to make use of as much local labour as possible. 		
Integration with local communities	1. An aggressive STI and HIV/AIDS awareness campaign must be launched,	Construction phase	Principal Contractor

POTENTIAL ENVIRONMENTAL	RECOMMENDED MITIGATION MEASU	IRES	
IMPACT DURING CONSTRUCTION (NATURE OF THE IMPACT)	Management and mitigation measures	Timeframe	Responsibility
	 which is not only directed at construction workers but also at the community as a whole. 2. Local women must be empowered. This could be achieved by employing them to work on the project, which in turn would decrease their (financial) vulnerability. 3. Dust suppression measures must be implemented for heavy vehicles such as wetting of gravel roads on a regular basis and ensuring that vehicles used to transport sand and building materials are fitted with tarpaulins or covers. 4. Ensure all vehicles are road worthy, drivers are qualified and are made 		and Environmental Liaison Officer
Potential loss of productive farmland	 aware of the potential noise and dust issues. 1. The proposed site for the Utopia Solar PV 1 (PTY) LTD needs to be fenced off prior to the construction phase and all construction related activities should be confined in this fenced off area. 2. Livestock grazing on the proposed site need to be relocated. 3. All affected areas, which are disturbed during the construction phase, need to be rehabilitated prior to the operational phase and must be continuously monitored by the Environmental Control Officer (ECO). 	Construction phase	Principal Contractor
	Heritage		
Mitigation of the impact that the new development may have on potential archaeological features or finds on the site	 The contractors and workers must be notified that archaeological sites might be exposed during the construction activities. Should any heritage artefacts be exposed during excavation, work on the area where the artefacts were discovered, shall cease immediately and the Environmental Control Officer (ECO) shall be notified as soon as possible. All discoveries shall be reported immediately to a heritage practitioner so that an investigation and evaluation of the finds can be made. Acting upon advice from these specialists, the ECO will advise the necessary actions to be taken; Under no circumstances shall any artefacts be removed, destroyed or 	Construction phase	Principal Contractor and Environmental Liaison Officer

POTENTIAL ENVIRONMENTAL	RECOMMENDED MITIGATION MEASURES		
IMPACT DURING CONSTRUCTION (NATURE OF THE IMPACT)	Management and mitigation measures	Timeframe	Responsibility
	interfered with by anyone on the site; and		
	5. Contractors and workers shall be advised of the penalties associated with		
	the unlawful removal of cultural, historical, archaeological or		
	palaeontological artefacts, as set out in the NHRA, Section 51(1). A person		
	or entity, should be tasked to take responsibility for the heritage sites and		
	held accountable for any damage.		
	6. If any evidence of archaeological sites or remains (e.g., remnants of stone-		
	made structures, indigenous ceramics, bones, stone artefacts, ostrich		
	eggshell fragments, charcoal and ash concentrations), fossils or other		
	categories of heritage resources are found during the proposed		
	development, SAHRA APM Unit (Sityhilelo Ngcatsha/Phillip Hine 021 462		
	5402) must be alerted as per section 35(3) of the NHRA. Non-compliance		
	with section of the NHRA is an offense in terms of section 51(1)e of the		
	NHRA and item 5 of the Schedule.		
	7. If unmarked human burials are uncovered, the SAHRA Burial Grounds and		
	Graves (BGG) Unit (Thingahangwi Tshivhase/Mimi Seetelo 012 320 8490),		
	must be alerted immediately as per section 36(6) of the NHRA.		
	8. The following conditions apply with regards to the appointment of		
	specialists: i) If heritage resources are uncovered during the course of the		
	development, a professional archaeologist or palaeontologist, depending		
	on the nature of the finds, must be contracted as soon as possible to		
	inspect the heritage resource. If the newly discovered heritage resources		
	prove to be of archaeological or palaeontological significance, a Phase 2		
	rescue operation may be required subject to permits issued by SAHRA.		
	9. The Contractor must ensure that his workforce is aware of the necessity of		
	reporting any possible historical or archaeological finds to the ECO so that		
	appropriate action can be taken.		
	10. Any discovered artefacts shall not be removed under any circumstances.		
	The position of the find is to be marked (flag). The Principal Contractor		
	and ECO are to be notified. The ECO is to inform the Developer and the		

POTENTIAL ENVIRONMENTAL	RECOMMENDED MITIGATION MEASU	IRES	
IMPACT DURING CONSTRUCTION (NATURE OF THE IMPACT)	Management and mitigation measures	Timeframe	Responsibility
(NATURE OF THE IMPACT) Heritage – Site Specific	 Developer contacts the standby archaeologist and/or palaeontologist. 11. Any destruction of a site can only be allowed once a permit is obtained and the site has been mapped and noted. Permits shall be obtained from the SAHRA should the proposed site affect any world heritage sites or if any heritage sites are to be destroyed or altered. 12. Known sites, where applicable, should be clearly marked, so that they can be avoided during construction activities. 1. The recommended no-development buffer areas as stipulated in the Heritage Report should be adhered to. 2. A Heritage Agreement and Conservation Management Plan be developed for the ongoing management of these resources. 3. Should any buried archaeological resources or human remains or burials be uncovered during the course of development activities, work must cease in the vicinity of these finds. The South African Heritage Resources Agency (SAHRA) must be contacted immediately in order to determine an appropriate way forward 4. The HWC Chance Fossil Finds Procedure must be implemented for the duration of construction activities within the sensitive Tierberg Formation. 5. Although all possible care has been taken to identify sites of cultural importance during the investigation of the study area, it is always possible that hidden or subsurface sites could be overlooked during the assessment. If any evidence of archaeological sites or remains (e.g., remnants of stone-made structures, indigenous ceramics, bones, stone artefacts, ostrich eggshell fragments, charcoal and ash concentrations), 	Construction phase	Principal Contractor and Environmental Liaison Officer
	fossils, burials or other categories of heritage resources are found during the proposed development, work must cease in the vicinity of the find and SAHRA must be alerted immediately to determine an appropriate way forward		
Palaeontology	1. The ECO responsible for the construction phase of the solar facility should be aware of the potential for important fossil finds and the necessity to	Construction phase	Principal Contractor,

POTENTIAL ENVIRONMENTAL	RECOMMENDED MITIGATION MEASURES		
IMPACT DURING CONSTRUCTION (NATURE OF THE IMPACT)	Management and mitigation measures	Timeframe	Responsibility
	conserve them for possible professional mitigation. The ECO should		Environmental
	monitor all substantial surface clearance operations and excavations into		Liaison Officer &
	sedimentary rocks for fossil remains such as well-preserved stromatolites		Environmental
	on an on-going basis during the construction phase.		Control Officer
	2. Before any fossil material can be collected from the development site the		
	specialist involved would need to apply for a collection permit from		
	SAHRA. Fossil material must be housed in an official collection (museum		
	or university), while all reports and fieldwork should meet the minimum		
	standards for palaeontological impact studies proposed by SAHRA (2012).		
	3. Recommended mitigation of chance fossil finds during the construction		
	phase of the solar facility and associated grid connection involves		
	safeguarding of the fossils (preferably in situ) by the responsible ECO and		
	reporting of finds to SAHRA (Contact details: SAHRA, 111 Harrington		
	Street, Cape Town. PO Box 4637, Cape Town 8000, South Africa. Phone:		
	+27 (0)21 462 4502. Fax: +27 (0)21 462 4509. Web: www.sahra.org.za).		
	4. Where appropriate, judicious sampling and recording of fossil material		
	and associated geological data by a qualified palaeontologist, appointed		
	by the developer, may be required by the relevant heritage regulatory		
	authorities. Any fossil material collected should be curated within an		
	approved repository (museum / university fossil collection) by a qualified		
	palaeontologist.		
	5. Substantial well-preserved fossils (stromatolites, vertebrate bones, teeth)		
	to be safeguarded, preferably in situ, and reported by ECO to SAHRA.		
	6. Recording and sampling of significant new fossil finds by professional		
	palaeontologist, where discovered.		
Palaeontological – Site Specific	1. If Palaeontological Heritage is uncovered during surface clearing and		
	excavations the Chance Find Protocol attached to the Palaeontological		
	Report should be implemented immediately. Fossil discoveries ought to		
	be protected and the ECO/site manager must report to South African		
	Heritage Resources Agency (SAHRA) (Contact details: SAHRA, 111		

POTENTIAL ENVIRONMENTAL	RECOMMENDED MITIGATION MEASU	RES	
IMPACT DURING CONSTRUCTION (NATURE OF THE IMPACT)	Management and mitigation measures	Timeframe	Responsibility
	 Harrington Street, Cape Town. PO Box 4637, Cape Town 8000, South Africa. Tel: 021 462 4502. Fax: +27 (0)21 462 4509. Web: www.sahra.org.za) so that mitigation (recording and collection) can be carried out. Preceding any collection of fossil material, the specialist would need to apply for a collection permit from SAHRA. Fossil material must be curated in an accredited collection (museum or university collection), while all 		
	fieldwork and reports should meet the minimum standards for palaeontological impact studies suggested by SAHRA.		
	Community Engagement		
Community engagement	 A communication guideline to be drafted and agreed upon with authority representatives and affected communities. Open and transparent community engagement to be followed as culturally appropriate. Records (written) to be kept of all community engagements (e.g. complaints, resolutions, etc). 	Construction phase	Environmental Liaison Officer
	Visual Impact		
Visual issues and actions that need to be implemented during the construction phase	 Mitigation of lighting impacts includes the pro-active design, planning and specification lighting for the facility by a lighting engineer. The correct specification and placement of lighting and light fixtures for the PV plant and the ancillary infrastructure will go far to contain rather than spread the light. Mitigation measures include: Shielding the sources of light by physical barriers (walls, vegetation, or structures.) Limiting mounting heights of lighting fixtures, or alternatively using footlights or bollard level lights. Making use of minimum lumen or wattage lights. Making use of low-pressure sodium lighting or other types of low impact lighting. 	Construction phase	Environmental Liaison Officer

POTENTIAL ENVIRONMENTAL	RECOMMENDED MITIGATION MEASURES		
IMPACT DURING CONSTRUCTION (NATURE OF THE IMPACT)	Management and mitigation measures	Timeframe	Responsibility
	 Making use of motion detectors for security lighting. This will allow the site to remain in relative darkness, until lighting is required for security or maintenance purposes. 		
Impact of construction activities on Sensitive Visual Receptors – Site	1. Retain and maintain natural vegetation immediately adjacent to the development footprint.	Construction phase	Environmental Liaison Officer
Specific	2. Ensure that vegetation is not unnecessarily removed during the construction phase.		
	3. Plan the placement of laydown areas and temporary construction equipment camps in order to minimise vegetation clearing (i.e., in already disturbed areas) where possible.		
	4. Restrict the activities and movement of construction workers and vehicles to the immediate construction site and existing access roads.		
	5. Ensure that rubble, litter, etc. are appropriately stored (if it can't be removed daily) and then disposed of regularly at a licenced waste site.		
	6. Reduce and control dust during construction by utilising dust suppression measures.		
	7. Limit construction activities to daylight hours, where possible, in order to reduce the impacts of construction lighting.		
	8. Rehabilitate all disturbed areas immediately after the completion of construction work and maintain good housekeeping.		

Table 2-5: Proposed Mitigation Measures during the Operational Phase

POTENTIAL ENVIRONMENTAL IMPACT	RECOMMENDED MITIGATION MEASURES		
DURING OPERATION (NATURE OF THE IMPACT)	Management and mitigation measures	Timeframe	Responsibility
	Construction Site Decommissioning		
Removal of equipment	 All structures comprising the construction camp are to be removed from site. The area that previously housed the construction camp is to be checked for spills of substances such as oil, paint, etc., and these shall be cleaned up. All hardened surfaces within the construction camp area should be ripped, all imported materials removed, and the area shall be top soiled and regressed using the guidelines set out in the re-vegetation that forms part of this document. 	Operational Phase	Principal Contractor. Developer, Environmental Control officer and Environmental Liaison Officer
Temporary services	 The Contractor must arrange the cancellation of all temporary services. Temporary roads must be closed and access across these, blocked. All areas where temporary services were installed are to be rehabilitated to the satisfaction of the ECO. 	Operational Phase	Principal Contractor. Developer, Environmental Control officer and Environmental Liaison Officer
Associated infrastructure	 Surfaces are to be checked for waste products from activities such as concreting or asphalting and cleared in a manner approved by the Engineer. All surfaces hardened due to construction activities are to be ripped and imported material thereon removed. All rubble is to be removed from the site to an approved disposal site as approved by the Engineer. Burying of rubble on site is prohibited. The site is to be cleared of all litter. Fences, barriers and demarcations associated with the construction phase are to be removed from the site unless stipulated otherwise by the Engineer. All residual stockpiles must be removed to spoil or spread on site as directed by the Engineer. 	Operational Phase	Principal Contractor. Developer, Environmental Control officer and Environmental Liaison Officer

POTENTIAL ENVIRONMENTAL IMPACT	RECOMMENDED MITIGATION MEASU	RES	
DURING OPERATION (NATURE OF THE IMPACT)	Management and mitigation measures	Timeframe	Responsibility
Rehabilitation plan	 All leftover building materials must be returned to the depot or removed from the site. The Contractor must repair any damage that the construction works has caused to neighbouring properties, specifically, but not limited to, damage caused by poor stormwater management. Rehabilitate and re-vegetate cleared areas with indigenous plant species. 	Operational Phase	Principal Contractor. Developer, ECO and
			Environmental Liaison Officer
	Operation and Maintenance		
Maintenance	 All applicable standards, legislation, policies and procedures must be adhered to during operation. Regular ground inspection of the power plant must take place to monitor their status. Regular inspection of Battery Management System including the inert fire system. 	Operational phase	Developer / Operational Manager
Replacement of solar panels as part of the maintenance process	 Should panels be required to be replaced, the following will apply: Materials and panels are to be stored within the previously disturbed construction laydown area. No disturbance of areas outside of these areas should occur. Full clean-up of all materials must be undertaken after the removal and replacement of the solar panel arrays and associated infrastructure is complete, and disturbed areas appropriately rehabilitated. Most of the materials used for solar panel systems can be recycled. The majority of the glass and semiconductor materials can be recovered and re-used or recycled. Recyclable materials must be transported off-site by truck and managed at appropriate facilities in accordance with relevant waste management regulations. No waste materials may be left on-site. Waste material which cannot be recycled shall be disposed of at an 	Operational phase	Developer

POTENTIAL ENVIRONMENTAL IMPACT	RECOMMENDED MITIGATION MEASURES		
DURING OPERATION (NATURE OF THE IMPACT)	Management and mitigation measures	Timeframe	Responsibility
	appropriately licensed waste disposal site or as required by the		
	relevant legislation.		
Public awareness	1. The emergency preparedness plan must be ready for implementation	Operational phase	Developer
	always should an emergency situation arise.		
	Soil Erosion and Geology		
Soil erosion	1. To avoid soil erosion, it will be a good practice to design stormwater	Operational phase	Developer
	canals into which the water from the panels can be channeled. These		
	canals should reduce the speed of the water and allow the water to drain		
	slowly onto the land.		
	2. Avoid stripping land surfaces of existing vegetation by only allowing		
	vehicles to travel on existing roads and not create new roads.		
	3. Facilitate re-vegetation of denuded areas throughout the site.		
	4. Undertake a periodic (bi-annual) site inspection to record the progress of		
	all areas that require re-vegetation.		
	5. If an activity will mechanically disturb the soil below surface in any way,		
	then any available topsoil should first be stripped from the entire surface		
	to be disturbed and stockpiled for re-spreading during rehabilitation.		
	During rehabilitation, the stockpiled topsoil must be evenly spread over		
	the entire disturbed surface.		
Monitoring and reporting	1. Continuously monitor erosion and compaction on site.	Operational phase	Developer
	2. Monitor surface water runoff on site		
	3. Specific activities that should be monitored include:		
	Erosion potential (specifically in and around roads and stormwater		
	discharge points).		
	Identified problem areas		
Geology	4. Surface drainage should be provided to prevent water ponding.	Operational phase	Developer
	5. Bulk infrastructure should be designed by a specialist.		
	Surface and Groundwater	·	·
Surface water	1. Correct drainage of the site should ensure that contaminants do not	Operational phase	Developer
	impact upon the riparian areas and wetlands.		

POTENTIAL ENVIRONMENTAL IMPACT	RECOMMENDED MITIGATION MEASURES			
DURING OPERATION (NATURE OF THE IMPACT)	Management and mitigation measures	Timeframe	Responsibility	
	2. The stormwater system on the proposed site needs to be regularly			
	maintained to ensure effective working.			
Monitoring and reporting	1. Specific activities that should be monitored include:	Operational phase	Developer	
	Erosion potential (specifically in and around roads and stormwater			
	discharge points).			
	 Stormwater management and design 			
	Identified problem areas			
Potential for increased stormwater runoff	1. Design and implement an effective stormwater management plan.	Operational phase	Developer	
leading to Increased erosion and	2. Promote water infiltration into the ground beneath the solar panels.			
sedimentation – Site Specific	3. Release only clean water into the environment.			
	4. Stormwater leaving the site should not be concentrated in a single exit			
	drain but spread across multiple drains around the site each fitted with			
	energy dissipaters (e.g., slabs of concrete with rocks cemented in).			
	5. Re-vegetate denuded areas as soon as possible.			
	6. Regularly clear drains.			
	7. Minimise the extent of concreted / paved / gravel areas.			
	8. A covering of soil and grass (regularly cut and maintained) below the solar			
	panels is ideal for infiltration. If not feasible then gravel is preferable over			
	concrete or paving.			
	9. Avoid excessively compacting the ground beneath the solar panels.			
Potential for increased contaminants	1. Develop and implement a rehabilitation and closure plan.	Operational phase	Developer	
entering the wetland systems – Site	2. Appropriately rehabilitate the project area by ripping, landscaping and re-			
Specific	vegetating with locally indigenous species.			
	Biodiversity (Fauna and Flora)	•		
Vegetation	1. Indigenous vegetation must be maintained, and all exotics removed as	Operational phase	Developer	
	they appear and disposed of appropriately.			
	2. Re-vegetation of the disturbed site is aimed at approximating as near as			
	possible to the natural vegetative conditions prevailing prior to			
	construction.			
	3. Vegetative re-establishment shall, as far as possible, make use of			

POTENTIAL ENVIRONMENTAL IMPACT	RECOMMENDED MITIGATION MEASURES			
DURING OPERATION (NATURE OF THE IMPACT)	Management and mitigation measures	Timeframe	Responsibility	
	 indigenous or locally occurring plant varieties. 4. Continued monitoring and eradication of alien invasive plant species are imperative. 5. Rehabilitation must be executed in such a manner that surface run-off will not cause erosion of disturbed areas during and following rehabilitation. 			
Fauna	 No faunal species must be harmed by maintenance staff during any routine maintenance at the development. A qualified Environmental Control Officer must be on site when construction begins. A site walk through is recommended by a suitably qualified ecologist prior to any construction activities, preferably during the wet season. In situations where the protected plants must be removed, the proponent may only do so after the required permission/permits have been obtained in accordance with national and provincial legislation. In the abovementioned situation the development of a search, rescue and recovery program is suggested for the protection of these species. Should animals not move out of the area on their own, relevant specialists must be contacted to advise on how the species can be relocated. Clearing and disturbance activities must be conducted in a progressive linear manner, from the north to the south of the project area and over several days, so as to provide an easy escape route for all small mammals and herpetofauna. The areas to be disturbed must be specifically and responsibly demarcated to prevent the movement of staff or any individual into the surrounding environments, signs must be put up to enforce this. The duration of the activities should be minimized to as short a term as possible, to reduce the period of disturbance on fauna. Noise must be kept to an absolute minimum during the evenings and at night to minimize all possible disturbances to reptile species and nocturnal mammals. 	Construction / Operational phase	Developer	

POTENTIAL ENVIRONMENTAL IMPACT	RECOMMENDED MITIGATION MEASURES		
DURING OPERATION (NATURE OF THE IMPACT)	Management and mitigation measures	Timeframe	Responsibility
	7. No trapping, killing, or poisoning of any wildlife is to be allowed and		
	 Signs must be put up to enforce this. Monitoring must take place in this regard. 		
	9. Outside lighting should be designed and limited to minimize impacts on		
	fauna. All outside lighting should be directed away from highly sensitive		
	areas. Fluorescent and mercury vapor lighting should be avoided, and		
	sodium vapor (green/red) lights should be used wherever possible.		
	10. All construction and maintenance motor vehicle operators should undergo		
	an environmental induction that includes instruction on the need to		
	comply with speed limits, to respect all forms of wildlife. Speed limits must		
	be enforced to ensure that road killings and erosion is limited.		
	11. Schedule activities and operations during least sensitive periods, to avoid		
	migration, nesting, and breeding seasons.		
	12. Any holes/deep excavations must be dug and planted in a progressive		
	manner and shouldn't be left open overnight. Should any holes remain		
	open overnight they must be properly covered temporarily to ensure that		
	no small fauna species fall in, and subsequently inspected prior to backfilling.		
	13. Wildlife-permeable fencing with holes large enough for mongoose and		
	other smaller mammals should be installed every 50m, the holes must not		
	be placed in the fence where it is next to a major road as this will increase road killings in the area.		
	14. Use environmentally friendly cleaning and dust suppressant products.		
	15. Once the development layout has been confirmed, the footprint area		
	must be fenced off appropriately in segments pre-construction to allow		
	animals to move or be moved out of these areas before breaking ground		
	activities occur. Construction activities must take place systemically and		
	the perimeter fence should not be completed (i.e., leaving sections		
	unfenced to allow fauna to escape) until systematic clearing is completed.		
	Avifauna		

POTENTIAL ENVIRONMENTAL IMPACT	RECOMMENDED MITIGATION MEASURES		
DURING OPERATION (NATURE OF THE IMPACT)	Management and mitigation measures	Timeframe	Responsibility
Displacement, disturbance, collisions with	1. Disturbance can be managed and mitigated at the design stage by	Operational phase	Developer
panels and electrocution	avoiding important nesting, roosting and foraging areas of sensitive		
	species during site selection and layout design.		
	 Apply bird deterrent devices such as rotating flashers/reflectors to the 		
	panels for birds that may mistake the panels for open water and to		
	prevent them from landing on the panels - these should especially be		
	placed at panels nearest to watering points, drainage lines and canals (and		
	agricultural land). Security/CCTV cameras may be installed to quantify		
	mortalities (cameras are also installed along the perimeter fence for		
	security measures and may also prove effective to quantify mortalities).		
	3. Buffer drainage lines and canals (and agricultural land) by at least 300m.		
	4. Buffer artificial livestock watering points (by at least 100m) or		
	remove/relocate watering points.		
	5. Implement additional pre-construction monitoring to evaluate important		
	bird flyways/dispersal routes.		
	6. Implement post-construction monitoring. If post-construction monitoring		
	predicts and/or confirms any bird mortalities, an option is to employ video		
	cameras at selected areas to document bird mortalities and to conduct		
	direct observations and carcass searches on a regular and systematic		
	basis.		
	7. Apply bird deterrent devices to the overhead power lines (grid		
	infrastructure) and make use of "bird-friendly" pylon structures.		
	8. Avoid the placement of any watering points in close proximity to any		
	overhead electrical infrastructure. If present, these should be relocated		
	and/or removed.		
	9. To aid post-construction monitoring and/or monitoring of bird mortality		
	rates, it is advised to conduct direct observations and carcass searches by		
	implementing an operational monitoring programme with carcass		
	searching.		
	10. Overhead powerlines (grid infrastructure) should be aligned with existing		

POTENTIAL ENVIRONMENTAL IMPACT	PACT RECOMMENDED MITIGATION MEASURES		
DURING OPERATION (NATURE OF THE IMPACT)	Management and mitigation measures	Timeframe	Responsibility
	grid infrastructure (where technically feasible) to reduce the potential for		
	collisions		
	11. Avoid the placement of watering points in close proximity to any overhead electrical infrastructure.		
	12. Pre-construction environmental induction for all construction staff on site		
	to ensure that basic environmental principles are adhered to. This includes		
	awareness of no littering, appropriate handling of pollution and chemical		
	spills, avoiding fire hazards, remaining within demarcated construction areas, etc.		
	 All solid waste must be managed in accordance with a Solid Waste Management Plan. Recycling is encouraged; 		
	14. All construction activities and roads to be within the clearly defined and demarcated areas;		
	15. Temporary laydown areas must be clearly demarcated and rehabilitated with indigenous vegetation subsequent to end of use;		
	16. Appropriate dust control measures to be implemented;		
	 Suitable sanitary facilities to be provided for construction staff as per the guide 		
	18. No cement/concrete may be mixed on site and must be brought in off site		
	to ensure the water sources does not get polluted and rehabilitation of the construction areas can take place; and		
	19. All hazardous materials, if any, must be stored in the appropriate manner to prevent contamination of the site. Any accidental chemical, fuel and oil		
	spills that occur at the site should be cleaned up in the appropriate manner.		
	20. No construction activity is to occur at night, as nocturnal species are highly		
	dependent on sound and/or vocalisations for behavioural processes.		
	21. All vehicles speed must be restricted to 20km/h, to reduce the noise emitted by them.		
	22. If generators are to be used these must be soundproofed. Reduce the		
l			

POTENTIAL ENVIRONMENTAL IMPACT	RECOMMENDED MITIGATION MEASURES			
DURING OPERATION (NATURE OF THE IMPACT)	Management and mitigation measures	Timeframe	Responsibility	
	 decibel level of a generator to acceptable noise levels. 23. All personnel must undergo environmental awareness training that includes educating on not poaching/persecuting species and collecting eggs. 24. Prior to commencing work each day, two individuals should traverse the working area in order to disturb any avifauna and so they have a chance to vacate the area. 25. Any avifauna threatened by the construction activities that does not vacate the area should be removed safely by an appropriately qualified environmental officer or removal specialist. 26. The design of the proposed solar plant must be of a type or similar structure as endorsed by the Eskom-Endangered Wildlife Trust (EWT) Strategic Partnership on Birds and Energy, considering the mitigation 			
Nesting on site	 Bit atters in point bit as that Energy, considering the integration guidelines recommended by Birdlife South Africa; Minimise standing water. Inspect all PV modules at least once a month throughout the year for any nest-building activity. Maintenance staff require basic training in order to know what to look for and how to fill in the Bird Incident Forms. No activities are to be undertaken within a 1km radius of the identified SCC Nest. The buffer-area must be demarcated with safety tape to ensure that the area is not accessed. 	Operational phase	Developer	
Pollution of water sources and surrounding habitat due to cleaning products of the solar panels	1. Only environmentally friendly chemicals are to be used for cleaning of the panels	Operational phase	Developer	
Heat radiation from the BESS and solar panels	1. The BESS must be enclosed in a structure with a non-reflective surface	Operational phase	Developer	
	Waste Management			
Recycling and litter management	1. The site should be kept clear of litter at all times.	Operational phase	Developer	

POTENTIAL ENVIRONMENTAL IMPACT	RECOMMENDED MITIGATION MEASURES		
DURING OPERATION (NATURE OF THE IMPACT)	Management and mitigation measures	Timeframe	Responsibility
	2. Solid waste separation and recycling must take place for the duration of		
	the operational phase for the development.		
	3. All waste must be removed promptly to ensure that it does not attract vermin or produce odours.		
	4. In-house treatment procedures must be followed strictly.		
	5. Solid waste must be collected on a regular basis and disposed of at the closest municipal landfill site.		
	6. Package treatment plant must be regularly serviced.		
	 No solid waste may be burned or buried on site or disposed of by any other method on site. 		
	8. Broken or old batteries or components of the PV plant must be stored in a demarcated area in quarantine for the shortest period possible until it can be collected and taken to a special chemical waste facility.		
	 Once the batteries become obsolescent, either due to the facility 		
	decommissioning or the batteries reaching their useful design life and		
	require replacement, the used batteries will be broken down and recycled		
	as far as possible and unrecoverable wastes disposed of through appropriate channels.		
	Health and Safety		
Emergency evacuation plan	1. Upon completion of the construction phase, an emergency evacuation	Operational phase	Developer
	plan must be drawn up to ensure the safety of the staff and surrounding land users in the case of an emergency.		
Maintenance	1. The PV plant is to be regularly maintained. A maintenance schedule must	Operational phase	Developer
	be drawn up and records of all maintenance kept.		
Fire safety / Veld Fires	1. Firefighting equipment in the form of fire hydrants or fire extinguishers	Operational phase	Developer
	must be available on the site. These must be regularly maintained by an appropriate company.		
Slight increase in trips due to permanent	1. Source on-site water supply if possible.	Operational phase	Developer

POTENTIAL ENVIRONMENTAL IMPACT	RECOMMENDED MITIGATION MEASU	RECOMMENDED MITIGATION MEASURES		
DURING OPERATION (NATURE OF THE IMPACT)	Management and mitigation measures	Timeframe	Responsibility	
staff on site.	2. Utilise cleaning systems for the panels needing less vehicle trips.			
	3. Schedule trips for the provision of water for the cleaning of panels outside peak traffic times as much as possible.			
Storage and handling of hazardous waste,	1. Transformer oil containers must be regularly maintained to ensure that	Operational phase	Developer	
hazardous substances and dangerous	leaks do not occur.			
goods	2. A spill kit needs to be kept on site to address any unforeseen spillages.			
	 Transport of all hazardous substances must be in accordance with the relevant legislation. 			
	 The bund wall surrounding the transformer oil containers must be regularly maintained to ensure that any spills are completely contained. 			
	 Disposal of waste must be in accordance with relevant legislative requirements, including the use of licensed contractors. 			
	6. Hazardous waste (including hydrocarbons) and general waste must be			
	stored and disposed of separately.7. Develop and adhere to a procedure for the safe handling of battery cells			
	during the undertaking of maintenance activities.			
	 Ensure that service providers dispose of used batteries properly by requesting and retaining receipts for disposal/refurbishment. 			
	9. Immediately report significant spillages and initiate an environmental site assessment for risk assessment and remediation if necessary.			
	 Emergency response arrangements and systems, such as foam pourers, firefighting systems and cooperation with emergency responders must be 			
	implemented. Preventive measures could include maintenance			
	procedures to prevent the occurrence of loss of containment, as well as strict control of ignition sources and other measures which may be			
	required according to standards such as those prescribed by the South African National Standards System.			
Traffic – Site Specific	1. Source on-site water supply if possible.	Operational phase	Developer	
	 Utilise cleaning systems for the panels needing less vehicle trips. Schedule trips for the provision of water for the cleaning of panels outside 			

POTENTIAL ENVIRONMENTAL IMPACT	RECOMMENDED MITIGATION MEASURES			
DURING OPERATION (NATURE OF THE IMPACT)	Management and mitigation measures	Timeframe	Responsibility	
	peak traffic times as much as possible			
	Risks associated with the BESS			
Gas release with subsequent fire and explosion	 The battery management system (BMS) is essential to the safety and performance of the entire ESS system: it has a controlling and monitoring function, hence its specifications and functions need to be checked, tested and validated. Controlling and monitoring the state of charge (SoC) of the battery cell through its parameters (current, voltage, temperature) during charging and discharging is a critical function based on which functional safety for fault protection is designed. In order to ensure normal operation, optimum power output and service life, the system will require cooling at high temperatures and heating in cold weather. The BESS should be located away from critical buildings or equipment. Where spatial separation is not possible, provide exterior protection such as a passive thermal barrier, or active fire protection such as drenchers. An appropriate distance must be maintained between containers to safeguard against propagation. Install battery and battery management systems/electrical switch gear in separate rooms. Put battery and battery management systems/electrical switch gear in separate rooms, with fire resistive construction (two-hour fire rated) to adequately cut-off the room from surrounding exposures. Provide signage on site specifying how electrical and chemical fires should be dealt with by first responders, and the potential risks to first responders (e.g., toxic fumes). Provide suitable firefighting equipment on site. Provide fire-rated compartmentation and adequate separation between battery units. 	Operational phase	Developer	

POTENTIAL ENVIRONMENTAL IMPACT	RECOMMENDED MITIGATION MEASURES		
DURING OPERATION (NATURE OF THE IMPACT)	Management and mitigation measures	Timeframe	Responsibility
(NATURE OF THE IMPACT)	 Provide adequate fire doors that are maintained in the closed position and equipped with automatic closure mechanisms. Where insulated metal panels (IMPs) are used, these must contain a mineral wool core and be installed in accordance with the terms of their approval. Only non-combustible IMPs should be installed. Ensure proper management of cable/service penetrations. Cable penetrations must be adequately sealed to meet the fire resistance of the compartment (two-hour fire resistance rating). Heating, ventilation and air conditioning ducts must have fire dampers provided that automatically close on activation of the fire alarm. Establish a permit to access system to manage changes to service or cable penetrations under an audited system. Extensive monitoring of the battery states such as voltage, temperature, current etc. as well as redundant monitoring and control in terms of a fail- 		
	 safe battery-management-system (BMS) is crucial for the safe operation of BESS. Maintenance and inspection schedules must be set up. The BMS, the inverter control unit and the BESS supervisory control and data acquisition (SCADA) system must closely monitor the BESS. If one of these fails, the BESS needs to be shut down. 11. Automatic fire detection must be in place, with early warning smoke detection or very early warning highly sensitive smoke detection. The system design must include continuous remote monitoring. 12. Consider automatic fire sprinklers and water mist for active fire 		
	 protection. 13. To ensure that BESS remain at an acceptable risk level, owners and operators of both permanent or portable BESS must follow design standards and best practices, regularly maintain the system's equipment (as well as safety systems and related equipment), train personnel, and communicate with local emergency responders on the storage system's hazards. 		
Appropriate operation and maintenance	1. Compile (and adhere to) a procedure for the safe handling of the battery	Operational phase	Developer

POTENTIAL ENVIRONMENTAL IMPACT	RECOMMENDED MITIGATION MEASU	RES	
DURING OPERATION (NATURE OF THE IMPACT)	Management and mitigation measures	Timeframe	Responsibility
of the battery energy storage system	cells.		
(BESS)	2. Ensure that battery supplier user guides, safety specifications and Material		
	Safety Data Sheets (MSDS) are filed on site at all times.		
	3. Operate, maintain and monitor the BESS as per the supplier specifications.		
	4. Compile method statements for approval by the Technical/SHEQ Manager		
	for battery cell, electrolyte and battery call / container replacement.		
	Maintain the method statements on site.		
	 Ensure that all maintenance contractors / staff are familiar with the supplier's specifications. 		
	6. Provide signage on site specifying the types of batteries in use and the risk		
	of exposure to hazardous material and electric shock.		
	7. Maintain strict access control to the battery storage area.		
	8. Undertake regular visual checks of the BESS equipment to identify signs of		
	damage or leaks.		
	9. Provide environmental awareness training to all personnel on site.		
	Training should include a discussion of:		
	 Potential impact of electrolyte spills on groundwater; 		
	 Suitable disposal of waste and effluent; and 		
	 How incidents and suggestions for improvement can be reported. 		
	Visual Impact		
Maintenance and lighting	1. The subjectivity towards the project in its entirety can be influenced by	Operational phase	Developer
	creating a "Green Energy" awareness campaign, educating the local		
	community and potentially tourists on the benefits of renewable energy.		
	This can be achieved by also hosting an 'open day' where the local		
	community can have the opportunity to view the completed project which		
	may enlist a sense of pride in the renewable energy project in their area.		
	2. Implement good housekeeping measures.		
Impact on Sensitive Visual Receptors – Site	1. Retain/re-establish and maintain natural vegetation immediately adjacent	Operational phase	Developer
Specific	to the development footprint.		
	2. Where insufficient natural vegetation exists next to the property, a		

POTENTIAL ENVIRONMENTAL IMPACT	RECOMMENDED MITIGATION MEASURES		
DURING OPERATION (NATURE OF THE IMPACT)	Management and mitigation measures	Timeframe	Responsibility
	'screen' can be planted if the landowner requests additional mitigation.		
	This can be done using endemic, fast growers that are water efficient.		
	3. Maintain general appearance of the facility as a whole		
Lightning at night – Site Specific	4. As far as practically possible:	Operational phase	Developer
	- Shield the source of light by physical barriers (walls, vegetation etc.)		
	- Limit mounting heights of lighting fixtures, or alternatively use footlights		
	or bollard level lights.		
	- Make use of minimum lumen or wattage in fixtures.		
	- Make use of down-lighters, or shield fixtures.		
	- Make use of low-pressure sodium lighting or other types of low impact		
	lighting.		
	- Make use of motion detectors on security lighting. This will allow the site		
	to remain in relative darkness, until lighting is required for security or		
	maintenance purposes.		
	- The use of night vision or thermal security cameras are very effective and		
	can replace security lighting entirely.		
Visual sense of place – Site Specific	5. It is believed that renewable energy resources are essential to the		
	environmental well- being of the country and planet (WESSA, 2012).		
	Aesthetic issues are subjective, and some people find solar farms and their		
	associated infrastructure pleasant and optimistic while others may find it		
	visually invasive; it is mostly perceived as symbols of energy		
	independence; and local prosperity The subjectivity towards the project		
	in its entirety can be influenced by implementing public awareness		
	campaigns. Though not a requirement, it is recommended that the		
	proponent investigate implementing a "Green Energy" awareness		
	campaign, educating the local community and potentially tourists on the		
	benefits of renewable energy, and/or hosting an 'open day' (subject to the		
	land owner's consent) where the local community can have the		
	opportunity to view the completed project which may enlist a sense of		
	pride in the renewable energy project in their area Implement good		

POTENTIAL ENVIRONMENTAL IMPACT	RECOMMENDED MITIGATION MEASURES			
DURING OPERATION (NATURE OF THE IMPACT)	Management and mitigation measures	Timeframe	Responsibility	
	housekeeping measures.			
	Employment	I	I	
Labour / Employment opportunities and skills development	1. Training of labourers to benefit individuals beyond completion of the project.	Operational phase	Developer	
Labour / Employment opportunities and skills development – Site Specific	 It is recommended that local employment policy is adopted to maximise the opportunities made available to the local community. The recruitment selection process should seek to promote gender equality and the employment of women wherever possible. Vocational training programs could be established to promote the development of skills, or other investments in local skills development, 	Operational phase	Developer	
Recruitment plan	 education and/or local enterprise development initiatives. 4. Recruitment must comply with national employment and labour laws. 5. The Project Manager must ensure that all staff working on the proposed project are in possession of a South African Identity Card or a relevant work permit. 6. Ensure adequate advertising in the project community areas, local papers for skilled labour. 7. Local community leaders must be utilised to source labour. 8. The recruitment process must be equitable and transparent. A concerted effort will be made to guard against nepotism and/or any form of favouritism during the process. 9. The recruitment of skilled labour will follow standard advertising process in national newspapers and interview based selection. 10. Record of official complaints by employees to authorities i.e., Labour and Social Security. 11. Where feasible, efforts should be made to employ local contractors that are compliant with Black Economic Empowerment (BEE) criteria. 12. The recruitment selection process must seek to promote gender equality 	Operational phase	Developer	

POTENTIAL ENVIRONMENTAL IMPACT	RECOMMENDED MITIGATION MEASURES				
DURING OPERATION (NATURE OF THE IMPACT)	Management and mitigation measures	Timeframe	Responsibility		
	13. Establish, maintain a healthy worker-management relationship.				
	14. It is recommended that local employment policy is adopted to maximise the opportunities made available to the local community.				
Grievance mechanism	 A grievance mechanism as part of the management system should be established. The grievance procedure does not replace normal manager-employee dialogue, but is another open form of communication. The procedure should assist employees to resolve grievance situations quickly and effectively in order to restore harmonious working conditions 	Construction and operational phase	Developer		
	for all employees.4. Management is responsible for listening and responding to all employee concerns raised through this procedure.				
	5. In all cases, matters will be dealt with in as confidential a manner as possible.				
	Social Environment				
Corporate social investment	 Consult with the community to determine their needs. Following a top- down approach without community consultation can result in irrelevant interventions that are disregarded by the community. Where feasible, training and skills development programmes must be initiated prior to the commencement of the operational phase. The aim of the programme should be to maximise the number of South African's and locals employed during the operational phase of the project. 	Operational phase	Developer		
Sense of place and tourism	 Job opportunities should be afforded to local individuals as far as possible to enhance their sense of place. Tourists visiting the area should be made aware of South Africa's movement towards renewable energy. This could be implemented by constructing a visitor's centre on the property allocated to the proposed solar farm which should be open to school fieldtrips, the local community, and tourists. 	Operational phase	Developer		

POTENTIAL ENVIRONMENTAL IMPACT	RECOMMENDED MITIGATION MEASURES			
DURING OPERATION (NATURE OF THE IMPACT)	Management and mitigation measures	Timeframe	Responsibility	
Tourism – Site Specific	 Due to the extent of the project no viable mitigation measures can be implemented to eliminate the visual impact of the PV panels, but the subjectivity towards the PV panels can be influenced by creating a "Green Energy" awareness campaign, educating the local community and tourists on the benefits of renewable energy. Tourists visiting the area should be made aware of South Africa's movement towards renewable energy. This might create a positive feeling of a country moving forward in terms of environmental sustainability. 	Operational phase	Developer	
Sense of place – Site Specific	 Implement mitigation measures identified in the Visual Impact Assessment (VIA) prepared for the project. To the extent possible, limit noise generating activities to normal daylight working hours and avoid weekends and public holidays. The movement of heavy vehicles associated with the construction phase should be timed to avoid weekends, public holidays, and holiday periods where feasible. Dust suppression measures must be implemented for heavy vehicles such as wetting of gravel roads on a regular basis and ensuring that vehicles used to transport sand and building materials are fitted with tarpaulins or covers. All vehicles must be road-worthy, and drivers must be qualified and made aware of the potential road safety issues and need for strict speed limits. Communication, complaints, and grievance channels must be implemented and contact details of the CLO must be provided to the local community in the study area. 	Construction Phase and Operational phase	Developer	
Potential loss of agricultural land – Site Specific	 8. The proposed mitigation measures for the construction phase should have been implemented at this stage. 9. Mitigation measures from the Agricultural and Soil Report, should also be implemented. 	Operational phase	Developer	

POTENTIAL ENVIRONMENTAL IMPACT	RECOMMENDED MITIGATION MEASURES			
DURING OPERATION (NATURE OF THE IMPACT)	Management and mitigation measures	Timeframe	Responsibility	
Household Earnings – Site Specific	 It is recommended that local employment policy is adopted to maximise the opportunities made available to the local community. With the recruitment of the local community for job creation and increasement in household earnings will automatically be seen in the area 	Operational phase	Developer	
Contribution to LED and Social Upliftment – Site Specific	surrounding the development.3. A CNA must be conducted to ensure that the LED and social upliftment programmes proposed by the project are meaningful.	Operational phase	Developer	
	4. Ongoing communication and reporting are required to ensure that maximum benefit is obtained from the programmes identified, and to			
	 prevent the possibility for such programmes to be misused. 5. The programmes should be reviewed on an ongoing basis to ensure that they are best suited to the needs of the community at the time (bearing in mind that these are likely to change over time) 			
	Heritage Resources			
Mitigation of the impact that the new development may have on potential	 The contractors and workers should be notified that archaeological sites might be exposed during the maintenance activities. 	Construction and operational phase	Developer	
archaeological artifacts on the site	 Should any heritage artefacts be exposed during excavation, work on the area where the artefacts were discovered, shall cease immediately and the Environmental Control Officer (ECO) shall be notified as soon as possible. 			
	3. All discoveries shall be reported immediately to a heritage practitioner so that an investigation and evaluation of the finds can be made. Acting upon advice from these specialists, the ECO will advise the necessary actions to be taken.			
	 Under no circumstances shall any artefacts be removed, destroyed or interfered with by anyone on the site; and 			
	5. Contractors and workers shall be advised of the penalties associated with the unlawful removal of cultural, historical, archaeological or palaeontological artefacts, as set out in the NHRA, Section 51(1). A person or entity, e.g., the ECO, should be tasked to take responsibility for the			

POTENTIAL ENVIRONMENTAL IMPACT	RECOMMENDED MITIGATION MEASU	RES	
DURING OPERATION (NATURE OF THE IMPACT)	Management and mitigation measures	Timeframe	Responsibility
	heritage sites and held accountable for any damage		

Table 2-6: Proposed Mitigation Measures during the Decommissioning Phase

POTENTIAL ENVIRONMENTAL	RECOMMENDED MITIGATION MEASURES				
IMPACT DURING DECOMMISSIONING (NATURE OF THE IMPACT)	Management and mitigation measures	Timeframe	Responsibility		
	Ongoing Stakeholder involvement				
General	 Closure must be planned from inception through adequate social planning and infrastructure development that can be maintained by the communities after closure and opportunities to redirect skills must be sought. Community to be notified, as culturally appropriate, timeously of the planned decommissioning. Recommend that a meeting with community leader(s) be held before decommissioning commence to inform them: What activities will take place during the decommissioning phase. How these activities will impact upon the communities and/or their properties. Regarding the timeframes of scheduled activities. Regular interaction between Utopia Solar PV 1 (PTY) LTD and community leader(s) during the decommissioning phase. A reporting office/channel to be established should community members experience problems with contractors/sub-contractors during the decommissioning phase. 	Decommissioning phase	Developer		
	 A register to be kept of problems reported by community members and the steps taken to address/ resolve it. 				
	Community Health and Safety Responsibility	l 	<u> </u>		
Community health and safety responsibility	 Demarcated routes to be established for construction vehicles to ensure the safety of communities, especially in terms of road safety and communities to be informed of these demarcated routes. Where dust is generated by trucks passing on gravel roads, dust mitigation to be enforced. Any infrastructure that would not be decommissioned must be 	Decommissioning phase	Developer		

POTENTIAL ENVIRONMENTAL		RECOMMENDED MITIGATION MEASURES			
IMPACT DURING DECOMMISSIONING (NATURE OF THE IMPACT)		Management and mitigation measures	Timeframe	Responsibility	
		appropriately locked and/or fenced off to ensure that it does not pose any			
		danger to the community.			
		General site considerations			
General site decommissioning	1.	All temporary fencing and danger tape must be removed once the	Following	Principal Contractor	
considerations		construction phase has been completed.	completion of	and Developer	
	2.	All hardened surfaces within the construction camp area must be diced, all	construction		
		imported materials removed, and the area shall be top soiled and re-	activities in an		
		vegetated.	area:		
	3.	Temporary roads (if any) must be closed and access across these blocked.	decommissioning		
	4.	The area that previously housed the construction equipment camp is to be	phase		
		checked for spills of substances such as oil, paint, etc. and these should be			
		cleaned up.			
	5.	A method statement must be developed to guide the safe			
		decommissioning of Battery storage which will consider appointment of			
		accredited battery recyclers.			
		Waste Management			
Waste management	1.	All decommissioned equipment must be removed from site and disposed	Decommissioning	Developer	
		of at a registered land fill. Records of disposal must be kept.	phase		
	2.	The panels need to be disposed of appropriately and returned to the			
		manufacturer to be recycled.			
	3.	Rubble or waste that could accompany the construction effort, if the			
		development is approved, should be removed during and after			
		construction. Measures must be taken to avoid any spills and infiltration of			
		petroleum fuels or any chemical pollutants into the soil during			
		construction phase.			
	4.	The applicant must ensure that the final disposal site can accept the waste			
		and the anticipated volumes thereof. Any hazardous waste must be			
		disposed of at a hazardous waste disposal site.			
		Surface and Groundwater Responsibility			

POTENTIAL ENVIRONMENTAL	RECOMMENDED MITIGATION MEASURES				
IMPACT DURING DECOMMISSIONING (NATURE OF THE IMPACT)		Management and mitigation measures	Timeframe	Responsibility	
Surface and groundwater	1.	Removal of any historically contaminated soil as hazardous waste.	Decommissioning	Developer	
responsibility	2.	Removal of hydrocarbons and other hazardous substances by a suitable contractor to reduce contamination risks.	phase		
	3.	Removal of all substances which can result in groundwater (or surface water) contamination.			
	4.	Re-vegetation of exposed soil surfaces must be undertaken to ensure no erosion in these areas.			
	5.	Necessary drainage works and anti-erosion measures must be installed, where required, to minimise loss of topsoil and control erosion.			
	6.	Compaction of soils should be limited and / or avoided as far as possible. Compaction will reduce water infiltration and will result in increased			
		runoff and erosion. Where any disturbance of the soil takes place (have taken place in the past), these areas must be stabilised and any alien			
		plants which establish should be cleared and follow-up undertaken for at least 2 years thereafter and preferably longer. Where compaction			
		becomes apparent, remedial measures must be taken (e.g., "ripping" the affected area).			
	7.	Reseed any areas where earthworks have taken place with indigenous grasses to prevent further erosion.			
	8.	Erosion control mechanisms must be established as soon as possible.			
	9.	If compaction occurs, rectification can be done by application and mixing			
		of manure, vegetation mulch or any other organic material into the area.			
		Use of well cured manure is preferable as it will not be associated with the			
		nitrogen negative period associated with organic material that is not composted.			
	10.	Vehicle traffic should not be allowed on the rehabilitated areas, except on			
		allocated roads. It will have a negative impact due to the			
		dispersive/compaction characteristics of soils and its implications on the			
		long term.			
	11.	Appropriate design and mitigation measures must be developed and			

POTENTIAL ENVIRONMENTAL	RECOMMENDED MITIGATION MEASU	RES	
IMPACT DURING DECOMMISSIONING (NATURE OF THE IMPACT)	Management and mitigation measures	Timeframe	Responsibility
	implemented to minimise impacts on the natural flow regime of		
	watercourse(s) i.e., through placement of structures/supports and to		
	minimise turbulent flow in the watercourse.		
	12. The indiscriminate use of machinery within the riparian and wetland will		
	lead to compaction of soils and destruction of vegetation and must		
	therefore be strictly controlled.		
	13. Perform scheduled maintenance to be prepared for storm events. Ensure		
	that culverts have their maximum capacity, ditches are cleaned, and that		
	channels are free of debris and brush than can plug structures.		
	 After decommissioning all materials have to be disposed of in a responsible manner. 		
	15. After decommissioning, the site has to be rehabilitated by sowing		
	indigenous grass species. The control and monitoring of declared invaders		
	must continue for five years after decommissioning.		
	16. Develop and implement a rehabilitation and closure plan.		
	17. Appropriately rehabilitate the project area by ripping, landscaping and re-		
	vegetating with locally indigenous species.		
	Biodiversity Responsibility		
Loss of habitat	1. Maintain footprint strictly during decommissioning.	Decommissioning	Developer
	2. Existing access roads must be used.	phase	
	3. All infrastructure must be removed from the site.		
	4. Plant vegetation species for rehabilitation that will effectively bind the		
	loose material, and which can absorb run-off from the mining areas.		
	5. Rehabilitate all the land where infrastructure has been demolished.		
	6. Monitor the establishment of the vegetation cover on the rehabilitated		
	sites to the point where it is self-sustaining.		
	7. Protect rehabilitation areas until the area is self-sustaining.		
	8. Water management facilities must stay operational and maintained and		
	monitored until such a stage is reached where it is no longer necessary.		
	9. All the monitoring and reporting on the management and rehabilitation		

POTENTIAL ENVIRONMENTAL				
IMPACT DURING DECOMMISSIONING (NATURE OF THE IMPACT)	Management and mitigation measures	Timeframe	Responsibility	
	issues to the authorities must continue till closure of the site is approved.			
	10. Monitor and manage invader species and alien species on the			
	rehabilitated land until the natural vegetation can outperform the			
	invaders or aliens.			
	11. Refer to mitigation measures for the construction phase needed during			
	the closure phase that are relevant.			
	12. Re-vegetation of affected areas must be made a priority to avoid erosion.			
	Re-vegetated areas may have to be protected from wind erosion and			
	maintained until an acceptable plant cover has been achieved.			
	13. Suitable stormwater/wind controls must be put in place until			
	rehabilitation is complete.			
	14. Constant removal of alien invasive species in and around plant.			
	15. Newly rehabilitated areas must be adequately demarcated and access			
	restricted (specifically vehicular access) until vegetation is established.			
	Appropriate signage must be established and maintained to ensure			
	personnel are aware of these areas.			
	16. Monitoring should be implemented during the decommissioning phase to			
	ensure that minimal impact is caused to the fauna and flora of the area.			
	17. Avoid the temporary storage (laydown) of removed infrastructure on			
	habitat with a high avian sensitivity.			
	18. Rehabilitation should make use of indigenous floristic species that are			
	native to the study area.			
	19. After decommissioning, infrastructure has to be removed and disposed of			
	in a responsible manner.			
	20. After decommissioning, the site has to be rehabilitated by sowing			
	indigenous grass species. The control and monitoring of declared invaders			
	have to continue for five years after decommissioning.			
Surface Water features	1. Plant vegetation species for rehabilitation that will effectively bind the	Decommissioning	Developer	
	loose material, and which can absorb run-off from the development areas.	phase		
	2. Rehabilitate all the land where infrastructure has been demolished.			

POTENTIAL ENVIRONMENTAL	RECOMMENDED MITIGATION MEASU	RES	
IMPACT DURING DECOMMISSIONING (NATURE OF THE IMPACT)	Management and mitigation measures	Timeframe	Responsibility
	 Monitor the establishment of the vegetation cover on the rehabilitated sites to the point where it is self-sustaining. Protect rehabilitation areas until the area is self-sustaining. Diversion trenches and storm water measures must be maintained. Water management facilities must stay operational and maintained and monitored until such a stage is reached where it is no longer necessary. The development areas must be shaped to make it safe. All the monitoring and reporting on the management and rehabilitation issues to the authorities must continue till closure of the site is approved. Monitor and manage invader species and alien species on the rehabilitated land until the natural vegetation can outperform the invaders or aliens. 		
	 Refer to mitigation measures for the construction phase needed during the closure phase that are relevant. 		
Negative effect of human activities on fauna and road mortalities	 No staff should be accommodated on the site. If practical, construction workers should stay in one of the nearby villages and transported daily to the site. 	Decommissioning phase	Developer
	 The ECO should regularly inspect the site, including storage facilities and compounds and eradicate any invasive or exotic plants and animals. Maintain proper firebreaks around the entire development footprint. Educate construction workers regarding risks and correct disposal of cigarettes. More fauna is normally killed the faster vehicles travel. A speed limit should be enforced (preferably 20 km/hour). It can be considered to install speed bumps in sections where the speed limit tends to be disobeyed. (Speed limits will also lessen the probability of road accidents and their negative consequences). Travelling at night should be avoided or limited as much as possible. 		

POTENTIAL ENVIRONMENTAL	RECOMMENDED MITIGATION MEASURES			
IMPACT DURING DECOMMISSIONING (NATURE OF THE IMPACT)		Management and mitigation measures	Timeframe	Responsibility
Edge effect	1.	The Contractor should be responsible for implementing a programme of	Decommissioning	Developer
		weed control.	phase	
	2.	Present exotic and invasive plant species should be eradicated at the site.		
	3.	By no means should any declared invaders, be planted or allowed to		
		establish if the development is approved.		
	4.	All exotic vegetation must be removed from the site (if present).		
Erosion and loss of topsoil	1.	Maintain where possible all vegetation cover and facilitate re-vegetation	Decommissioning	Developer
		of denuded areas throughout the site, to stabilize disturbed soil against	phase	
		erosion.		
	2.	Undertake a periodic site inspection to record the occurrence of and re-		
		vegetation progress of all areas that require re-vegetation. This must be		
		undertaken every 4 months during the decommissioning phase, and then		
		every 6 months after completion of decommissioning, until final sign-off is		
		achieved.		
	3.	If an activity will mechanically disturb the soil below surface in any way,		
		then any available topsoil should first be stripped from the entire surface		
		to be disturbed and stockpiled for re-spreading during rehabilitation.		
		During rehabilitation, the stockpiled topsoil must be evenly spread over		
		the entire disturbed surface.		
	4.	Record GPS positions of all occurrences of below-surface soil disturbance		
		(e.g., excavations). Record the date of topsoil stripping and replacement.		
		Check that topsoil covers the entire disturbed area.		
		Air Pollution Responsibility		
Air pollution responsibility	1.	Regular maintenance of equipment to ensure reduced exhaust emissions.	Decommissioning	Developer
	2.	A speed limit should be enforced on dirt roads (preferably 20 km/h).	phase	
	3.	Implement standard dust control measures, including periodic spraying		
		(frequency will depend on many factors including weather conditions, soil		
		composition and traffic intensity and must thus be adapted on an on-going		
		basis) of construction areas and access roads, and ensure that these are		
		continuously monitored to ensure effective implementation.		

POTENTIAL ENVIRONMENTAL	RECOMMENDED MITIGATION MEASURES							
IMPACT DURING DECOMMISSIONING (NATURE OF THE IMPACT)	Management and mitigation measures	Timeframe	Responsibility					
	Noise and Vibrations							
Noise and vibrations	 Noise and Vibrations The decommissioning phase must aim to adhere to the relevant noise regulations and limit noise to within standard working hours in order to reduce disturbance of dwellings in close proximity to the development. Any noisy fixed facilities should be located away from noise sensitive areas. Truck traffic should be routed away from noise sensitive areas, where possible. Noise levels must be kept within acceptable limits. Noisy operations should be combined so that they occur where possible at the same time. Construction workers to wear necessary ear protection gear. Noise from labourers must be controlled. Noise suppression measures must be applied to all construction equipment. Construction equipment must be kept in good working order and where appropriate fitted with silencers which are kept in good working order, the Contractor may be instructed to remove the offending vehicle or machinery from site. The Contractor must take measures to discourage labourers from loitering in the area and causing noise disturbance. Where possible labour shall be transported to and from the site by the Contractor or his Sub-Contractors by the Contractors own transport. 	Decommissioning phase	Developer					
	 Applying regular and thorough maintenance schedules to equipment and processes. 							
Site specific mitigation measures	 During decommissioning care should be taken to ensure that noise from construction vehicles and plant equipment does not intrude on the surrounding residential areas. 	Decommissioning phase	Developer					

POTENTIAL ENVIRONMENTAL IMPACT DURING DECOMMISSIONING (NATURE OF THE IMPACT)		RECOMMENDED MITIGATION MEASURES							
		Management and mitigation measures	Timeframe	Responsibility					
	2.	Gravel roads used should be kept in good order. Corrugations and							
		drainage ruts should not be allowed to develop.							
		Decommissioning Traffic							
Decommissioning traffic	1.	Routes and required access roads must be clearly defined.	Decommissioning	Developer					
	2.	The removal of equipment must be undertaken with the minimum	phase						
		amount of trips to reduce the carbon footprint of these activities.							
	3.	Access of all vehicles must be strictly controlled, especially during wet							
		weather to avoid compaction and damage to the topsoil structure.							
	4.	Damping down of the un-surfaced roads must be implemented to reduce							
		dust and nuisance.							
	5.	Vehicles and equipment must be serviced regularly to avoid the							
		contamination of soil from oil and hydraulic fluid leaks etc.							
	6.	Servicing must be done in dedicated service areas on site or else off site if							
		no such area exists.							
	7.	Oil changes must take place on a concrete platform and over a drip tray to							
		avoid pollution.							
	8.	Soils compacted by construction vehicles shall be deep ripped to loosen							
		compacted layers and re-graded to even running levels.							
Access	1.	The main routes on the site must be clearly signposted and printed	Decommissioning	Developer					
		delivery maps must be issued to all suppliers and Sub-contractors.	phase						
	2.	Contractor must clearly mark all access roads. Roads not to be used must							
		be marked with a "NO ENTRY for construction vehicles" sign.							
Noise	1.	Movement of heavy construction vehicles through residential areas must	Decommissioning	Developer					
		be timed to avoid peak morning and evening traffic periods. In addition,	phase						
		movement of heavy construction vehicles through residential areas must							
		not take place over weekends.							

POTENTIAL ENVIRONMENTAL	RECOMMENDED MITIGATION MEASURES							
IMPACT DURING DECOMMISSIONING (NATURE OF THE IMPACT)		Management and mitigation measures	Timeframe	Responsibility				
General	1.	The Contractor must meet safety requirements under all circumstances.	Decommissioning	Developer				
		All equipment transported must be clearly labelled as to their potential	phase					
		hazards according to specifications. All the required safety labelling on the						
		containers and trucks used must be in place.						
	2.	The Contractor must ensure that all the necessary precautions against						
		damage to the environment and injury to persons are taken.						
	3.	Care for the safety and security of community members crossing access						
		roads must receive priority at all times.						
	_	Visual Impact						
Visual impact	1.	Ensure that vegetation is not unnecessarily cleared or removed during the	Decommissioning	Developer				
		decommissioning.	phase					
	2.	Reduce the decommissioning period through careful logistical planning						
		and productive implementation of resources.						
	3.	Plan the placement of laydown areas and potential temporary						
		construction camps in order to minimise vegetation clearing (i.e., in						
		already disturbed areas) where possible.						
	4.	Restrict the activities and movement of construction workers and vehicles						
		to the immediate construction site and existing access roads.						
	5.	Implement good housekeeping through the removal of rubble, litter and						
		construction material, if it is not removed daily to a registered landfill site,						
		then it should be stored appropriately until removal can take place.						
	6.	Dust suppression should be implemented especially near roads where						
		dust may cause reduced visibility. Due to a scarcity of water in the region,						
		contractors should source alternative ways to implement dust						
		suppression. One such way could be the use of fine gravel stone on roads						
		with heavy traffic.						
	7.	Restrict activities to daylight hours in order to negate or reduce the visual						
		impact associated with lighting.						
	8.	Rehabilitate all disturbed areas, construction areas, roads, slopes etc.						
		immediately after the completion of decommissioning activities.						

POTENTIAL ENVIRONMENTAL		RECOMMENDED MITIGATION MEASU	RES	S		
IMPACT DURING DECOMMISSIONING (NATURE OF THE IMPACT)		Management and mitigation measures	Timeframe	Responsibility		
		Avifaunal Impact				
Direct mortality due to earthworks,	1.	All personnel should undergo environmental awareness training including	Decommissioning	Developer		
vehicle collisions and persecution		educating about not harming or collecting avifauna species;	phase			
	2.	Prior to commencing work each day, two individuals should traverse the				
		working area in order to disturb any avifauna and so they have a chance to vacate;				
	3.	Any avifauna threatened by the construction activities must be removed				
		safely by an appropriately qualified environmental officer or removal specialist;				
	4.	All construction vehicles must adhere to a speed limit of maximum 20 km/h to avoid collisions. Appropriate speed control measures and signs must be erected;				
	5.	All hazardous materials, if any, should be stored in the appropriate manner to prevent contamination of the site. Any accidental chemical, fuel and oil spills that occur at the site should be cleaned up in the appropriate manner;				
	6.	All infrastructure must be removed if the facility is decommissioned; and				
	7.	The PAOI must be rehabilitated, and a management plan must be in place to ensure that it is done successfully to restore the avifauna community and their associated habitat.				
Continued habitat degradation due to	1.	Rehabilitation in accordance with the Rehabilitation Plan for the	Decommissioning	Developer		
Invasive Alien Plant encroachment		development must be undertaken in areas disturbed during the	phase			
and erosion		decommissioning phase as developed by a specialist;				

Table 2-7: Proposed Mitigation Measures during the Post Closure Phase

POTENTIAL ENVIRONMENTAL IMPACT	RECOMMENDED MITIGATION MEASURES						
DURING POST CLOSURE (NATURE OF THE IMPACT)	Management and mitigation measures	Timeframe	Responsibility				
Due to the permanent nature of the proposed de phase of the proposed development.	Due to the permanent nature of the proposed development, it is unlikely that closure will be implemented. No impacts are therefore anticipated for the post closure						

The successful implementation of the conditions of the EMPr and EA is dependent on the adequate distribution of the requirements of the said conditions to all stakeholder associated with the proposed Utopia Solar PV 1 Facility. An Environmental Awareness Plan must be commissioned by the Developer prior to commencement of pre-construction activities, to familiarise all the members of the Project Management Team and their respective employees with the conditions of the EMPr and EA.

The implementation of the Environmental Awareness Plan should include the following:

- Compilation of summaries of the conditions of the EMPr and EA;
- Distribution of summaries and full documents to members of the Project Management Team;
- Induction of all employees (the SHE Representative should induct all construction workers) and visitors prior to commencement of site clearing and construction activities making them aware of:
 - Legal obligations as per NEMA, EMPr and EA;
 - Roles and responsibilities;
 - o Mitigation measures applicable to their functions on site; and
 - Potential penalties for non-compliance.

The Environmental Awareness Plan must take into account the preferred language of the employees on site and must be presented in a language that they will understand.

The key to the successful implementation of the EMPr is appropriate monitoring and review to ensure effective functioning of the EMPr and to identify and implement corrective measures in a timely manner. In the event where discrepancies are identified, the problem must be investigated and attended to. All the results obtained during environmental monitoring must be documented for audit purposes.

An audit of the environmental monitoring and management actions undertaken is essential to ensure that it is effective in operation, is meeting specified goals, and performs in accordance with relevant regulations and standards. Audits should be conducted during the construction phase of the facility to ensure compliance with the management measures contained in the EMPr. The construction audit schedule is as follows:

- Monthly internal audits by the SHE representative / ECO;
- One post-construction audit by an independent external auditor;
- Annual internal audits for the first five years of the operational phase; and
- Audits every five years of the overall compliance to the EA and EMPr conditions and recommendations for amendments for the remainder of the life of the Utopia Solar PV 1 Facility.

The audits will incorporate the monthly reports submitted by the SHE Representative. The frequency of the operational phase audits may be increased should the findings of the audits find that the conditions of the EMPr and EA are not being complied with. Amendments to the EMPr may be required as the project proceeds. The EMPr must be reviewed annually during the operational phase and any proposed amendments to the EMPr, as may be specified in the audit reports, must be confirmed with the Developer prior to being issued as a formal amendment application to DFFE. Copies of the amendments will be issued to all registered I&APs.

Appendices

Appendix A: CV of the EAP

Appendix B: Bird incident form

	Bird Incident Form							
PV facility name	PV facility name:							
Observer name								
Date:	Time:							
The incident:	Туре:							
The meldent.	Likely cause:							
	Species:							
The animal:	Age class:							
The animal.	Sex:							
	Condition of remains:							
Location:	GPS:							
Location.	Nearest PV hardware:							
Remarks:								
Photos:								

APPENDIX C: ENVIRONMENTAL AWARENESS AND FIRE MANAGEMENT PLAN

	Impact	Mitigation/Manageme		Mitigation/Management	Monitoring			
		nt Objectives		Actions	Methodology	Frequency	Responsibility	
				A. DESIGN PHAS	Ē			
1.	Potential impacts resulting from the	Prevent non-compliance with the conditions of the	1.	Audit the implementation of the EMPr requirements.	Audit report on compliance with actions and monitoring requirements.	Weekly	Project Developer	
	lack of overall compliance with the conditions of the EA (issued by the DEA).	EA.	2.	Establish clear and transparent reporting of the activities undertaken with regard to all recommendations included in the EMPr.	Audit report on compliance with actions and monitoring requirements.	Weekly	Project Developer	
				B. CONSTRUCTION P	PHASE			
1.	Potential risk of fire due to construction activities or behaviour	Prevent fire on site resulting of workers smoking or starting fires (i.e., cooking,	1.	Designate smoking areas, as well as areas for cooking, where the fire hazard could be regarded as insignificant.	Ad-hoc checks to ensure workers are smoking or cooking in designated areas only.	Daily	ECO & Contractor	
	of staff on site during the construction phase.	ff on site during heating purposes). 2 onstruction	2.	Educate workers on the dangers of open and/or unattended fires.	Ensure fire safety requirements are well understood and respected by construction personnel. Carry out Environmental Awareness Training. Conduct audits of the signed attendance registers.	On-going Once-off training and ensure that all new staff are inducted Monthly	ECO & Contractor ECO/ Contractor ECO	
			3.	3.	Open fires must be prohibited. Appropriate fire safety training should also be provided to staff that are to be on the site for the duration of the construction phase.	Ensure fire safety requirements are well understood and respected by construction personnel. Provide basic fire safety training.	On-going	ECO & Contractor
		4.	Ensure that cooking takes place in a designated area shown on the site map. Ensure that no firewood or kindling may be gathered from the site or surrounds.	Check compliance with specified conditions using a report card and allocate fines when necessary.	On-going	ECO & Contractor		
		5.	Fire-fighting equipment must be made available at various appropriate locations on the construction site.	Ensure fire safety requirements are well understood and respected by workers. Assurance of functionality of fire extinguishers via inspections and certification by an accredited fire service	On-going Bi-annually	ECO & Contractors Contractor		

Impact	Mitigation/Manageme	Mitigation/Management	Monitoring			
	nt Objectives	Actions	Methodology	Frequency	Responsibility	
			company.			
2. Inappropriate behaviour of civil contractors and sub- contractors during the	Prevent unnecessary impacts 1. on the surrounding environment by ensuring that contractors are aware of	 Ensure that the EMPr and the EA (should it be granted by the DEA), are included in all tender documentation and contractors and sub- contractor's contracts. 	Check compliance with specified conditions using a report card and allocate fines when necessary.	On-going	ECO & Contractor	
construction phase.	the requirements of the EMPr. Ensure that contractors and	 Contractors and sub-contractors must use the ablution facilities situated in a designated area within the site; and no bathing/washing should be permitted outside the designated area. 	Check compliance with specified conditions using a report card and allocate fines when necessary.	On-going	ECO & Contractor	
	sub-contractors do not induce impacts on the surrounding environment as a result of unplanned pollution on site. Ensure that actions by on- site contractors and sub- contractors and workers are properly managed in order to minimise impacts to surrounding environment.	 All litter will be deposited in a clearly labelled, closed, animal-proof disposal bin in the construction area; particular attention needs to be paid to food waste. 	Check compliance with specified conditions using a report card and allocate fines when necessary.	On-going	ECO & Contractor	
		 No person other than qualified specialist or personnel authorised by the Project Developer, will disturb or remove plants outside the demarcated construction area. 	Check compliance with specified conditions using a report card and allocate fines when necessary.	On-going	ECO & Contractor	
		 No person other than qualified specialist or personnel authorised by the Project Developer, will disturb animals on the site. 	Check compliance with specified conditions using a report card and allocate fines when necessary.	On-going	ECO & Contractor	
		 Educate workers on site about suitable behaviour on site and initiate environmental awareness. Staff must be informed that no trapping, snaring or feeding of any animal will be allowed. 	Carry out Environmental Awareness Training. Conduct audits of the signed attendance registers	Once-off training and ensure that all new staff are inducted. Monthly	Contractor/ ECO ECO	
 Inappropriate planning and of site camp establishment. 	Ensure that environmental issues are taken into consideration in the planning for site establishment.	 All construction activities, materials, equipment and personnel must be restricted to the actual construction area specified (as required to undertake the construction work). The construction area must be demarcated by the Contractor. 	Monitor compliance and record non- compliance and incidents.	Before construction	ECO	

Impact	Mitigation/Manageme		Mitigation/Management	Monitoring			
	nt Objectives		Actions	Methodology	Frequency	Responsibility	
		2.	The Contractor should install and maintain Construction Site Information Boards in the position, quantity, design and dimensions specified by the Project Developer.	Monitor compliance and record non- compliance and incidents.	Before construction	ECO	
		3.	General building materials should be stored in appropriate designated areas on site such that there will be no runoff from these areas towards sensitive systems. The site camp must be removed after construction.	Monitor compliance and record non- compliance and incidents.	Before construction	ECO	
 Increased animal road mortality. 	Reduction in animal mortality.	1.	The construction staff should be made aware of the presence of fauna and within the proposed project area. The construction personnel and staff must also be made aware of the general speed limits on site and must be alert at all times for potential crossings and should be trained on how to react in these situations.	Carry out Environmental Awareness Training. Conduct audits of the signed attendance registers.	Once-off training and ensure that all new staff are inducted. Monthly	Contractor/ ECO ECO	
		2.	To ensure that animals are not attracted to the site (and potentially resulting in increased road mortality), the waste collection bins and skips should be covered with suitable material, where appropriate, and the site camp must be kept clean on a daily basis.	Monitor the activities via visual inspections, and record and report any non-compliance.	Daily	Contractor & ECO	
		3.	Establish a monitoring programme to record the number of faunal road mortalities and collisions. If it is established that the number of collisions and faunal fatalities increase within an area, particularly with regards to smaller species (reptiles), then measures such as exclusion fences within these areas only should be installed.	Appropriate monitoring and recording should be undertaken. Exclusion fences should be installed, if needed to direct animals to safe road crossings.	Weekly As required	ECO ECO & Contractor	
 Increased energy consumption during the construction phase. 	Reduce energy consumption where possible.	1.	Encourage the use of energy saving equipment at the site camp site (such as low voltage lights and low-pressure taps) and promote recycling. Construction personnel must be made aware of	Contractor to monitor energy usage via audits. Carry out Environmental Awareness Training.	Monthly Once-off training and ensure that all	Contractor Contractor/ ECO	
p			energy conservation practices as part of the	Conduct audits of the signed attendance	new staff are	ECO	

Impact	Mitigation/Manageme		Mitigation/Management	Monitoring			
	nt Objectives		Actions	Methodology	Frequency	Responsibility	
			Environmental Awareness Training programme.	registers.	inducted.		
-	Reduce water usage during the construction phase.	1.	 Water conservation should be practiced as follows: Cleaning methods utilised for cleaning vehicles, floors, etc. should aim to minimise water use (e.g., sweep before wash-down). Ensure that regular audits of water systems are conducted to identify possible water leakages. 	Monitor via site audits and record non- compliance and incidents.	Monthly Monthly	ECO	
		2.	Avoid the use of potable water for dust suppression during the construction phase and consider the use of alternative approved sources, where possible.	Monitor via site audits and record non- compliance and incidents.	Monthly	ECO	
		3.	Make construction personnel aware of the importance of limiting water wastage, as well as reducing water use.	Carry out Environmental Awareness Training with a discussion on water usage and conservation. Conduct audits of the signed attendance	Once-off training and ensure that all new staff are inducted.	Contractor/ ECO ECO	
				registers.	Monthly		
			C. OPERATIONAL P	HASE			
 Potential risk of fire due to behaviour of staff on site during 	Ensure appropriate and efficient fire prevention during the operational	1.	Designate smoking areas as well as areas for cooking, where the fire hazard could be regarded as insignificant.	Random inspections during a month to ensure workers are smoking or starting fires in designated areas only.	Monthly	Facility Manager	
the operational phase.	phase.	2.	Educate workers on the dangers of open and/or unattended fires.	Ensure fire safety requirements are well understood and respected by operational	On-going	Facility Manager	
				personnel.	Once-off training and ensure that all	Facility Manager	
				Carry out Environmental Awareness Training.	new staff are inducted.	Facility Manager	
				Conduct audits of the signed attendance registers.	Monthly		

Impact	Mitigation/Manageme		Mitigation/Management	Monitoring			
	nt Objectives		Actions	Methodology	Frequency	Responsibility	
		3.	Open fires must be prohibited. Appropriate fire safety training should also be provided to staff that are to be on the site for the duration of the operational phase.	Ensure fire safety requirements are well understood and respected by operational personnel. Provide basic fire safety training.	On-going	Project Developer	
		4.	Ensure that adequate fire-fighting equipment is available and easily accessible on site.	Ensure fire safety requirements are well understood and respected by workers. Assurance of functionality of fire	On-going Bi-annually	Facility Manager Project Developer	
				extinguishers via inspections and certification by an accredited fire service company.			
 Increased energy consumption during the operational phase. 	Reduce energy consumption where possible.	1.	Encourage the use of energy saving equipment at the PV facility (such as low voltage lights and low- pressure taps) and promote recycling. Operational personnel must be made aware of energy conservation practices as part of the environmental awareness training programme.	Monitor energy usage via site investigations. Conduct training for all operational personnel.	Monthly As and when required and ensure that all new staff are inducted.	Facility Manager Project Developer	
 Impact on the regional water balance as a result of increased water usage. 	Reduce water usage during operations.	1.	 Water conservation to be practiced in line with Energy Saving Policies as follows: Cleaning methods utilised for cleaning vehicles, floors, the offices etc. should aim to minimise water use (e.g., sweep before wash-down). Where possible, encourage the re-use of water. Ensure that regular audits of water systems are conducted to identify possible water leakages. Consider installing water saving devices (e.g. dual flush toilets, automatic shut-off taps, etc.). 	Record water usage during the operational phase, conduct audits and record non- compliance and incidents.	Monthly	Facility Manager	
		2.	Carry out environmental awareness training with a	Conduct training for all operational	As and when	Facility Manager	

Impact	Mitigation/Manageme	Mitigation/Management	Monitoring			
	nt Objectives	Actions	Methodology	Frequency	Responsibility	
		discussion on water usage and conservation and make operational personnel aware of the importance of limiting water wastage.	personnel.	required during operations and ensure that all new staff are inducted.		
 Non respect of waste management practices. 	Minimise the production of general waste.	 Control and implement waste management plans. Ensure that relevant legislative requirements are respected. 	Control of waste management practices throughout operation phase.	Monthly	Facility Manager	
	Ensure compliance with relevant waste management legislation.	 Determine specific areas on site for temporary management of waste. 	Control of waste management practices throughout operation phase.	Monthly	Facility Manager	
		3. Promote waste reduction, re-use, and recycling opportunities on site during the operation phase.	Monitor waste generation and collection throughout operation.	Monthly	Facility Manager	
	Minimise pollution of the environment.	 Ensure an adequate and sustainable use of resources. 	Monitor waste generation and collection throughout operation.	Monthly	Facility Manager	
 Excessive generation of wastewater on site during the operation 	Maintain reasonable levels of wastewater generation.	 Wastewater must be collected and disposed of at a suitable licenced disposal facility. Proof of disposal (i.e., waste disposal slips or waybills) 	Wastewater generation to be monitored throughout the operational phase.	Quarterly	Facility Manager	
phase.		should be retained on file for auditing purposes.	Monitor waste disposal slips and waybills via site audits and record non-compliance and incidents.			
		D. DECOMMISIONING	PHASE			

1. Ensure that the construction mitigation and management measures are adhered to during the decommissioning phase.

APPENDIX D: ALIEN INVASIVE VEGETATION MANAGEMENT PLAN

Project aspect	Mitigation	Management actions	Moni	itoring	
	Objectives	ectives	Methodology	Frequency	Responsibility
		A. CONSTRUCTION	PHASE		
1. Impacts due to establishment of alien invasive plants.	Avoid establishment and spread of alien invasive plants due to the project activities.	 Establish an ongoing monitoring programme for construction phase to detect and quantify any alien species that may become established and identify the problem species (as per Conservation of Agricultural Resources Act and Biodiversity Act). 	Prepare monitoring programme which will monitor the presence of alien invasive species on the site. If any alien invasive species are detected then the distribution of these should be mapped (GPS co- ordinates of plants or concentrations of plants), number of individuals (whole site), age and/or size classes of plants and aerial cover of plants. The results should be interpreted in terms of the risk posed to sensitive habitats within and surrounding the project area.	Once-off	ECO and Contractor
		2. Do not import soil stockpiles from areas with alien plants.	Monitor the presence of alien invasive species on the development site.	On-going	ECO and Contractor
		3. Rehabilitate disturbed areas as quickly as possible.	Rehabilitate disturbed areas and monitor the presence of alien invasive species on the development site.	On-going	ECO and Contractor
		4. Keep disturbance of indigenous vegetation to a minimum.	Monitor and manage vegetation clearing	On-going	ECO and Contractor

Project aspect	Mitigation	Management actions	Moni	toring	
	Objectives		Methodology	Frequency	Responsibility
		5. Immediately control any alien plants that become	If any alien invasive species are detected	On-going	ECO and Contractor
		established using registered control methods.	then the distribution of these should be		
			mapped (GPS co- ordinates of plants or		
			concentrations of plants), number of		
			individuals (whole site), age and/or size		
			classes of plants and aerial cover of plants.		
			The results should be interpreted in terms		
			of the risk posed to sensitive habitats within		
			and surrounding the project area. Any alien		
			invasive should be cleared from site.		
		6. Machinery/plant equipment used for construction must be	Clean equipment prior to it coming on site.	On-going	ECO and Contractor
		cleaned prior to coming to site			
		7. The shallow topsoil layer must be stockpiled separately	Stockpile the topsoil layer (0.5m top layer of	Daily (stockpiling) and	ECO and Contractor
		from the subsoil layers, should the excavation exceed 0.5	soil) separately and used on site following	once-off for the	
		m. When the construction has been completed, the topsoil	the construction phase.	reinstatement of the	
		layers, which contain seed and vegetative material, should	Establish an effective record keeping system	topsoil layer	
		be reinstated last to allow plants to rapidly re-colonise the	for each area where soil is disturbed for		
		bare soil areas	constructional purposes. These records		
			should be included in environmental		
			performance reports and should include all		
			the records below: Record the GPS		
			coordinates of each area.		
			Record the date of topsoil stripping.		

Project aspect	Mitigation	Management actions	Moni	toring	
	Objectives		Methodology	Frequency	Responsibility
			Record the GPS coordinates of where the topsoil is stockpiled. Record the date of cessation of constructional (or operational) activities at the particular site. Photograph the area on cessation of constructional activities. Record date and depth of re- spreading of topsoil. Photograph the area on completion of rehabilitation and on an annual basis thereafter to show vegetation establishment and evaluate progress of restoration over time.		
 Impacts due to establishme nt of alien invasive plants. 	Avoid establishment and spread of alien invasive plants.	 Continue with ongoing monitoring programme to detect and quantify any alien species that may become established and identify the problem species during operational phase. 	PHASE Annual audit of project area and immediate surroundings. If any alien invasive species are detected then the distribution of these should be mapped (GPS co- ordinates of plants or concentrations of plants), number of individuals (whole site), age and/or size classes of plants and aerial cover of plants. The results should be interpreted in terms of the risk posed to sensitive habitats within and surrounding the project area.	Annual	Operations and Maintenance Contractor

Project aspect	Mitigation	Management actions	Monitoring		
	Objectives		Methodology	Frequency	Responsibility
		2. Immediately control any alien plants that become established using registered control methods.	Take action to control alien plants as advised by a specialist.	Immediately	Operations and Maintenance
		C. DECOMMISSIONII	NG PHASE		
 Rehabilitatio n of flora on site and alien plant removal 	Re-vegetation of the disturbed site is aimed at approximating as near as possible the	 All natural areas must be rehabilitated with species indigenous to the area. Re-seed with locally- sourced seed of indigenous grass species that were recorded on site pre-construction. 	Final external audit of area to confirm that area is rehabilitated to an acceptable level.	Once off	Lead Contractor with advice from specialist
programme.	natural vegetative conditions prevailing prior to operational.	2. Maintain alien plant removal programme for 5 years after rehabilitation.	Monitor newly disturbed areas where infrastructure has been removed to detect and quantify any aliens that may become established for 5 years after decommissioning and rehabilitation. Final external audit of area to confirm that area is free of alien invasive plants after 5 years.	Once off Yearly	Operations and Maintenance Contractor with advice from specialist

APPENDIX F: OPEN SPACE MANAGEMENT PLAN

	Mitigation		Moni	toring	
Project aspect	Objectives	Management actions	Methodology	Frequency	Responsibility
	1	A. DESIGN PI	IASE	I	
 Loss of vegetation and habitat fragmentation. 	Keeping the area cleared of vegetation to a minimum.	 Clearing of vegetation should be kept to a minimum and take into consideration the sensitivities on site. 	Ensure that solar panel/array design and layout is uniform and well- adapted to the surrounding environment and that no areas are cleared of vegetation that are not required as part of the construction of the various infrastructure.	Once-off during design	Project Developer
2. Permanent barriers to animal movement and habitat fragmentation.	The reduction in the impact that barrier will have on animal movement within the area.	1. Fencing should allow for the passage of small and medium sized mammals and all forms of mesh fencing should be avoided.	This should be monitored by the ECO during the construction phase to determine where these measures should be installed.	Once-off during design	Contractor
		2. All remaining areas that are not impacted upon by the proposed development footprint should remain unfenced to allow for movement corridors between the remainder of the farm.	This should be monitored by the ECO during the construction phase to determine whether this has been done.	Once-off during design	Project Developer
		 Pigtails and/or flappers should be installed on the overhead cables where known flight paths of birds occur. 	This should be monitored by the ECO during the construction phase to determine where these measures should be installed.	Once-off during design	Contractor
		B. CONSTRUCTIO	N PHASE		
1. Potential visual intrusion of construction activities on existing views of sensitive visual	Limiting negative visual impact caused by construction activities.	1. Preparation of the solar field area and solar field construction should be phased in a way that makes practical sense in order to minimise the area of soil exposed and the shortest duration of exposure.	Plan activities during the construction phase so that is it optimally phased.	As required	ECO and Contractor

	Mitigation		Monitoring		
Project aspect	Objectives	Management actions	Methodology	Frequency	Responsibility
2. Visual impacts of construction activities on the regional	Limiting negative visual impact caused by	 Maintain good housekeeping on site to avoid litter and minimise waste. 	Monitor throughout construction phase.	Continually as required	ECO and Contractor
on the regional environment.	construction activities.	2. Demarcate clearance areas and minimise surface disturbance.	Monitor throughout construction phase.	Continually as required	ECO and Contractor
		3. Rehabilitation of temporarily cleared sites should start as soon as possible.	Monitor throughout construction phase.	Continually as required	ECO and Contractor
		4. 4Implement dust suppression management actions.	Monitor throughout construction phase.	Continually as required	ECO and Contractor
animal movement and the impachabitat fragmentation. barrier will		 Pigtails and/or flappers should be installed on the overhead cables where known flight paths of birds occur. 	The flight paths and birds observed in the area should be monitored by the ECO during the construction phase to determine where these measures should be installed.	Daily	ECO and Contractor
	movement within - the area.	 Fencing should allow for the passage of small and medium sized mammals and all forms of mesh fencing should be avoided. 	This should be monitored by the ECO during the operational phase to determine whether this is effective.	Once-off during design	Contractor
		C. OPERATIONA	L PHASE		
 Potential visual intrusion of the proposed solar energy facility on the views of sensitive visual receptors. 	Maintain an appropriate visual quality of solar energy facility to reduce visual impact on the rural landscape	 Painted features should be maintained and repainted. 	Continually as required.	During the operational phase	Operations and Maintenance Contractor

	Mitigation		Moni	toring	
Project aspect	Objectives	Management actions	Methodology	Frequency	Responsibility
 Potential impact of night lighting of a large solar energy facility on the nightscape of the region. 	Ensure design and layout of facility and security lighting is managed. It will minimise light spill beyond project boundaries.	 Develop a lighting plan that will minimise light spill beyond project boundaries, avoid up- lighting and minimise lights in line with safety and security. The lighting plan should include and consider the following: A lighting plan that documents the design, layout and technology used for lighting purposes should be prepared, indicating how nightscape impacts will be minimised; The lighting plan should include a process for promptly addressing and mitigating complaints about potential lighting impacts; Lighting of the facility should not exceed, in number of lights and brightness, the minimum required for safety and security; Uplighting and glare (bright light) should be minimised using appropriate screening; Low-pressure sodium light sources should be used to reduce light pollution; Light fixtures should not spill light beyond the project boundary; Timer switches or motion detectors should be used to control lighting in areas that are not occupied continuously; and Lights should be switched off when not in use whenever it is in line with safety and security. 	Develop lighting plan and ensure that requirements are adhered to.	Monthly for the first year and then yearly	Project Developer

		Mitigation		Mon	toring	
	Project aspect	Objectives	Management actions	Methodology	Frequency	Responsibility
3.	Visual impacts due to the intrusion of a utility-scale solar energy facility on views of sensitive visual receptors.	Reduce effects of the intrusion of a utility-scale solar energy facility on views of sensitive visual receptors.	 Painted features should be maintained and repainted when colour fades or paint flakes. 	Ensure a good maintenance of the paint on all painted surface of the solar facility and associated buildings.	Twice a year	Operations and Maintenance Contractor
4.	Permanent barriers to animal movement and habitat fragmentation.	Avoid or reduce bird collisions with or due to infrastructure related to the project.	1. The impact on birds must be monitored by environmental staff member during the first six months of the operational phases for each of the projects and in conjunction with any efforts made by Eskom through management measures included in their OEMP in minimising bird collisions.	injury or other bird- related incidents (with GPS coordinates).	Weekly for the first month, thereafter, monthly	Project Developer
			2. Annual monitoring by an avifaunal specialist. This should be based on a minimum of 3-5 days observations.	Monitor the flight paths of birds occurring on site, noting which birds are seen.	Annually	Project Developer
			3. Any avian mortality or injury at the facility should be duly recorded and reported.	Record any bird fatalities and undertake the necessary reporting to EWT or relevant authority.	When required	Project Developer
			D. DECOMMISSION	IING PHASE		
1.	No specific impacts are associated with the decommissioning phase other than those from the operational phase that		 Disturbed and transformed areas should be contoured to approximate naturally occurring slopes to avoid lines and forms that will contrast with the existing landscapes 	Final external audit of area to confirm that area is rehabilitated to an acceptable level.	Once off	Project Developer

	Mitigation		Monitoring		
Project aspect	Objectives	Management actions	Methodology	Frequency	Responsibility
will still be relevant for the duration of the decommissioning phase due to on- going occupation of the area.		 Stockpiled topsoil should be reapplied to disturbed areas and these areas should be re- vegetated using a mix of native species in such a way that the areas will form as little contrast in form, line, colour and texture with the surrounding undisturbed landscape. 	Final external audit of area to confirm that area is rehabilitated to an acceptable level.	Once off	Project Developer
		3. Edges of re-vegetated areas should be feathered to reduce form and line contrasts with surrounding undisturbed landscape.	Final external audit of area to confirm that area is rehabilitated to an acceptable level.	Once off	Project Developer
		4. Working at night should be avoided.	This should be monitored to ensure that it is being undertaken.	Continuous	Project Developer
		 Night lighting of reclamation sites should be minimised within requirements of safety and efficiency. 	This should be monitored to ensure that it is being undertaken.	Continuous	Project Developer

APPENDIX G: TRAFFIC MANAGEMENT PLAN INCLUDING TRANSPORTATION PLAN

			Monitoring			
Project aspect	Mitigation Objectives		Methodology	Frequency	Responsibility	
		A. DESIGN PHASE				
traffic that add generation. traffic ge will have	Manage impact that additional traffic generation will have on road network.	1. Should abnormal loads have to be transported by road to the site, a permit needs to be obtained from the Provincial Government Free State Department of Public Works, Roads and Transport	Ensure permits are obtained.	Once-off during final design phase	Contractor	
		2. Registration details must be supplied for all vehicles that will use the Transnet Service Road to obtain official permit. All permit applications must be submitted.	Ensure permits are obtained.	Once-off during final design phase	Contractor	
		3. Provide a Transport Traffic Plan to SANRAL	Prepare and submit plan.	Once-off during final design phase	Contractor	
 Decrease in quality surface condition of the roads. 	Limit the deterioration of surface road condition.	 A Road Maintenance Plan should be developed for the section of the Transnet Service Road that will be used and addresses the following: Grading requirements; Dust suppressant requirements; Drainage requirements; Signage; and Speed limits. 	Prepare plan.	Once-off during final design phase	Contractor	
	I	B. CONSTRUCTION PH	IASE	I		

				Monitoring	
Project aspect	Mitigation Objectives	Management actions	Methodology	Frequency	Responsibility
1. Increase traffic generation. Minimise the impact of the construction activities on the	impact of the construction activities on the	 Should abnormal loads have to be transported by road to the site, a permit needs to be obtained from the Provincial Government Free State (PGNW) Department of Public Works, Roads and Transport 	Ensure permits are obtained.	During construction	Contractor and ECO
	local traffic and avoid accidents with pedestrians, animals and other	2. Registration details must be supplied for all vehicles that will use the Transnet Service Road to obtain official permit. All permit applications must be submitted.	Ensure permits are obtained.	Once-off during final design phase	Contractor
	drivers on the surrounding tarred/gravel roads.	3. Ensure that roadworthy and safety standards are implemented at all time for all construction vehicles	Monitoring of condition of vehicles coming to site.	During construction	Contractor and ECO
	Toaus.	4. Plan trips so that it occurs during the day but avoid construction vehicles movement on the regional road during peak time (06:00-10:00 and 16:00-20:00).	Monitor and management traffic generated and when trips are made.	During construction	Contractor and ECO
 Accidents with pedestrians, animals and 	Avoidance of accidents.	 Roadkill monitoring programme (inclusive of wildlife collisions record keeping) should be established and a product such as Animex fences installed, if needed, to direct animals to safe road crossings. 	Appropriate monitoring should be undertaken and Clear-vu fences installed, if needed to direct animals to safe road crossings.	Weekly	Contractor and ECO
other drivers on the surrounding tarred/gravel		 Adhere to all speed limits applicable to all roads used. All heavy load vehicles maintain a speed limit of 20 km/hr in proposed section of the Transnet Freight Rail service road. 	Ensure that speed limits are adhered to.	Daily	Contractor and ECO
roads.		3. Implement clear and visible signalisation indicating movement of vehicles and when turning off or onto the Transnet Service Road to ensure safe entry and exit.	Implement clear signalisation.	On-going	Contractor and ECO
3. Impact on air quality due to dust	Limit the release of noise, pollutants and dust emissions.	 Implement management strategies for dust generation, e.g. apply dust suppressant on the Transnet Service Road, exposed areas and stockpiles. 	Ensure generation of dust to an adequate level.	On-going	Contractor and ECO

				Monitoring	
Project aspect	Mitigation Objectives	0	Methodology	Frequency	Responsibility
generation, noise and release of air pollutants from vehicles and		 Make provision for the repairing of subgrade deterioration (pot holes, dust holes) that might result due to loading of heavy construction vehicles on the proposed section. This requirement can be a condition-based frequency consensus must be made with the Technical Supervisor Earthworks. 	Make provision for repairs required to road.	Agree to with Transnet	Contractor and ECO
construction equipment.		3. Construction vehicles must have their lights on at all times. Lights to be properly set to no blind train drivers.	Ensure lights are on and properly set.	On-going	Contractor and ECO
		 Postpone or reduce dust-generating activities during periods with strong wind. 	Ensure dust management measures are in place to decrease the dust generated.	On-going	Contractor and ECO
		5. Earthworks may need to be rescheduled or the frequency of application of dust control/suppressant increased.	Ensure dust management measures are in place to decrease the dust generated.	On-going	Contractor and ECO
		 Ensure that all construction vehicles are roadworthy and respect the vehicle safety standards implemented by the Project Developer. 	Manage the air pollutants form construction vehicles through checking the condition of vehicles.	On-going	Contractor and ECO
		 Avoid using old and noisy construction equipment and ensure equipment is well maintained. 	Manage the air pollutants form construction vehicles through checking the condition of vehicles.	On-going	Contractor and ECO
 Decrease in quality surface condition of 	Limit the deterioration of surface road condition.	 Construction activities will have a higher impact than the normal road activity and therefore the road should be inspected on a weekly basis for structural damage. 	Ensure that road maintains current condition through photographic surveys and monitoring.	Weekly	Contractor and ECO

				Monitoring	
Project aspect	Mitigation Objectives	Management actions	Methodology	Frequency	Responsibility
the roads.		 Implement management strategies for dust generation, e.g. apply dust suppressant on the Transnet Service Road, exposed areas and stockpiles. 	Ensure dust management measures are in place to decrease the dust generated.	On-going	Contractor and ECO
5. Soil contaminatio n from leakage from battery (during	Avoid soil contamination during transportation and construction of batteries on site.	 The transport vehicle should be identified with symbols: the vehicle, must be correctly identified, following international conventions, symbols and colours, identifying the fact that corrosive and hazardous products are being transported. 	Check those trucks transporting batteries to site are appropriately identified with the required symbols.	0 0	Contractor and ECO
transport and on-site construction)		2. PPE should be provided for the transport team and they should be trained in the use of the equipment, in case of any accident.	Provide PPE to transport team.	On-going	Contractor and ECO
		3. Drivers and personnel on site dealing with the battery storage's hazardous wastes should always be trained in emergency procedures, including fire, spilling, etc. and how to contact emergency response teams. Besides this, they should be aware of the specific kind of hazardous material is being transported and how to deal with it.	Ensure that drivers and personnel are trained in handling the battery.	Monthly	Contractor and ECO
		C. OPERATIONAL PH	ASE		
 Increase traffic generation. 	Minimise the impact of the operational activities on the	1. Adhere to requirements made within Transport Traffic Plan.	Monitor the requirements as set out in the Plan as ensure that it is adhered to.	N	perations and Iaintenance ontractor

			Monitoring			
Project aspect	Mitigation Objectives	Management actions	Methodology	Frequency	Responsibility	
	local traffic and avoid accidents with pedestrians, animals and other	2. Limit access to the site to personnel.	Maintain register of who comes to site and restrict access to personnel.	On-going	Operations and Maintenance Contractor	
	drivers on the surrounding tarred/gravel roads.	3. Ensure that where possible, staff members carpool to site.	Monitor the requirements.	On-going	Operations and Maintenance Contractor	
 Impact on air quality due to dust generation, noise and release of air pollutants from vehicles and construction Equipment. 	Limit the release of noise, pollutants and dust emissions.	1. Limit noisy maintenance/operational activities to daytime only.	Restrict noisy work for to the day time.	Monthly	Operations and Maintenance Contractor	
Decrease in quality of surface condition of the roads.	Maintain condition of road.	1. Implement requirements of the Road Maintenance Plan.	Adhere to requirements of the Road Maintenance Plan.	On-going	Operations and Maintenance Contractor	
		D. DECOMMISSIONING	PHASE			

APPENDIX H: STORM WATER MANAGEMENT PLAN

Project aspect	Mitigation	Management actions		Monitoring	
· ·	Objectives	Wanagement actions	Methodology	Frequency	Responsibility
		A. DESIGN PHASE			
 Impact of the project if a detailed storm water 	Watercourses present on site should retain their existing functioning	1. Ensure that the development envelope avoids the watercourses (if any) shown in figures.	Check compliance with specified conditions.	Once-off during design followed by regular control	Contractor
plan is not correctly prepared.	and character through-out the lifetime of the solar facility.	 2. Prepare a detailed stormwater management plan outlining appropriate treatment measures to address runoff from disturbed portions of the site, such that they do not result in concentrated flows into natural water courses i.e: a) provision should be made for temporary or permanent measures that allow for attenuation, control of velocities and capturing of sediment upstream of natural water courses; b) do not result in any necessity for concrete or other lining of natural water courses to protect them from concentrated flows off the development; c) not divert flows out of their natural flow pathways, thus depriving downstream water courses of water. 	Check compliance with specified conditions.	Once-off during design followed by regular control	Contractor
		B. CONSTRUCTION PHASE			

Ducient concet	Ditiention			Monitoring	
Project aspect	Mitigation Objectives	Management actions	Methodology	Frequency	Responsibility
 Diversion and impedance surface water flows – Changes to the hydrological regime and increased potential for erosion and diversion and increased velocity of 	Prevent interference with natural run-off patterns, diverting flows and increasing the velocity of surface water flows.	 Stormwater and any run-off generated by the hard surfaces should be discharged into retention swales or areas with rock rip-rap. These could be used to enhance the sense of place, if they are planted with indigenous vegetation. 	Check compliance with specified conditions of the stormwater management plan.	Weekly or bi- weekly	ECO
		2. The energy dissipation structures should be placed in manner that flows are managed prior to being discharged back into the natural waters courses, thus not only preventing erosion, but would support the maintenance of natural base flows within these systems, i.e., hydrological regime (water quantity and quality) is maintained.	Check compliance with specified conditions of the stormwater management plan.	Weekly or bi- weekly	ECO
		 Any irrigation of the development area for landscaping or dust control purposes should be controlled, such that it does not result in any measurable increase in moisture being passed into natural drainage lines. 	Check compliance with specified conditions of the stormwater management plan.	Weekly or bi- weekly	ECO
		 Drainage along the sides of the roads should be designed so that it does not result in concentrated flows into water courses. 	Check compliance with specified conditions of the stormwater management plan.	Weekly or bi- weekly	Contractor and ECO

	Mitigation	N/ana compations		Monitoring				
Project aspect Mitigation Objectives		Management actions	Methodology	Frequency	Responsibility			
2. Impact of changes to water quality.	Prevent contamination of watercourse and decrease in water	 Chemical storage containers must be regularly inspected so that any leaks are detected early and be surrounded by bunds. 	Check compliance with specified conditions of the stormwater management plan.	Weekly or bi- weekly	ECO			
	quality.	2. Littering and contamination of water sources during construction must be prevented by effective construction camp management.	Check compliance with specified conditions of the stormwater management plan.	Weekly or bi- weekly	ECO			
		3. Emergency plans must be in place in case of spillages onto road surfaces and watercourses.	Check compliance with specified conditions of the stormwater management plan.	Weekly or bi- weekly	ECO			
		4. No stockpiling should take place within a watercourse.	Check compliance with specified conditions of the stormwater management plan.	Weekly or bi- weekly	ECO			
		-	-		 All stockpiles must be protected from erosion, stored on flat areas where run-off will be minimised, and be surrounded by bunds. 	Check compliance with specified conditions of the stormwater management plan.	Weekly or bi- weekly	ECO
		 Stockpiles must be located away from river channels i.e., greater than 32 m or outside of the 1:100 floodline whichever is greater. 	Check compliance with specified conditions of the stormwater management plan.	Weekly or bi- weekly	ECO			
		7. Erosion and sedimentation into water bodies must be minimised through the effective stabilisation (gabions and Reno mattresses) and the re-vegetation of any disturbed riverbanks.	Check compliance with specified conditions of the stormwater management plan.	Weekly or bi- weekly	ECO			

Ducient courset				Monitoring	
Project aspect	Mitigation Objectives	Management actions	Methodology	Frequency	Responsibility
		8. The construction camp and necessary ablution facilities meant for construction workers must beyond any buffer shown in Figure.	Check compliance with specified conditions of the stormwater management plan.	Weekly or bi- weekly	ECO
		 No ad hoc crossing of channels by vehicles during construction are allowed and access routes across the site should be are strictly demarcated. 	Check compliance with specified conditions of the stormwater management plan.	Weekly or bi- weekly	ECO
		10. No waste materials or sediments are left in the channel after construction.	Check compliance with specified conditions of the stormwater management plan.	Weekly or bi- weekly	Contractor and ECO
		 Use of "Irish Bridges" where applicable, strategically at various points to allow continuity of natural flow and water passage. Surface runoff may be collected by a system of drainage swales, but additional drainage ditches may be required in locations where there are no proposed roadways to conduct flow to the Irish Bridge flow passages. 	Check compliance with specified conditions of the stormwater management plan.	Monthly	Contractor and ECO
		 Access routes across the site are strictly demarcated and selected with a view to minimising impacts on drainage lines. 	Check compliance with specified conditions of the stormwater management plan.	Weekly or bi- weekly	Contractor and ECO
İ. Alaşında başında baş		C. OPERATIONAL PHASE			

Droject acrest	Mitigation	Management actions		Monitoring			
Project aspect	Mitigation Objectives	Management actions	Methodology	Frequency	Responsibility		
 Impact due to release of wash water in the environment after use. 	Prevent runoff into drainage lines onsite.	 An operational phase stormwater management plan should be designed and implemented, with a view to preventing the passage of concentrated flows off hardened surfaces and onto natural areas. 	ECO must monitor activities and record and report non- compliance.	Continuously during operational phase (i.e., regular interval to be determined by the ECO)	Operations and Maintenance Contractor		
		D. DECOMMISSIONING PHASE					
 The solar facility would be expected to run for a minimum period of 20 years, after which it would either be decommissioned, alternatively upgraded or an application submitted to obtain a new license. Should the plant be decommissioned, the solar field would be rehabilitated to its original (pre-development) state. In the (unlikely) event that none of the mitigation measures outlined for the Construction and Operational Phases of the project had been implemented, the period of time for recovery to take place would be extended. In the event that decommissioning occurred, and assuming implementation of mitigation measures, the hydrological regime should fully recover over time to present day conditions. 							

APPENDIX I: EROSION MANAGEMENT PLAN

		1.	The use of silt fences and sand bags must be implemented in areas that are susceptible to erosion. Other erosion control measures that can be implemented are as follows: 1) Brush packing with cleared vegetation, 2) Planting of vegetation, 3) Hydro seeding/hand sowing. All erosion control mechanisms need to be regularly maintained.	Monitor efficiency of erosion control measures.	Weekly or monthly	Operations and Maintenance Contractor
 Manage habitat fragmentati on (loss of landscape connectivity) and loss of Faunal Habitat. 	Minimise habitat fragmentation and loss of connectivity.	1.	Regular monitoring for erosion to ensure that no erosion problems are occurring at the site as a result of the roads and other infrastructure. All erosion problems observed should be rectified as soon as possible.	Regular monitoring for erosion to ensure that no erosion problems are occurring at the site. All erosion problems observed should be rectified.	Monthly	Operations and Maintenance Contractor

2.	Increased wind erosion and resultant deposition of dust.	To have no erosion on and downstream of the site as a result of run-off from the site, or of wind erosion.	1.	Implement an effective system of run-off control, where it is required, that collects and safely disseminates run-off water from all hardened surfaces and prevents potential down slope erosion.	Include periodical site inspection in environmental performance reporting that inspects the effectiveness and integrity of the run- off control system and specifically records occurrence or not of any erosion on site or downstream. Corrective action must be implemented to the run- off control system in the event of any erosion occurring.	Monthly during construction phase, quarterly thereafter.	Operations and Maintenance Contractor
				C. DECOMMISSIONING PHASE	I	l.	
1. 2.	due to on-goin Rehabilitation	g occupation of the ar must be executed in s	ea. uch a	the decommissioning phase other than those from the operational phas a manner that surface run-off will not cause erosion of disturbed areas. I be conducted byECO).			

APPENDIX J: HARZADOUS SUBSTANCES LEAKAGE OR SPILLAGE MONITORING SYSTEM

Project aspect	Mitigation	Management actions		Monitoring	
	Objectives		Methodology	Frequency	Responsibility
		A. CONSTRUCTION PHASE			

Pr	oject aspect	Mitigation	Management actions		Monitoring			
		Objectives		Methodology	Frequency	Responsibility		
1.	Contamination of soil and risk of damage to vegetation and/or fauna	Avoid soil contamination and risk of damage to vegetation and/or fauna through	 Concrete mixing area (if any) must be defined in the site map and restricted to this area. If any concrete mixing takes placed on site, this is being done on board or plastic sheeting, which is to be removed from the site once concreting is completed; or in areas to be covered by further construction. 	Check that sand, stone and cement are stored and handled as instructed	Daily	Contractor and ECO		
	through spillage of concrete	spillage of concrete	 Any excess sand, stone and cement must be removed from site at the completion of the construction period and disposed of at a proper landfill site 	Check that sand, stone and cement are stored and handled as instructed	Daily	Contractor and ECO		
2.	of soil and risk conta of damage to and ri vegetation to veg	l and risk contamination mage to and risk of damage ation to vegetation or fauna and/or fauna - gh spillage through spillage of	 Check construction equipment daily (by Contractor) to ensure that no fuel spillage takes place from construction vehicles or machinery, and monitored weekly by ECO and ensure drip trays are present. 	Check that no spills have taken place	Daily	Contractor and ECO		
	through spillage of fuels and oils		through spillage of	through spillage of	 Spilled fuel, oil or grease must be retrieved and contaminated soil removed, cleaned and replaced. 	Check that no spills have taken place	Daily	Contractor and ECO
			 Contaminated soil to be collected by the Contractor (under observation of ECO) and disposed of at a waste site designated for this purpose. 	Check that no spills have taken place	Daily	Contractor and ECO		
			4. Portable bioremediation kit (to remedy chemical spills) is to be held on site and used as required. In case of a spillage of hazardous chemicals where contamination of soil occurs, depending on the degree of contamination, excavation and removal to a hazardous waste disposal site might be necessary. If the spillage is widespread, a specialist will need to be immediately appointed to deal with the issue, the DEA notified and the notification process stipulated in the National Norms and Standards for the Remediation of Contaminated Land and Soil Quality (GN 331, 2 May 2014)	Ensure that a well maintained Portable bioremediation kit (to remedy chemical spills) is available on site and that site workers and contractors know its location and instructions	Daily	Contractor and ECO		

Project aspect	Mitigation	Management actions		Monitoring			
	Objectives		Methodology	Frequency	Responsibility		
		should be followed.					
		 Bunded containment to be provided below and around any fuel storage containers. 	Check that no spills have taken place	Daily	Contractor and ECO		
3. Soil contamination from leakage	Avoid soil contamination during transport	1. Batteries must be transported inside containers	Check that this is undertaken	During transport of batteries	Contractor and ECO		
from battery (during	battery and construction of g battery storage port and facility	and construction of battery storage	2. Containers must be well packed to the transport vehicle	Check that this is undertaken	During transport of batteries	Contractor and ECO	
transport and onsite construction)		 A minimum set of equipment necessary to combat any simple spillage or leakage problems should be provided and the transport team trained on how to use it 	Ensure that transport team know how to manage spills	During transport of batteries	Contractor and ECO		
		 The construction of the facility should adhere to the appropriate international standards and SANS requirements and should be located on an impermeable barrier/layer (e.g. concrete surface with acid lining) 	Ensure that the facility adheres to the relevant SANS and international requirements	On-going	Contractor and ECO		

roject aspect Mitigation	Management actions	Monitoring			
Objectives		Methodology	Frequency	Responsibility	
	 5. Secondary containment may need to be constructed and must have a capacity of at least 110% of the largest storage tank's capacity. The secondary containment should include the following: The off-loading point must be located in the bunded area to ensure that any potential spill during the offloading of the electrolyte solutions is contained; Divert rainwater away from the bunded area to avoid rainwater mixing with electrolyte spillage potentially present within the secondary containment; Ensure that the containment area is sloped to a sump; and All drains should be covered. Although highly unlikely, any spill/leakage from the battery storage facility must be attended to immediately and be handled in an environmental friendly manner (i.e., no discharge into the ground or any surface water body) and must be disposed of at an appropriate licenced hazardous waste disposal facility. According to the MSDSs: Small Spills: Absorb spill with absorbent, inert material, place in a labelled container for disposal by licensed Hazardous Waste Contractor. Clean area with water and detergent. Dispose of cleanup materials in appropriate containers. Wear safety glasses with splash shields. Wear appropriate gloves to prevent skin exposure. Large Spills: Isolate and contain spill using absorbent pillows, mats or rolls. Keep unauthorized persons away from spill area. Contact Hazardous Materials Clean-up Contractor immediately for onsite response. Empty containers may still contain trace amounts of this material and are still hazardous. This substance is hazardous to the environment. Do not dump into drains. Dispose of only through proper hazardous waste methods. 	Provide secondary containment according to the specifications Immediately attend to any spillage	On-going	Contractor and ECO	

Project aspect	Mitigation Objectives	Management actions	Monitoring		
			Methodology	Frequency	Responsibility
B. OPERATIONAL P	HASE				
 Contamination of soil and risk of damage to vegetation and/or fauna through spillage of fuels and oils 	Avoid soil contamination and risk of damage to vegetation and/or fauna through spillage of fuels and oils	 Maintenance equipment must be checked to ensure that no fuel spillage takes place from vehicles or machinery. 	Implement specifications for maintenance equipment use as specified by Contractor	Monthly	Operations and Maintenance Contractor
		2. Spilled fuel, oil or grease is retrieved during operations where possible and contaminated soil removed, cleaned and replaced.	Implement specifications for removal and disposal of contaminated soil equipment use as specified by Contractor	Monthly	Operations and Maintenance Contractor
		3. Contaminated soil to be collected and disposed of at a waste site designated for this purpose.	Implement specifications for removal and disposal of contaminated soil equipment use as specified by Contractor	Monthly	Operations and Maintenance Contractor
		4. Portable bioremediation kit (to remedy chemical spills) is to be held on site and used as required. In case of a spillage of hazardous chemicals where contamination of soil occurs, depending on the degree of contamination, excavation and removal to a hazardous waste disposal site might be necessary. If the spillage is widespread, a specialist will need to be immediately appointed to deal with the issue, the DFFE notified and the notification process stipulated in the National Norms and Standards for the Remediation of Contaminated Land and Soil Quality (GN 331, 2 May 2014) should be followed.	Ensure that a well- maintained Portable bioremediation kit (to remedy chemical spills) is available on site and that site workers and contractors know its location and instructions	Monthly	Operations and Maintenance Contractor

Project aspect	Mitigation Objectives	Management actions	Monitoring					
			Methodology	Frequency	Responsibility			
		 Bunded containment to be provided below and around any fuel storage containers. 	Implement specifications for maintenance equipment use as specified by Contractor	Monthly	Operations and Maintenance Contractor			
C. DECOMMISSIONING PHASE								
1. No specific impacts are associated with the decommissioning phase other than those from the operational phase that will still be relevant for the duration of the decommissioning phase due to on-going occupation of the area.								