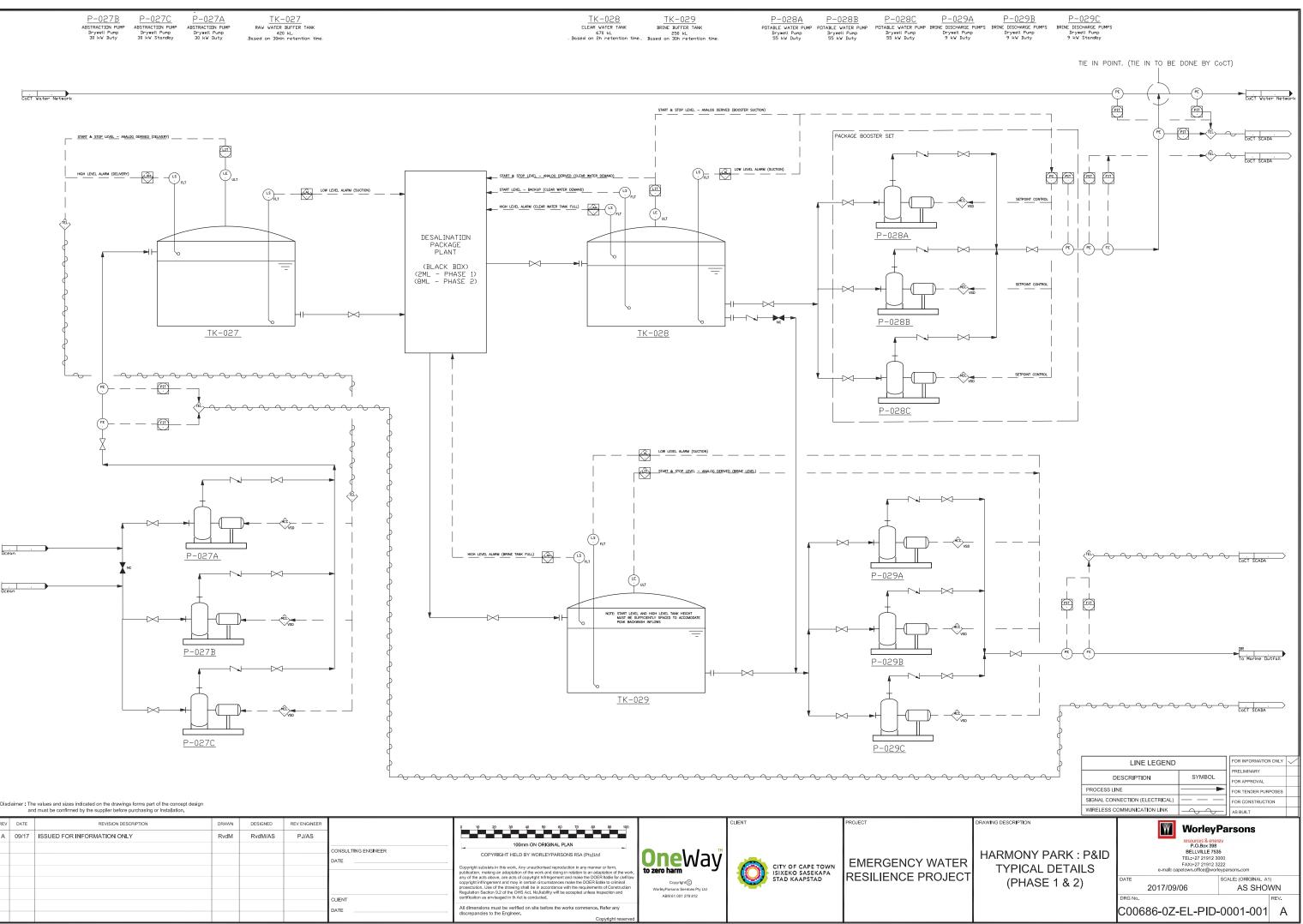
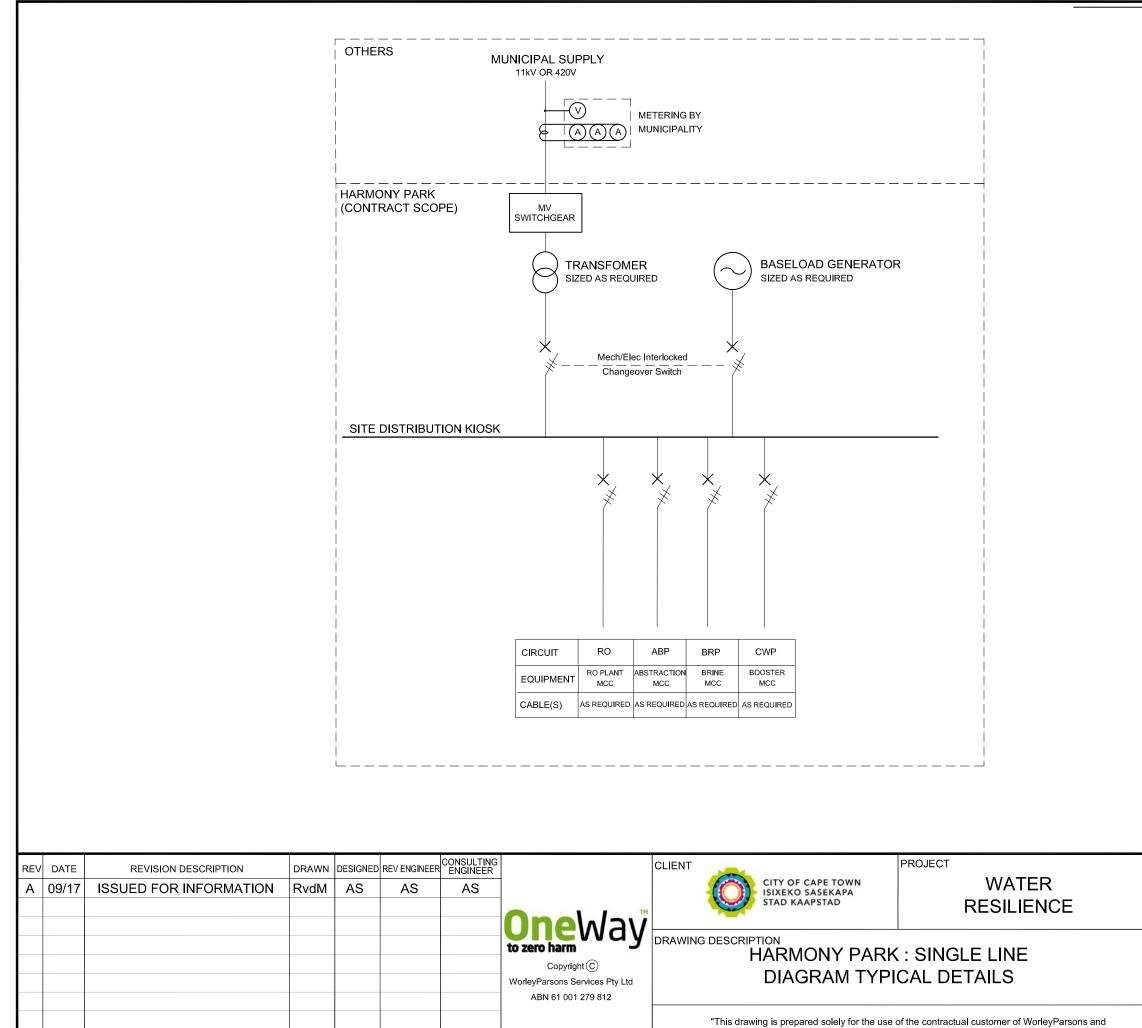
ANNEXURE 7B: Drawings – Harmony Park (Strand)






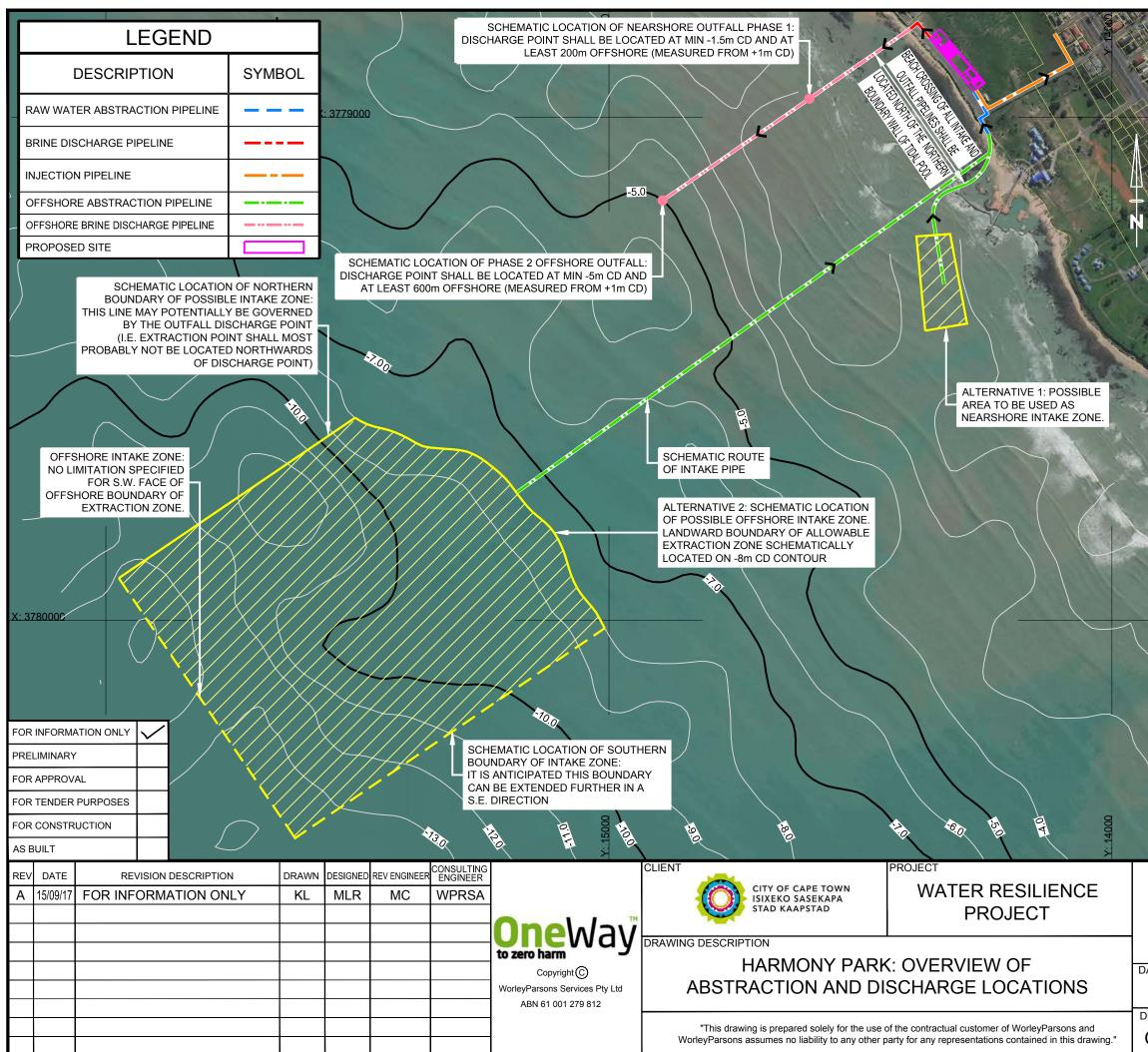
REV	DATE	REVISION DESCRIPTION	DRAWN	DESIGNED	REV ENGINEER	-	0 10 20 30 40 50 60 70 80 90 100		CLIENT	PROJECT	DRAWING DESCI
A	09/17	ISSUED FOR INFORMATION ONLY	RvdM	RvdM/AS		CONSULTING ENGINEER DATE CLIENT	10 20 30 40 50 50 70 80 90 10 100mm ON ORIGINAL PLAN COPYRIGHT HELD BY WORLEYPARSONS RSA (Pty)Ltd COPYRIGHT HELD BY WORLEYPARSONS RSA (Pty)Ltd Copyright subsists in this work. Any unauthorised reproduction in any mamer or form, publication, making an adaptation of the work, and doing in relation to an adaptation of the work, any of the acts above, are acts of copyright infringement and make the DCER liable to criminal prosecution. Use of the OHS Act: No.Lability will be accepted unless inspection and certification are wriseged in that is conducted.	Cogreto harm Cogreto harm Cogreto PV Ltd ABN et 1001 279 et2	CITY OF CAPE TOWN ISIXEKO SASEKAPA STAD KAAPSTAD	EMERGENCY WATER RESILIENCE PROJECT	
						DATE	All dimensions must be verified on site before the works commence. Refer any discrepancies to the Engineer. Copyright reserved				



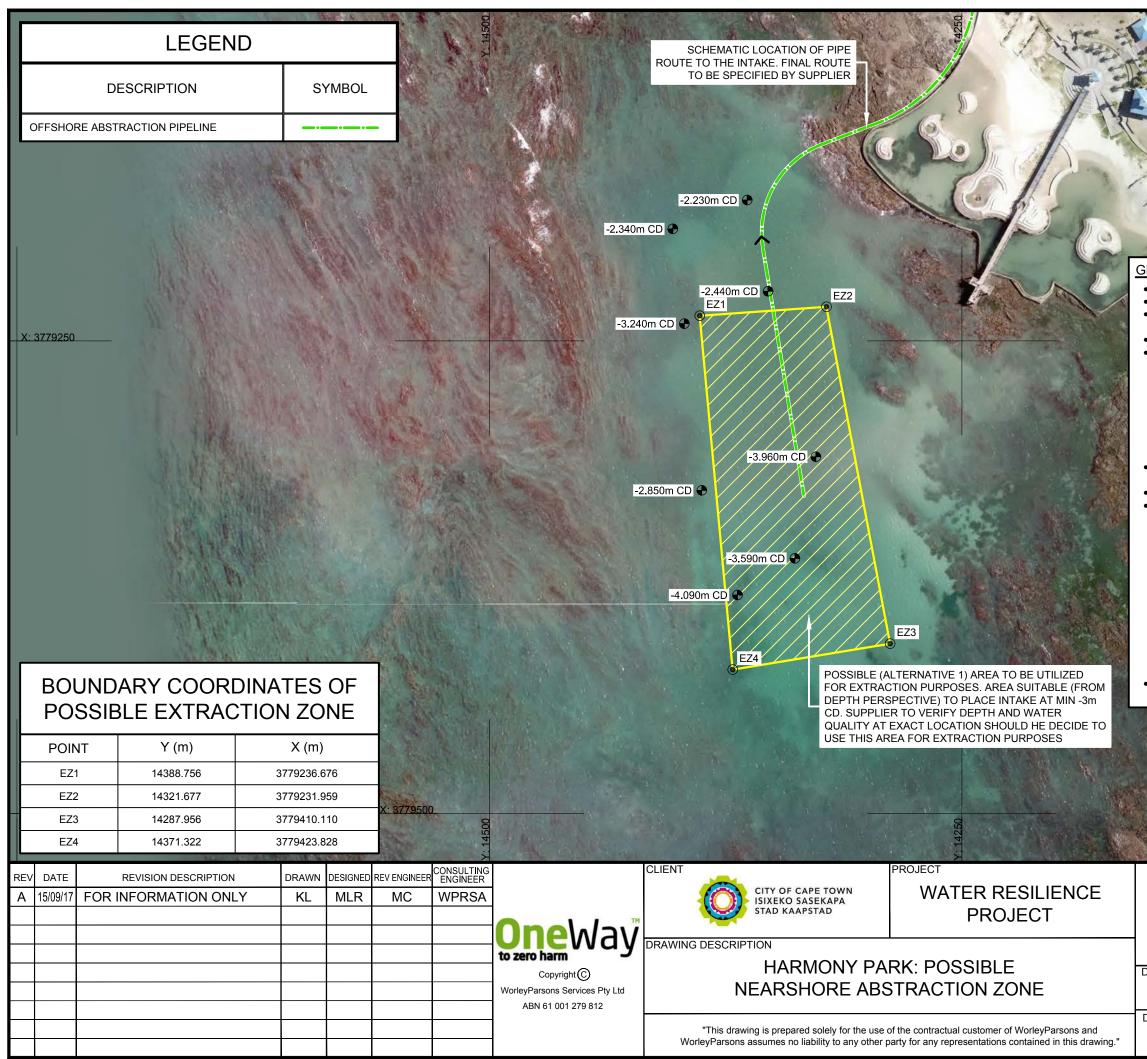
LEGEND			
DESCRIPTION	SYMBOL		
TRANSFORMER	8		
CIRCUIT BREAKER	*		
ISOLATOR	¢,		
GENERATOR	\odot		
VOLTMETER	\odot		
AMPERE METER	A		



WorleyParsons assumes no liability to any other party for any representations contained in this drawing."



					<i>51</i>		
			N'S TC				
		(SAN	HO, 20	17)			
	TIDAL		IART		EVELING		
	LEVELS		/I (m CD)		(m LLD)		
\Box	HAT MHWS		.09 .79		247 947		
$\overline{\langle}$	MHWN		.29		447		
(ML MLWN		.00 0.73	-	157 113		
	MLWS LAT	-	.24	-	603		
	LAI		0.00	-0.	843		
	GENERAL NOTES: • COORDINATE SYSTEM WGS 84 Lo.19 • ALL DEPTHS RELATIVE TO CHART DATUM (CD)						
-	GEOSCIEN	ICE, DATE	/EY: SURVE 31-08-2017		OUNCIL OF		
	ABSTRAC ⁻	TION LOC	L SPECIFY E TIONS FOR	PHASES 1			
	CONTRACTOR SHALL ENSURE ABSTRACTION LOCATIONS FOR BOTH PHASES 1 AND 2 SHALL						
No. of Concerns			FED WITHIN VE 2 INTAKE		IVE 1		
10			S ARE SCHE				
Pap			JIDE ONLY A				
10	OUTLET D	ISCHARGE	E POINTS BA	SED ON H	IS OWN		
2	OTHERS M	IN. OUTF	ALL REQUIR	EMENTS A	s 🕴		
-78	QUALITY F	REQUIRED		NT AS WE	LL AS		
	SUCH AS \	NAVE AND	SHORELIN	E VARIATIC	DN.		
	BE DECON		NOT UTILIZI				
			POSITIONS				
	THE CONT	RACTOR	AWING ARE SHALL COMI				
		1: THE SU	PPLIER SHA				
	MINIMU	M DISTAN	IUM DEPTH CE OF 200m	FROM THE	-		
4		•	SURED FRC				
	DRAWII 0 PHASE	,	SCHARGE LO	OCATION O	FTHE		
			FOR PHASE CONTOUR C				
\backslash			0m FROM TH M +1m CD).	HE COASTL	.INE		
			SSING OF AI		20 C		
			0686-0Z-MA- TES TO BE P				
	CONTRAC						
		1 10/-	wlay-D-				
	Y		rleyPars	sons			
		P.O.I BELLV	Box 398 ILLE 7535				
	0	FAX:+27	21912 3000 21912 3222				
DATE		petown.offi	ce@worleypa SCALE: (OF		3)		
	AUGUST 20	17		1:7500			
DRG	No.				REV.		
C)0686-0Z-	MA-D	AL-000'	1-001	А		

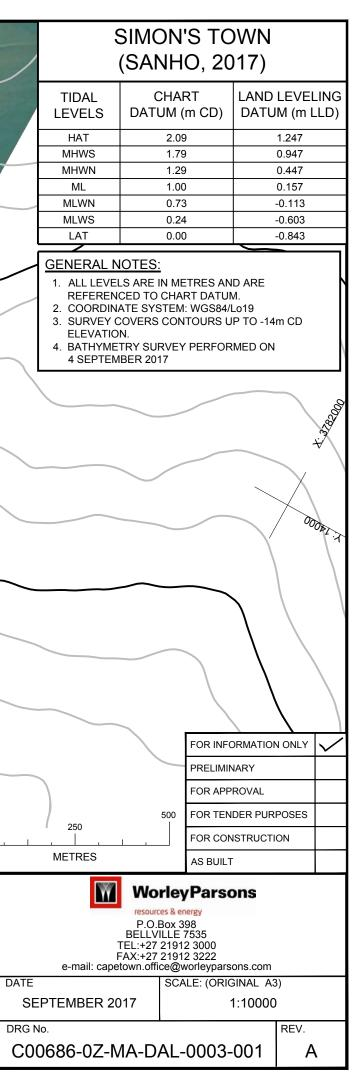


-										
N.					a	1				
S	SIMON'S TOWN									
-		(SAN	HO, 20	17)						
		•	,	,		1				
R.	TIDAL		IART	LAND LI		Contract of Contra				
-	LEVELS	DATUN	/I (m CD)	DATUM	(m LL	D)				
191	НАТ	2	2.09	1.1	247					
1	MHWS	1	.79	0.9	947					
1	MHWN	1	.29	0.4	447					
	ML	1	.00	0.1	157					
4	MLWN	0	.73	-0.	113	-				
-	MLWS	-	.24	603						
-	LAT	0	.00	-0.	843	0				
			-	1						
	ERAL NOTES	-				8				
	COORDINATE SY ALL DEPTHS REL					2				
	SOUNDINGS: WA				08-2017					
```	ASSUMED +-300		,							
	ALL MARINE WO					N.				
5	SCHEMATIC AS A	GUIDE O	NLY AND HE	SHOULD		2				
	POSITIONS OF IN					-				
C	COGNISANCE OF	AMONGS	T OTHERS N	/IN. OUTFA	ALL .	1				
	REQUIREMENTS				,					
	THE WATER QUA					1000				
A	AS WAVE AND SI	HORELINE	VARIATION							
	ALL PHASE 1 WC					-				
			DECOMMISSIONED AFTER COMPLETION OF PHASE 2.							
	ALL PUMP STATION POSITIONS TO BE VERIFIED. ALTHOUGH THE DRAWING ARE INDICATIVE ONLY THE									
		DRAWING	ARE INDICA	TIVE ONLY	THE	4				
C	CONTRACTOR S	DRAWING HALL COM	ARE INDICA	TIVE ONLY	( THE WING:	JE				
C		DRAWING HALL COM SUPPLIEF	ARE INDICA IPLY WITH T R SHALL DIS	TIVE ONLY HE FOLLOV CHARGE T	( THE WING: HE BRIN	٩E				
C	ONTRACTOR S PHASE 1: THE AT A MINIMUN DISTANCE OF	DRAWING HALL COM SUPPLIEF 1 DEPTH C 200m FRC	ARE INDICA IPLY WITH T R SHALL DIS DF -1.5m CD A DM THE COA	TIVE ONLY HE FOLLOV CHARGE T AND A MINI STLINE (MI	( THE WING: HE BRIN IMUM EASURE	D				
C	ONTRACTOR S PHASE 1: THE AT A MINIMUM DISTANCE OF FROM THE +1	DRAWING HALL COM SUPPLIEF 1 DEPTH C 200m FRC m CD DEP	ARE INDICA IPLY WITH T R SHALL DIS DF -1.5m CD A DM THE COA	TIVE ONLY HE FOLLOV CHARGE T AND A MINI STLINE (MI	( THE WING: HE BRIN IMUM EASURE	D				
	ONTRACTOR S PHASE 1: THE AT A MINIMUN DISTANCE OF FROM THE +1 ON THE DRAV PHASE 2: THE	DRAWING HALL COM SUPPLIEF 1 DEPTH C 200m FRC m CD DEP VINGS). DISCHAR	ARE INDICA IPLY WITH T R SHALL DIS OF -1.5m CD / OM THE COA TH CONTOU GE LOCATIO	TIVE ONLY HE FOLLOV CHARGE T AND A MINI STLINE (MI R AND IND NN OF THE	( THE WING: HE BRIN IMUM EASURE ICATED BRINE	Đ				
	ONTRACTOR S PHASE 1: THE AT A MINIMUN DISTANCE OF FROM THE +1 ON THE DRAV PHASE 2: THE OUTFALL FOR	DRAWING SUPPLIEF 1 DEPTH C 200m FRC m CD DEP VINGS). DISCHAR PHASE 2	ARE INDICA IPLY WITH T R SHALL DIS OF -1.5m CD / OM THE COA TH CONTOU GE LOCATIC SHALL BE A	TIVE ONLY HE FOLLOV CHARGE T AND A MINI STLINE (MI R AND IND N OF THE T A MINIMU	THE WING: HE BRIN IMUM EASURE ICATED BRINE JM DEP	Đ				
	CONTRACTOR S PHASE 1: THE AT A MINIMUN DISTANCE OF FROM THE +1 ON THE DRAV PHASE 2: THE OUTFALL FOR CONTOUR OF	DRAWING HALL COM SUPPLIEF 1 DEPTH C 200m FRC m CD DEP VINGS). DISCHAR 2 PHASE 2 -5.0 mCD	ARE INDICA IPLY WITH T R SHALL DIS OF -1.5m CD / OM THE COA TH CONTOU GE LOCATIC SHALL BE A AND A DIST/	TIVE ONLY HE FOLLOV CHARGE T AND A MINI STLINE (MI R AND IND R AND IND ON OF THE T A MINIMU ANCE OF 6	THE WING: HE BRIN IMUM EASURE ICATED BRINE JM DEP 00m	Đ				
( 	CONTRACTOR S PHASE 1: THE AT A MINIMUM DISTANCE OF FROM THE +1 ON THE DRAV PHASE 2: THE OUTFALL FOR CONTOUR OF FROM THE CC THE BEACH C	DRAWING HALL COM SUPPLIEF 1 DEPTH C 200m FRC m CD DEP VINGS). DISCHAR 2 PHASE 2 -5.0 mCD DASTLINE ( ROSSING	ARE INDICA IPLY WITH T R SHALL DIS OF -1.5m CD / OM THE COA TH CONTOU GE LOCATIC SHALL BE A AND A DIST/ (MEASURED OF ALL INT/	TIVE ONLY HE FOLLOV CHARGE T AND A MINI STLINE (MI R AND IND IN OF THE T A MINIMU ANCE OF 6 FROM +1n AKE AND O	7 THE WING: HE BRIN IMUM EASURE ICATED BRINE JM DEP 00m n CD). UTFALL	ED TH				
( 	CONTRACTOR S PHASE 1: THE AT A MINIMUM DISTANCE OF FROM THE +1 ON THE DRAV PHASE 2: THE OUTFALL FOR CONTOUR OF FROM THE CC THE BEACH C PIPES SHALL	DRAWING HALL COM SUPPLIEF 1 DEPTH C 200m FRC m CD DEP VINGS). DISCHAR 2 PHASE 2 -5.0 mCD 0ASTLINE ( ROSSING BE AS IND	ARE INDICA IPLY WITH T R SHALL DIS OF -1.5m CD / OM THE COA TH CONTOU GE LOCATIC SHALL BE A AND A DIST/ (MEASURED OF ALL INTA ICATED ON	TIVE ONLY HE FOLLOV CHARGE T AND A MINI STLINE (MI R AND IND IN OF THE T A MINIMU ANCE OF 6 FROM +1n AKE AND O	7 THE WING: HE BRIN IMUM EASURE ICATED BRINE JM DEP 00m n CD). UTFALL	ED TH				
	CONTRACTOR S PHASE 1: THE AT A MINIMUM DISTANCE OF FROM THE +1 ON THE DRAV PHASE 2: THE OUTFALL FOR CONTOUR OF FROM THE CC THE BEACH C	DRAWING HALL COM SUPPLIEF 1 DEPTH C 200m FRC m CD DEP VINGS). DISCHAR PHASE 2 -5.0 mCD -5.0 mCD OASTLINE ( ROSSING BE AS IND -DAL-0001	ARE INDICA IPLY WITH T R SHALL DIS F -1.5m CD , M THE COA TH CONTOU GE LOCATIC SHALL BE A AND A DIST, (MEASURED OF ALL INTA ICATED ON -001.	TIVE ONLY HE FOLLOV CHARGE T AND A MINI STLINE (MI STLINE (MI R AND IND ON OF THE T A MINIMU ANCE OF 6 FROM +1n AKE AND O DRAWING	7 THE WING: HE BRIN IMUM EASURE ICATED BRINE JM DEP 00m n CD). UTFALL	ED TH				
• E	CONTRACTOR S PHASE 1: THE AT A MINIMUM DISTANCE OF FROM THE +1 ON THE DRAV PHASE 2: THE OUTFALL FOR CONTOUR OF FROM THE CC THE BEACH C PIPES SHALL C00686-0Z-MA	DRAWING HALL COM SUPPLIEF 1 DEPTH C 200m FRC m CD DEP VINGS). DISCHAR PHASE 2 -5.0 mCD -5.0 mCD OASTLINE ( ROSSING BE AS IND -DAL-0001	ARE INDICA IPLY WITH T R SHALL DIS F -1.5m CD , M THE COA TH CONTOU GE LOCATIC SHALL BE A AND A DIST, (MEASURED OF ALL INTA ICATED ON -001.	TIVE ONLY HE FOLLOV CHARGE T AND A MINI STLINE (MI STLINE (MI R AND IND ON OF THE T A MINIMU ANCE OF 6 FROM +1n AKE AND O DRAWING	7 THE WING: HE BRIN IMUM EASURE ICATED BRINE JM DEP 00m n CD). UTFALL	ED TH				
• E	CONTRACTOR S PHASE 1: THE AT A MINIMUN DISTANCE OF FROM THE +1 ON THE DRAV PHASE 2: THE OUTFALL FOR CONTOUR OF FROM THE CC THE BEACH C PIPES SHALL C00686-0Z-MA EXACT PIPING R	DRAWING HALL COM SUPPLIEF 1 DEPTH C 200m FRC m CD DEP VINGS). DISCHAR PHASE 2 -5.0 mCD -5.0 mCD OASTLINE ( ROSSING BE AS IND -DAL-0001	ARE INDICA IPLY WITH T R SHALL DIS F -1.5m CD , M THE COA TH CONTOU GE LOCATIC SHALL BE A AND A DIST, (MEASURED OF ALL INTA ICATED ON -001.	TIVE ONLY HE FOLLOV CHARGE T AND A MINI STLINE (MI STLINE (MI R AND IND ON OF THE T A MINIMU ANCE OF 6 FROM +1n AKE AND O DRAWING	7 THE WING: HE BRIN IMUM EASURE ICATED BRINE JM DEP 00m n CD). UTFALL	ED TH				
• E	CONTRACTOR S PHASE 1: THE AT A MINIMUN DISTANCE OF FROM THE +1 ON THE DRAV PHASE 2: THE OUTFALL FOR CONTOUR OF FROM THE CC THE BEACH C PIPES SHALL C00686-0Z-MA EXACT PIPING R	DRAWING HALL COM SUPPLIEF 1 DEPTH C 200m FRC m CD DEP VINGS). DISCHAR PHASE 2 -5.0 mCD -5.0 mCD OASTLINE ( ROSSING BE AS IND -DAL-0001	ARE INDICA IPLY WITH T R SHALL DIS OF -1.5m CD / OM THE COA TH CONTOU GE LOCATIC SHALL BE A AND A DIST/ (MEASURED OF ALL INT/ ICATED ON -001. • BE PROVID	TIVE ONLY HE FOLLOV CHARGE T AND A MINI STLINE (MI STLINE (MI R AND IND ON OF THE T A MINIMU ANCE OF 6 FROM +1n AKE AND O DRAWING	( THE WING: HE BRIN MUM EASURE ICATED BRINE JM DEP 00m n CD). UTFALL NO.	ED TH				
• E	CONTRACTOR S PHASE 1: THE AT A MINIMUN DISTANCE OF FROM THE +1 ON THE DRAV PHASE 2: THE OUTFALL FOR CONTOUR OF FROM THE CC THE BEACH C PIPES SHALL C00686-0Z-MA EXACT PIPING R	DRAWING HALL COM SUPPLIEF 1 DEPTH C 200m FRC m CD DEP VINGS). DISCHAR PHASE 2 -5.0 mCD -5.0 mCD OASTLINE ( ROSSING BE AS IND -DAL-0001	ARE INDICA IPLY WITH T R SHALL DIS OF -1.5m CD / OM THE COA TH CONTOU GE LOCATIC SHALL BE A AND A DIST/ (MEASURED OF ALL INT/ ICATED ON -001. BE PROVID	TIVE ONLY HE FOLLOV CHARGE T AND A MINI STLINE (MI R AND IND DN OF THE T A MINIMU ANCE OF 61 FROM +1n AKE AND O DRAWING I ED BY	( THE WING: HE BRIN MUM EASURE ICATED BRINE JM DEP 00m n CD). UTFALL NO.	ED TH				
• E	CONTRACTOR S PHASE 1: THE AT A MINIMUN DISTANCE OF FROM THE +1 ON THE DRAV PHASE 2: THE OUTFALL FOR CONTOUR OF FROM THE CC THE BEACH C PIPES SHALL C00686-0Z-MA EXACT PIPING R	DRAWING HALL COM SUPPLIEF 1 DEPTH C 200m FRC m CD DEP VINGS). DISCHAR PHASE 2 -5.0 mCD -5.0 mCD OASTLINE ( ROSSING BE AS IND -DAL-0001	ARE INDICA IPLY WITH T R SHALL DIS OF -1.5m CD , OM THE COA TH CONTOU GE LOCATIC SHALL BE A AND A DIST, (MEASURED OF ALL INTA ICATED ON -001. BE PROVID	TIVE ONLY HE FOLLOV CHARGE T AND A MINI STLINE (MI R AND IND ON OF THE T A MINIMU ANCE OF 61 FROM +1n AKE AND OI DRAWING I ED BY	( THE WING: HE BRIN MUM EASURE ICATED BRINE JM DEP 00m n CD). UTFALL NO.	ED TH				
• E	CONTRACTOR S PHASE 1: THE AT A MINIMUN DISTANCE OF FROM THE +1 ON THE DRAV PHASE 2: THE OUTFALL FOR CONTOUR OF FROM THE CC THE BEACH C PIPES SHALL C00686-0Z-MA EXACT PIPING R	DRAWING HALL COM SUPPLIEF 1 DEPTH C 200m FRC m CD DEP VINGS). DISCHAR PHASE 2 -5.0 mCD -5.0 mCD OASTLINE ( ROSSING BE AS IND -DAL-0001	ARE INDICA IPLY WITH T R SHALL DIS OF -1.5m CD , OM THE COA TH CONTOU GE LOCATIC SHALL BE A AND A DIST, (MEASURED OF ALL INTA ICATED ON -001. BE PROVID	TIVE ONLY HE FOLLOV CHARGE T AND A MINI STLINE (MI R AND IND ON OF THE T A MINIMU ANCE OF 6 FROM +1n KE AND O DRAWING I ED BY	( THE WING: HE BRIN MUM EASURE ICATED BRINE JM DEP 00m n CD). UTFALL NO.	ED TH				
• E	CONTRACTOR S PHASE 1: THE AT A MINIMUN DISTANCE OF FROM THE +1 ON THE DRAV PHASE 2: THE OUTFALL FOR CONTOUR OF FROM THE CC THE BEACH C PIPES SHALL C00686-0Z-MA EXACT PIPING R	DRAWING HALL COM SUPPLIEF 1 DEPTH C 200m FRC m CD DEP VINGS). DISCHAR PHASE 2 -5.0 mCD -5.0 mCD OASTLINE ( ROSSING BE AS IND -DAL-0001	ARE INDICA IPLY WITH T R SHALL DIS OF -1.5m CD / OM THE COA TH CONTOU GE LOCATIC SHALL BE A AND A DIST/ (MEASURED OF ALL INT/A ICATED ON -001. BE PROVID	TIVE ONLY HE FOLLOV CHARGE T AND A MINI STLINE (MI R AND IND ON OF THE T A MINIMU ANCE OF 61 FROM +1n AKE AND OI DRAWING I ED BY	<pre>/ THE WING: HE BRIN EASURE ICATED BRINE JM DEP 00m ∩ CD). UTFALL NO.</pre>	ED TH				
• E	CONTRACTOR S PHASE 1: THE AT A MINIMUN DISTANCE OF FROM THE +1 ON THE DRAV PHASE 2: THE OUTFALL FOR CONTOUR OF FROM THE CC THE BEACH C PIPES SHALL C00686-0Z-MA EXACT PIPING R	DRAWING HALL COM SUPPLIEF 1 DEPTH C 200m FRC m CD DEP VINGS). DISCHAR PHASE 2 -5.0 mCD -5.0 mCD OASTLINE ( ROSSING BE AS IND -DAL-0001	ARE INDICA IPLY WITH T R SHALL DIS OF -1.5m CD / OM THE COA TH CONTOU GE LOCATIC SHALL BE A AND A DIST/ (MEASURED OF ALL INTA ICATED ON -001. BE PROVID	ATIVE ONLY HE FOLLOV CHARGE T AND A MINI STLINE (MI R AND IND DN OF THE T A MINIMU ANCE OF 61 FROM +1nn AKE AND O DRAWING I ED BY	/ THE WING: HE BRINE ICATED BRINE JM DEP 00m n CD). UTFALL NO.	ED TH				
• E	CONTRACTOR S PHASE 1: THE AT A MINIMUN DISTANCE OF FROM THE +1 ON THE DRAV PHASE 2: THE OUTFALL FOR CONTOUR OF FROM THE CC THE BEACH C PIPES SHALL C00686-0Z-MA EXACT PIPING R	DRAWING HALL COM SUPPLIEF 1 DEPTH C 200m FRC m CD DEP VINGS). DISCHAR PHASE 2 -5.0 mCD -5.0 mCD OASTLINE ( ROSSING BE AS IND -DAL-0001	ARE INDICA IPLY WITH T R SHALL DIS OF -1.5m CD , OM THE COA TH CONTOU GE LOCATIC SHALL BE A AND A DIST, (MEASURED OF ALL INTA ICATED ON -001. BE PROVID FOR IN PRELIN FOR A FOR TH FOR TH	TIVE ONLY HE FOLLOV CHARGE T AND A MINI STLINE (MI R AND IND ON OF THE T A MINIMU ANCE OF 6 FROM +1n AKE AND O DRAWING I ED BY IFORMATION MINARY PPROVAL ENDER PUR ONSTRUCTI	/ THE WING: HE BRINE ICATED BRINE JM DEP 00m n CD). UTFALL NO.	ED TH				
• E	CONTRACTOR S PHASE 1: THE AT A MINIMUN DISTANCE OF FROM THE +1 ON THE DRAV PHASE 2: THE OUTFALL FOR CONTOUR OF FROM THE CC THE BEACH C PIPES SHALL C00686-0Z-MA EXACT PIPING R	DRAWING HALL COM SUPPLIEF 1 DEPTH C 200m FRC m CD DEP VINGS). DISCHAR PHASE 2 -5.0 mCD -5.0 mCD OASTLINE ( ROSSING BE AS IND -DAL-0001	ARE INDICA IPLY WITH T R SHALL DIS OF -1.5m CD / OM THE COA TH CONTOU GE LOCATIC SHALL BE A AND A DIST/ (MEASURED OF ALL INTA ICATED ON -001. BE PROVID	TIVE ONLY HE FOLLOV CHARGE T AND A MINI STLINE (MI R AND IND ON OF THE T A MINIMU ANCE OF 6 FROM +1n AKE AND O DRAWING I ED BY IFORMATION MINARY PPROVAL ENDER PUR ONSTRUCTI	/ THE WING: HE BRINE ICATED BRINE JM DEP 00m n CD). UTFALL NO.	ED TH				
• E	CONTRACTOR S PHASE 1: THE AT A MINIMUN DISTANCE OF FROM THE +1 ON THE DRAV PHASE 2: THE OUTFALL FOR CONTOUR OF FROM THE CC THE BEACH C PIPES SHALL C00686-0Z-MA EXACT PIPING R	DRAWING HALL COM SUPPLIEF 1 DEPTH C 200m FRC m CD DEP VINGS). DISCHAR 2 PHASE 2 -5.0 mCD ASTLINE ( ROSSING BE AS IND -DAL-0001 DUTES TO	ARE INDICA IPLY WITH T R SHALL DIS OF -1.5m CD , OM THE COA TH CONTOU GE LOCATIC SHALL BE A AND A DIST, (MEASURED OF ALL INTA ICATED ON -001. BE PROVID FOR IN PRELIN FOR A FOR TI FOR TI	TIVE ONLY HE FOLLOV CHARGE T AND A MINI STLINE (MI R AND IND ON OF THE T A MINIMU ANCE OF 6 FROM +1n AKE AND O DRAWING I ED BY IFORMATION MINARY PPROVAL ENDER PUR ONSTRUCTI	/ THE WING: HE BRINE ICATED BRINE JM DEP 00m n CD). UTFALL NO.	ED TH				
• E	CONTRACTOR S PHASE 1: THE AT A MINIMUN DISTANCE OF FROM THE +1 ON THE DRAV PHASE 2: THE OUTFALL FOR CONTOUR OF FROM THE CC THE BEACH C PIPES SHALL C00686-0Z-MA EXACT PIPING R	DRAWING HALL COM SUPPLIEF 1 DEPTH C 200m FRC m CD DEP VINGS). DISCHAR 2 PHASE 2 -5.0 mCD ASTLINE ( ROSSING BE AS IND -DAL-0001 DUTES TO	ARE INDICA IPLY WITH T R SHALL DIS OF -1.5m CD , OM THE COA TH CONTOU GE LOCATIC SHALL BE A AND A DIST, (MEASURED OF ALL INTA ICATED ON -001. BE PROVID FOR IN PRELIN FOR A FOR TH FOR TH	TIVE ONLY HE FOLLOV CHARGE T AND A MINI STLINE (MI R AND IND ON OF THE T A MINIMU ANCE OF 6 FROM +1n AKE AND O DRAWING I ED BY IFORMATION MINARY PPROVAL ENDER PUR ONSTRUCTI	/ THE WING: HE BRINE ICATED BRINE JM DEP 00m n CD). UTFALL NO.	ED TH				
• E	CONTRACTOR S PHASE 1: THE AT A MINIMUN DISTANCE OF FROM THE +1 ON THE DRAV PHASE 2: THE OUTFALL FOR CONTOUR OF FROM THE CC THE BEACH C PIPES SHALL C00686-0Z-MA EXACT PIPING R	DRAWING HALL COM SUPPLIEF 1 DEPTH C 200m FRC m CD DEP' VINGS). DISCHAR 2 PHASE 2 -5.0 mCD DASTLINE ( ROSSING BE AS IND -DAL-0001 DUTES TO	ARE INDICA IPLY WITH T R SHALL DIS OF -1.5m CD / OM THE COA TH CONTOU GE LOCATIC SHALL BE A AND A DIST/ (MEASURED OF ALL INTA ICATED ON -001. BE PROVID FOR IN PRELIN FOR AI FOR TI FOR TI FOR TI FOR TI FOR TI	TIVE ONLY HE FOLLOV CHARGE T AND A MINI STLINE (MI R AND IND ON OF THE T A MINIMU ANCE OF 6 FROM +1n AKE AND O DRAWING I ED BY IFORMATION MINARY PPROVAL ENDER PUR ONSTRUCTI	/ THE WING: HE BRINE ICATED BRINE JM DEP 00m n CD). UTFALL NO.	ED TH				
• E	CONTRACTOR S PHASE 1: THE AT A MINIMUN DISTANCE OF FROM THE +1 ON THE DRAV PHASE 2: THE OUTFALL FOR CONTOUR OF FROM THE CC THE BEACH C PIPES SHALL C00686-0Z-MA EXACT PIPING R	DRAWING HALL COM SUPPLIEF 1 DEPTH C 200m FRC m CD DEP VINGS). DISCHAR 2 PHASE 2 -5.0 mCD -5.0 mCD -0ASTLINE ( ROSSING BE AS IND -DAL-0001 DUTES TO	ARE INDICA IPLY WITH T R SHALL DIS OF -1.5m CD , OM THE COA TH CONTOU GE LOCATIC SHALL BE AND A DIST, (MEASURED OF ALL INTA ICATED ON -001. BE PROVID FOR IN PRELIN FOR A FOR TI FOR C AS BU <b>FOR TI</b> FOR C AS BU <b>FOR TI</b> FOR C	TIVE ONLY HE FOLLOV CHARGE T AND A MINI STLINE (MI R AND IND ON OF THE T A MINIMU ANCE OF 6 FROM +1n AKE AND O DRAWING I ED BY IFORMATION MINARY PPROVAL ENDER PUR ONSTRUCTI	/ THE WING: HE BRINE ICATED BRINE JM DEP 00m n CD). UTFALL NO.	ED TH				
• E	CONTRACTOR S PHASE 1: THE AT A MINIMUM DISTANCE OF FROM THE +1 ON THE DRAV PHASE 2: THE OUTFALL FOR CONTOUR OF FROM THE CC THE BEACH C PIPES SHALL C00686-02-MA EXACT PIPING R CONTRACTOR.	DRAWING HALL COM SUPPLIEF 1 DEPTH C 200m FRC m CD DEP' VINGS). DISCHAR 2 PHASE 2 -5.0 mCD ASTLINE ( ROSSING BE AS IND -DAL-0001 DUTES TO VIO EBELV FO.F BELLY TEL:+27 TAX:+27	ARE INDICA IPLY WITH T R SHALL DIS OF -1.5m CD / OM THE COA TH CONTOU GE LOCATIC SHALL BE A AND A DIST/ (MEASURED OF ALL INT/ ICATED ON -001. BE PROVID FOR IN PRELIM FOR A FOR TI FOR TI FOR C AS BU <b>rley Pars</b> es & energy Box 398 ILLE 7535 21912 3000 21912 3222	ATIVE ONLY HE FOLLOV CHARGE T AND A MINI STLINE (MI R AND IND DN OF THE T A MINIMU ANCE OF 60 FROM +1n ANCE OF 60 FROM +1 ANCE OF 60 F	/ THE WING: HE BRINE ICATED BRINE JM DEP 00m n CD). UTFALL NO.	ED TH				
( c c • E (	e-mail: ca	DRAWING HALL COM SUPPLIEF 1 DEPTH C 200m FRC m CD DEP' VINGS). DISCHAR 2 PHASE 2 -5.0 mCD ASTLINE ( ROSSING BE AS IND -DAL-0001 DUTES TO VIO EBELV FO.F BELLY TEL:+27 TAX:+27	ARE INDICA IPLY WITH T R SHALL DIS OF -1.5m CD / OM THE COA TH CONTOU GE LOCATIC SHALL BE A AND A DIST/ (MEASURED OF ALL INT/ ICATED ON -001. BE PROVID FOR IN PRELIN FOR A FOR TH FOR A FOR TH FOR C AS BU <b>TIEYPATS</b> 21912 3000 21912 3222 cc@worleypa	ATIVE ONLY HE FOLLOV CHARGE T AND A MINI STLINE (MI R AND IND DN OF THE T A MINIMU ANCE OF 61 FROM +1n ANCE OF 61 FROM +11 FROM +11 F	/ THE WING: HE BRIN EASURE ICATED BRINE JM DEP 00m n CD). UTFALL NO.	ED TH				
• E	e-mail: ca	DRAWING HALL COM SUPPLIEF 1 DEPTH C 200m FRC m CD DEP VINGS). DISCHAR 2 PHASE 2 -5.0 mCD ASTLINE ( ROSSING BE AS IND -DAL-0001 DUTES TO I CON BELLY TEL:+27 FAX:+27 petown.offic	ARE INDICA IPLY WITH T R SHALL DIS OF -1.5m CD / OM THE COA TH CONTOU GE LOCATIC SHALL BE A AND A DIST/ (MEASURED OF ALL INT/ ICATED ON -001. BE PROVID FOR IN PRELIM FOR A FOR TI FOR TI FOR C AS BU <b>rley Pars</b> es & energy Box 398 ILLE 7535 21912 3000 21912 3222	ATIVE ONLY HE FOLLOV CHARGE T AND A MINI STLINE (MI R AND IND ON OF THE T A MINIMU ANCE OF 6 FROM +1n AKE AND O DRAWING I ED BY IFORMATION MINARY PPROVAL ENDER PUR ONSTRUCTI LT SONS	/ THE WING: HE BRIN EASURE ICATED BRINE JM DEP 00m n CD). UTFALL NO.	ED TH				
( c c • E (	e-mail: ca	DRAWING HALL COM SUPPLIEF 1 DEPTH C 200m FRC m CD DEP VINGS). DISCHAR 2 PHASE 2 -5.0 mCD ASTLINE ( ROSSING BE AS IND -DAL-0001 DUTES TO I CON BELLY TEL:+27 FAX:+27 petown.offic	ARE INDICA IPLY WITH T R SHALL DIS OF -1.5m CD / OM THE COA TH CONTOU GE LOCATIC SHALL BE A AND A DIST/ (MEASURED OF ALL INT/ ICATED ON -001. BE PROVID FOR IN PRELIN FOR A FOR TH FOR A FOR TH FOR C AS BU <b>TIEYPATS</b> 21912 3000 21912 3222 cc@worleypa	ATIVE ONLY HE FOLLOV CHARGE T AND A MINI STLINE (MI R AND IND DN OF THE T A MINIMU ANCE OF 61 FROM +1nn AKE AND OU DRAWING I ED BY FORMATION MINARY PPROVAL ENDER PUR ONSTRUCTI LT	/ THE WING: HE BRIN EASURE ICATED BRINE JM DEP 00m n CD). UTFALL NO.	ED TH				

C00686-0Z-MA-DAL-0002-001


Α

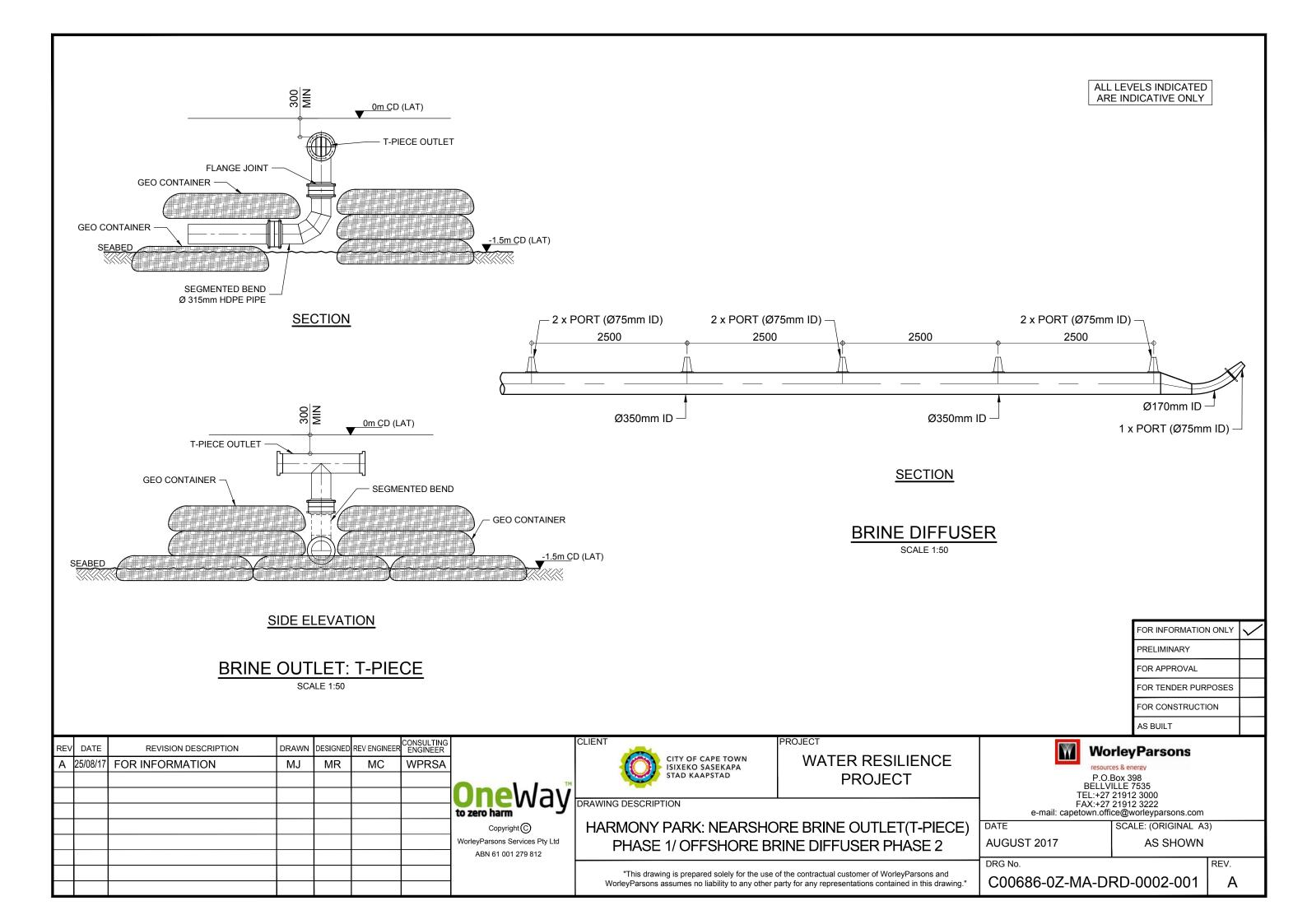
BET T					
REV         DATE           A         15/09/11	REVISION DESCRIPTION         FOR INFORMATION ONLY         Image: State of the	JRAWN     DESIGNED     REV ENGINE       KL     SR     MC       I     I     I       I     I     I       I     I     I       I     I     I       I     I     I       I     I     I       I     I     I	EER CONSULTING ENGINEER WPRSA OONE to zero harm Copyrigh WorleyParsons Sel ABN 61 001 2	CLIENT CITY OF CAPE TOW ISIXEKO SASEKAPA STAD KAAPSTAD DRAWING DESCRIPTION HARMONY PAR	K: BATHYMETRY LAYOUT
				"This drawing is prepared solely fo WorleyParsons assumes no liability to a	or the use of the contractual customer of WorleyParsons and any other party for any representations contained in this drawing."

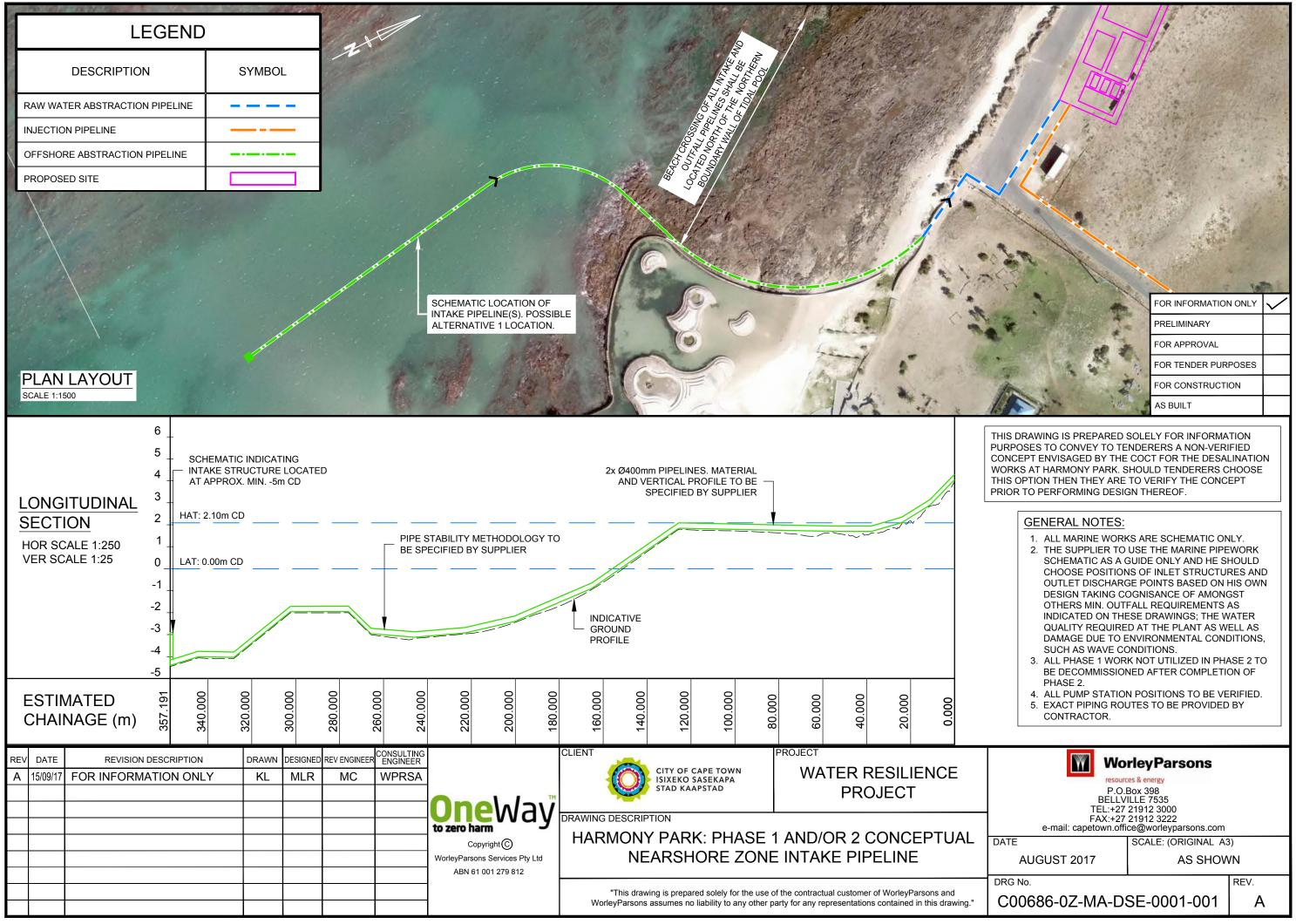


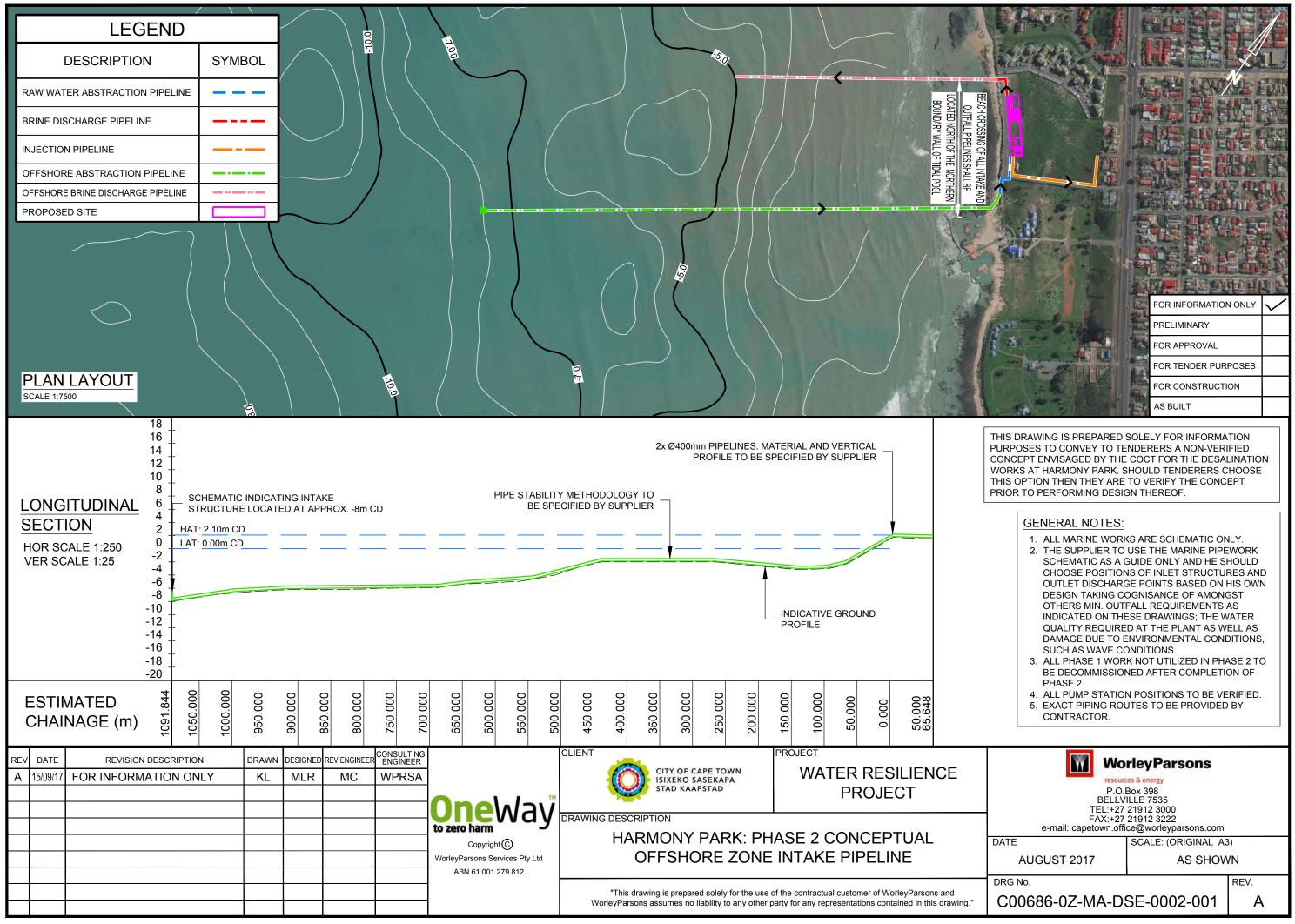
Om CD (LAT) VELOCITY HEAD/INTAKE SUBJECT TO DETAIL) INTAKE SCREENS THROUGH SCREEN VELOCITY: MIN 0.15m/s - CONCRETE BASE HOOKS FOR ANCHORAGE HOOKS FOR ANCHORAGE  $\bigcirc$ -7m CD (LAT) SEABED SEABED SIDE ELEVATION SCALE 1:50 HOOKS FOR - CONCRETE BASE ANCHORAGE VELOCITY HEAD/INTAKE SUBJECT TO DETAIL) Ń HOOKS FOR ╧ ┨╷ - INTAKE PIPES ANCHORAGE PLAN SCALE 1:50 ER CONSULTING CLIENT PROJECT REV DATE **REVISION DESCRIPTION** DRAWN DESIGNED REV ENGINEE CITY OF CAPE TOWN ISIXEKO SASEKAPA WATER RESILIENCE A 25/08/17 FOR INFORMATION MJ MR WPRSA MC PROJECT STAD KAAPSTAD to zero harm Copyright (C) HARMONY PARK: OFFSHORE IN TAKE STRUCTURE WorleyParsons Services Pty Ltd ABN 61 001 279 812 "This drawing is prepared solely for the use of the contractual customer of WorleyParsons and

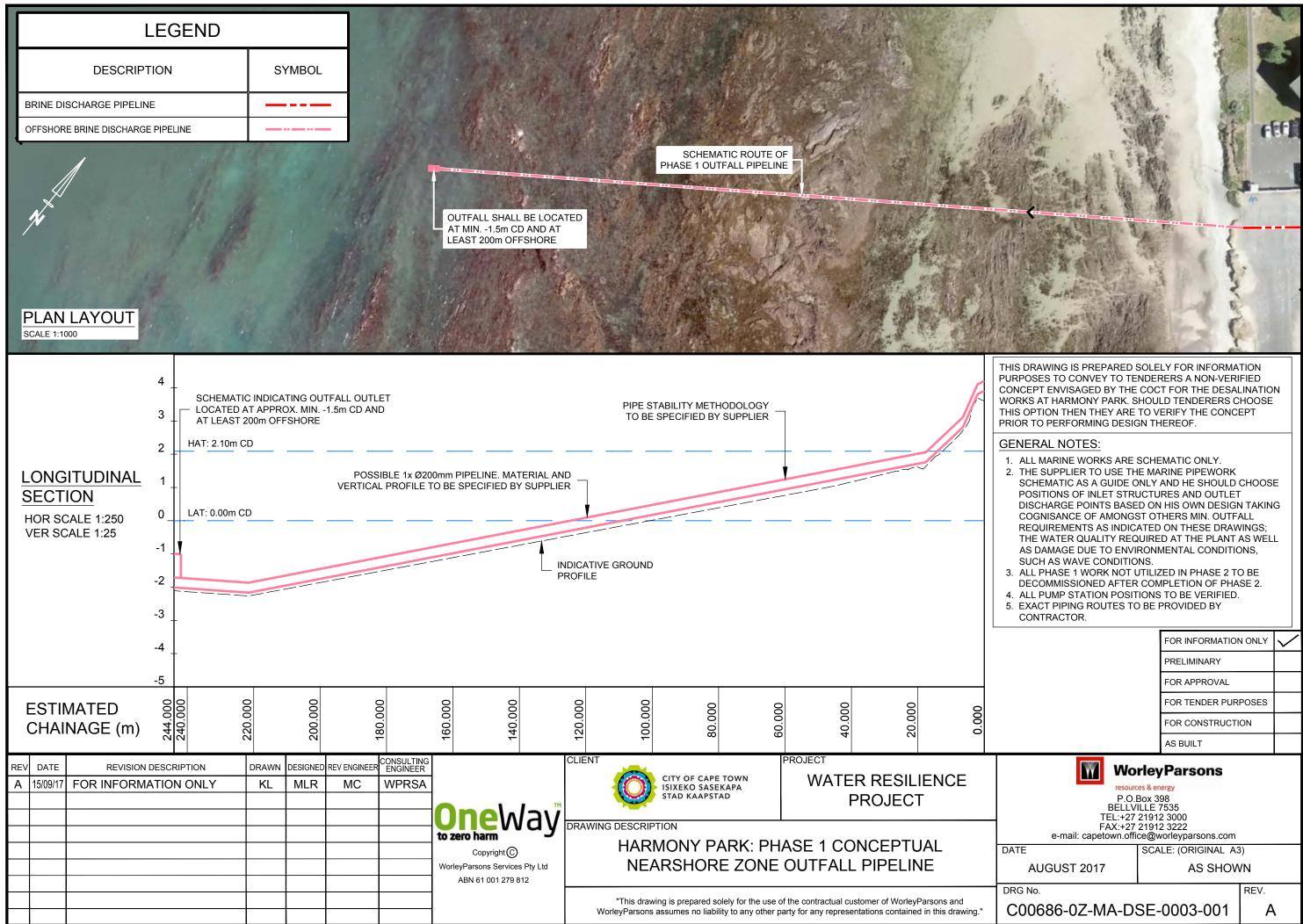
WorleyParsons assumes no liability to any other party for any representations contained in this drawing.














	FOR INFORMATION	ONLY
	PRELIMINARY	
	FOR APPROVAL	
	FOR TENDER PURP	POSES
	FOR CONSTRUCTION	ON
	AS BUILT	
resourc P.O.E BELLVI TEL:+27 FAX:+27 e-mail: capetown.offic	rley Parsons es & energy Box 398 ILLE 7535 21912 3000 21912 3222 ce@worleyparsons.com	
DATE	SCALE: (ORIGINAL A3)	)
AUGUST 2017	AS SHOW	N
DRG No.		REV.
C00686-0Z-MA-D	SE-0003-001	А





	SIMON	J'S TC		
	(SANF			6
TIDAL LEVELS				EVELING M (LLD)
НАТ	2.	09	1.2	247
MHWS		79	0.947	
MHWN		29 00		147 157
MLWN		73		113
MLWS	MLWS 0.		-0.	603
LAT	dit.	00	-0.	843
1.997m ×	21m 3.4 1.736m ×	12m 3.4	38m × 2.6	64m ×
0.857m			1.62 ×	5m
× Annual Com	1.035m ×	Billion .	tale	
24	ALL AL	40.00	0.707 ×	m
144	and the second			CAL THE
026m	0.528m	52 1	0.551m ×	Contraction of
	).199m ×	and the	-0.067m	a start
0	.385m		×	
	×		19.3	
n -	).568m	0.870m	-0.294m	
4m	1 5	0.2	69m	- None
A DESCRIPTION OF THE OWNER OWNER OF THE OWNER OWNER OF THE OWNER	.689m		A AG AT	Const.
And	î	-0.53 ×	32m	
-0	.721m	-0.58	6m	1 Aline
	×	×		11000
			Serie de	
_0_	.939m ×	0.016m	- TEALE	Late -
and the second second		-0.916m ×		
and the second	No. Inc.			
a state		FOR IN	FORMATION	
		PRELI	MINARY	
		2.5	PPROVAL	
		- 10		
		6		
	and the second	AS BU	ILI	
<b>X</b>	<b>W</b> or	leyPar	sons	
	P.O.B BELLVII TEL:+27 2	s & energy ox 398 LE 7535 1912 3000 1912 3222		
	petown.offic	e@worleypa		
DATE		SCALE: (OF	RIGINAL A3	5)
	<u></u>	(-	4.750	
SEPTEMBER	2017		1:750	
DRG No.		-		REV.
-		-		rev. A



	and the second se	A CALL AND A CALL		A AT HE SAME AND A	
LEGEND			the second second		
DESCRIPTION	SYMBOL		A Contraction		RMONY PARK CONCEPTUAL PLANT LAYOU E DRAWING C00686-0Z-WW-DAL-0001-001)
RAW WATER ABSTRACTION PIPELINE	N	A TATA	T		SCHEMATIC CLEAR WATER INJECTION POINT INTO
BRINE DISCHARGE PIPELINE			Call and the second		PROPOSED BULK WATER NETWORK UPGRADE
NJECTION PIPELINE	N				
OFFSHORE ABSTRACTION PIPELINE					
FFSHORE BRINE DISCHARGE PIPELINE			MALL CONTRACTOR		
PROPOSED SITE					
	1 State				ADA STATE
			EMATIC PIPELINE ROUTE: OUTFALL	Comment of the	And the second second
				A DATE OF	
			C MARK TO THE	A CALL AND A	SCH INJE
			EARSHORE OUTFALL PHASE 1	AND AND	1 1 1 2 3
	ALL ALL	(SEE DRAWING C00686-0Z-M			Mr. The State
	and the second sec	A A A A A A A A A A A A A A A A A A A	N DO LAS	Standing & Standing	
	and a	Car A see			A A A A A A A A A A A A A A A A A A A
The second		ANY CANAL		A State Party and the state of	
<b>ES</b>					
AND NOT					1 / Are at
	EMATIC PIPELINE ROUTE OF PH				
(SEE	DRAWING C00686-0Z-MA-DAL-00	001-001)	The second second		
A STATE OF S		and the state			
		SCHEMATIC PIPELINE ROUTE FRO	OM ALTERNATIVE 2: IORE INTAKE ZONE	1 10	Sol 1 M
		INCORPORATING BO	TH PHASES 1 AND 2		
		(SEE DRAWING C00686-0	-MA-DAL-0001-001)		
				L.	A PLAG
	1. 10	N- We part of the	and the second s		
		JAN STATISTICS	a a		
			A. B.	Contraction of the second	
RELIMINARY					ATIC PIPELINE ROUTE FROM ALTERNATIV LE NEARSHORE INTAKE ZONE
OR APPROVAL				INCORP	ORATING BOTH PHASES 1 AND 2 RAWING C00686-0Z-MA-DAL-0001-001)
OR TENDER PURPOSES		and the second sec			
DR CONSTRUCTION	1 PA	P	The second second		and the second second second
	A HANNE HANNEL				PROJECT
S BUILT		/ ENGINEER	CLIENT		PROJECT
EV DATE REVISION DESCRIPTION				Y OF CAPE TOWN	
V DATE REVISION DESCRIPTIO		VJ WPRSA		Y OF CAPE TOWN XEKO SASEKAPA AD KAAPSTAD	WATER RESILIENCE
EV DATE REVISION DESCRIPTION		VJ WPRSA		Y OF CAPE TOWN XEKO SASEKAPA AD KAAPSTAD	WATER RESILIENCE PROJECT
V DATE REVISION DESCRIPTIO		VJ WPRSA		J	PROJECT
V DATE REVISION DESCRIPTIO				HARMON	PROJECT
EV DATE REVISION DESCRIPTION		VJ WPRSA One to zero harm Copyright WorleyParsons Se	Way DRAWING DESCRIPTION	HARMON CONCEPTUA	PROJECT
V DATE REVISION DESCRIPTIO		VJ WPRSA One to zero harm Copyright	Way DRAWING DESCRIPTION	HARMON CONCEPTUA ARRANGEME	PROJECT

