

PICTURES OF THE STUDY AREA- RWW368428801 -MER CONSULTING

Figure 1: Existing line which the new line will be connected from



Figure 2: Vegetation type in the study area



Figure 3: Existing electricity in the study area




Figure 4: Proposed pole position




Figure 5: Another pole position




Figure 6: Existing road in the project area




Figure 7: Existing building structure in the project area



Figure 8: Existing boundary fence